# Liverworts and Hornworts of Rwanda

**Eberhard Fischer** 



Volume 14 (2013)

# Abc Taxa the Series of Manuals Dedicated to Capacity Building in Taxonomy and Collection Management



# **Editors**

#### Yves Samyn - Zoology (non African)

Scientific Service of Heritage Royal Belgian Institute of Natural Sciences Rue Vautier 29, B-1000 Brussels, Belgium yves.samyn@naturalsciences.be

# Didier VandenSpiegel - Zoology (African)

Department of African Zoology Royal Museum for Central Africa Chaussée de Louvain 13, B-3080 Tervuren, Belgium dvdspiegel@africamuseum.be

#### Jérôme Degreef - Botany


Belgian Focal Point for the Global Strategy for Plant Conservation National Botanic Garden of Belgium Domaine de Bouchout, B-1860 Meise, Belgium jerome.degreef@br.fgov.be

# Instructions to authors

http://www.abctaxa.be

ISSN 1784-1283 (hard copy) / ISSN 1784-1291(on-line pdf) ISBN 9789082179804 (hard copy) / ISNB 9789082179811 (on-line pdf) NUR 910 / D/2013/0339/13

# **Liverworts and Hornworts of Rwanda**



**Eberhard Fischer** 

Institute for Integrated Natural Sciences, Department of Biology, University of Koblenz-Landau, Universitätsstr. 1, D-56070 Koblenz, Germany Email: efischer@uni-koblenz.de

**Front cover.** Asterella khasyana (Griff.) Pandé, K.P.Srivast. & Sultan Khan, Cyamudongo Forest.

Half-title page. Herbertus dicranus (Tayl. ex Gottsche et al.) Trevis., Mt. Sabinyo.

#### **Abstract**

The book contains the first part of a bryophyte flora of Rwanda covering 262 liverworts and hornworts. General information on flora and vegetation of Rwanda, the history of bryological exploration, and the phytogeography of liverworts and hornworts are provided. Keys for all genera and species recorded from Rwanda are presented. An introduction to the morphology of liverworts and hornworts is given, and collecting techniques are described. The main part of the book deals with the foliose and thallose liverworts and the hornworts. Each species is represented by habit photographs and microscopic details.

**Keywords –** liverworts, Marchantiophyta, hornworts, Anthocerotophyta, Rwanda, Albertine Rift, endemics

Dedicated to Tamás Pócs on the occasion of his 80th birthday

# **Table of contents**

1.	Purpose of this book	7
2.	Introduction	8
3.	History of bryological exploration	10
4.	Vegetation of Rwanda and bryophyte habitats	12
4.1.	Montane forests	12
4.2.	The Virunga Volcanoes and their altitudinal zonation	25
4.3.	Savanna Vegetation	25
4.4.	Gallery forests	31
4.5.	Agricultural landscape and plantations	31
5.	Diversity and phytogeography of bryophytes in Rwanda	35
6.	Systematics of Liverworts and Hornworts	38
7.	Collection of bryophytes	42
8.	Morphology and characters of Liverworts and Hornworts .	44
8. 9.	Morphology and characters of Liverworts and Hornworts .  Artificial key to groups	
		69
9.	Artificial key to groups	69
<b>9.</b> 9.1.	Artificial key to groups  Jungermanniopsida – Key to Families and Genera in Rwanda	69 .70
<b>9.</b> 9.1.	Artificial key to groups  Jungermanniopsida – Key to Families and Genera in Rwanda  Families of Leafy liverworts with ≥ 2 genera in Rwanda	69 .70 75
<b>9.</b> 9.1. 9.2.	Artificial key to groups  Jungermanniopsida – Key to Families and Genera in Rwanda.  Families of Leafy liverworts with ≥ 2 genera in Rwanda  Keys to Genera in Rwanda	69 .70 75
9.1. 9.2. 9.3.	Artificial key to groups  Jungermanniopsida – Key to Families and Genera in Rwanda.  Families of Leafy liverworts with ≥ 2 genera in Rwanda  Keys to Genera in Rwanda  Leafy liverwort genera – Keys to Species in Rwanda	69 .70 75
9.1. 9.2. 9.3. 9.4.	Artificial key to groups  Jungermanniopsida – Key to Families and Genera in Rwanda.  Families of Leafy liverworts with ≥ 2 genera in Rwanda  Keys to Genera in Rwanda  Leafy liverwort genera – Keys to Species in Rwanda  Thallose liverworts – Key to Families and Genera in Rwanda	69 .70 75 82

9.7.	Hornworts – Key to Genera and Species in Rwanda	119
10.	Descriptions of species from Rwanda	121
10.1.	Leafy liverworts	121
10.2.	Thallose liverworts	456
10.3.	Hornworts	525
11.	References	533
12.	Acknowledgements	544
13.	About the author	545
14.	Index to the scientific names	546

# 1. Purpose of this book

While most areas of the world are covered by a local flora of ferns and flowering plants, the situation is different for bryophytes. Many regions of the world do not yet have a bryophyte flora, including large parts of Africa. Most of the work on bryophytes in Africa has been done by non-Africans, usually Europeans (see chapter 3), many of whom travelled little or not at all in Africa but received collections made by explorers, or botanists specializing in vascular plants. The literature on these collections is copious but extremely scattered and usually not available to African students of bryophytes. The need for bryophyte floras covering tropical Africa is apparent and had already been stressed by O'Shea (2005). The lack of available literature, including floras and identification keys, means that local botanists are often unable to identify bryophyte specimens, and therefore bryophytes have usually been omitted from biodiversity studies. They have also been considered a 'difficult' group, which has been another obstacle to their study (O'Shea, 2005). However, bryophytes can be important in studies of biodiversity, as many species are sensitive bioindicators that respond quickly to environmental change. They are pioneer organisms growing, for example, on almost bare rock where they prepare the habitat for the colonization of flowering plants. They also contribute enormously to the water management and equilibrium of the forest because of their often large biomass. They intercept rain, swell up with the rainwater and accumulate water many times their weight (Pócs, 1980). Last, but not least, bryophytes are beautiful plants that enhance the aesthetic value of landscapes and habitats, notably when in dense masses in moss-draped forests or on rock-faces.

The publication of the present identification guide to liverworts and hornworts, as well as a guide to mosses (in prep.), is intended to greatly facilitate further bryological studies in Rwanda and adjacent countries. The guide is based on the author's observations and collections from Rwanda during 75 field trips since 1984. However, the identification of specimens would not have been possible without the numerous taxonomic papers available on African liverworts and cited in the Key section, especially the monumental series "African Hepatics" by E.W. Jones. These references have also been consulted for the compilation of species descriptions and identification keys (e.g. Jones, 1990). For writing the general chapters on morphology, anatomy and collecting, the publications of Schuster (1984), Gradstein & Pinheiro da Costa (2003) and Wigginton (2004) have been extensively used. Nomenclature and species concepts mainly follow Wigginton (2009) except for Aphanolejeunea, now included in Cololejeunea (Pócs & Bernecker, 2009), and Leucolejeunea, now included in Cheilolejeunea (Malombe, 2009). Where possible, fresh material from Rwanda has been illustrated, but for several taxa which were not available in the fresh state, herbarium material has been used.

#### 2. Introduction

The Bryophytes of Tropical Africa are among the better studied groups, compared with those of Tropical America or Asia. Especially for Liverworts and Hornworts, numerous valuable taxonomic revisions, a modern catalogue (Wigginton & Grolle, 1996: Wigginton, 2009) and a modern flora for Western Tropical Africa (Wigginton, 2004) are available. The Liverworts of Katanga in South-Eastern D.R. Congo were studied by Vanden Berghen (1972a, 1978b). For mosses of Tropical Africa, only the today mostly outdated treatments for the Central African Republic (Potier de la Varde, 1928) and Gabon (Potier de la Varde, 1936) are available. For Southern Africa, a moss flora has been published (Magill, 1981, 1987; Magill & van Rooy, 1998), albeit not yet completed. The liverworts of Southern Africa are treated by a flora (Arnell, 1963) and a modern revision of the thallose hepatics (Perold, 1999). For the liverworts, E.W. Jones's "African Hepatics" series (Jones, 1952-1990) is an important source for identification. Numerous papers on African liverworts have been published by Vanden Berghen, and Pócs. All these papers, albeit very valuable, do not represent a Flora which can be used by the interested student to identify African bryophytes. The publication of Jones's Liverwort and Hornwort Flora of West Africa, edited by Wigginton (2004) and covering the countries from Senegal to Cameroon was a real milestone. For the mosses, De Sloover published a series of revisions on an African scale (e.g. De Sloover, 1973), the illustrations for which were later published in a separate volume (De Sloover, 2003). However, no complete bryophyte flora of a tropical African country including both liverworts and mosses yet exists. The attempt of the British Bryological Society to compile the "Bryophytes of Uganda" as a book, based on collections gathered during several expeditions of the British Bryological Society to this country finally resulted in publication of 13 families as separate papers (Váňa & Watling, 2004a,b,c; Hedenäs, 2005; Hedenäs & Watling, 2005; Bruggeman-Nannenga, 2006a,b; Ellis, 2007; Wilbraham, 2008; Frahm, 2012). The remaining 76 families are still to be treated which, with an output of 13 families in 9 years, may not be realised for some time. An identification guide to the bryophytes of Kenya was published by Chuah- Petiot (2003), but is not comprehensive, and covers mainly the most conspicuous taxa.

The present study is an attempt to provide a complete bryophyte flora for Rwanda, a small country situated near the Equator in the heart of Africa (Fig. 1). Since 1984, the author has visited the country more than 70 times with a special attention given to bryophytes. In 1991, the BRYOTROP-Expedition provided numerous additions to the flora. The genocide in 1994 interrupted all scientific activity, yet in 1996, cooperation could be resumed, and teaching started again at the National University in Butare. Due to an increased interest in ecology, the lack of a flora to assist in the determination of bryophytes became apparent. The idea of producing an identification guide had already arisen in 1988, but work on a guide was postponed for several reasons. However, some taxonomic papers were published subsequently (e.g. Fischer, 1995; Buchbender & Fischer, 2004; Fischer, 2007). With the rapid development of digital photography, it became much easier to publish

coloured illustrations, and it was decided to provide both habit photographs and also photographs of microscopic details in order to facilitate identifications. In the present volume, the liverworts and hornworts of Rwanda are fully covered, and a similar volume for the mosses is currently underway. However, the guides can be useful far beyond the borders of Rwanda, including for montane areas in tropical East Africa as a whole.



# 3. History of bryological exploration

Until 1907, the flora and fauna of Rwanda was almost unknown. During the expedition of Graf von Götzen (1895) apparently no bryophytes were collected. Richard Kandt (see Bindseil, 2008) who lived in Rwanda as private naturalist from 1898-1902, 1905-1907 and later as the Imperial Resident for Rwanda until 1913 made some botanical collections, unfortunately only flowering plants.

In 1907 Adolf-Friedrich Herzog zu Mecklenburg began an expedition, with the intention of exploring Rwanda and the eastern Belgian Congo. He was accompanied by the geologist Egon Kirschstein, botanist Johannes Mildbraed, zoologist Hermann Schubotz, anthropologist Jan Czekanowski, Lieutenant and cartographer Max Weiss, physician and bacteriologist W. von Raven, as well as Lieutenant Walter von Wiese und Kaiserwaldau, Friedrich Weidemann, Sergeant Czeczatka and 25 Askari (Mecklenburg, 1909). They travelled by train to Lake Victoria, and marched to northeast Rwanda, where they collected at the Lake Mohasi (see Bamps, 1975). After having visited the court of King Yuhi V. Musinga, Mildbraed and Schubotz left the expedition for about two weeks in order to collect plants and animals in the Nyungwe forest (= Rugege Wald). Until March 1908, Mildbraed visited Lake Kivu and the Virunga Volcanoes, and afterwards the eastern Congo (Ituri, Aruwimi) and the Ruwenzori mountains. In May 1908 the expedition travelled down the river Congo by steam boat until they reached the western coast of Africa. They arrived in Hamburg on the 30th June 1908. The scientific results were published by 1925. The botanical volume, edited by Mildbraed in 1914 covered 718 pages. The hepatics were studied by Stephani (1914), who recognized 57 species collected during the expedition, among them 45 new species of liverworts and one new hornwort. He recorded 19 species for Rwanda, 17 of them described as new (Tab. 1). In addition, 28 species were recorded from Butagu valley on the Congolese side of the Ruwenzori, 23 of them described as new taxa. Many of these species from Ruwenzori were later also found in Rwanda. The genus Sphagnum was studied by Warnstorf (1914), covering 5 species of which 3 were described as new. The mosses finally were identified by Brotherus (1914), who described 57 new species from the 137 species recognized.

Their treatments would remain a classic work and the only bryological account for Rwanda and D.R. Congo (former Zaïre) for more than 30 years. It also was the basis for Demaret's checklists for Central Africa (see below). Stephani (1914) stated that "wie aus dem Vorstehenden ersichtlich ist, haben wir hier eine Sammlung von Lebermoosen vor uns, welche zu den interessantesten gehört, die jemals nach Europa gelangt sind; wenn diese Pflanzen sich auch an bekannte Gattungen anschließen, so zeigen doch die meisten der gesammelten Arten so überraschende Abweichungen, daß eine weitere Erforschung der ostafrikanischen Gebirge ein naheliegender Wunsch ist." (Stephani, 1914: 134) ("As it can be seen from the previous treatment, we have here a collection of liverworts which is among the most interesting ones that ever reached Europe; even if these plants can be

assigned to known genera, most of them show such surprising differences that a further exploration of the East African mountains is highly desirable").

Stephani (1914)	Actual name	Locality
Anastrophyllum calcaratum Steph.	Anastrophyllum auritum (Lehm.) Steph.	Karisimbi, Rand des Hans-Meyer- Kraters, 3400 m
Anthoceros myriandroecius Steph.		Rugege-Wald: Waldmoor, 1800 m
Fossombronia pulvinata Steph.		Rugege-Wald: Waldmoor, 1800 m
Isotachis renistipula Steph.	Isotachis aubertii (Schwaegr.) Mitt.	Rugege-Wald: Waldmoor, 1800 m
Isotachis conistipula Steph.	Isotachis aubertii (Schwaegr.) Mitt.	Karisimbi, 3400 m
Isotachis aspera Steph.	Isotachis aubertii (Schwaegr.) Mitt.	Rugege-Wald: Waldmoor, 1800 m
Lepidozia pulvinata Steph.	Lepidozia stuhlmannii ssp. pulvinata (Steph.) Pócs	Karisimbi, Rand des Hans-Meyer- Kraters, 3400 m
Lepidozia carnosa Steph.	Lepidozia stuhlmannii var. carnosa (Steph.) Pócs & Lye	Karisimbi, Rand des Hans-Meyer- Kraters, 3400 m
Metzgeria limbato-setosa Steph.	Metzgeria madagassa Steph.	Rugege-Wald, 1900 m
Plagiochila expallescens Steph.	Plagiochila kiaerii Gottsche	Bugoier Bambus-Mischwald, 2000 m
Plagiochila breviramea Steph.	Plagiochila squamulosa Mitt.	Bugoier Wald, an Hagenia, ~2300 m
Plagiochila lurida Steph.	Plagiochila squamulosa Mitt.	Bugoier Bambus-Mischwald, trockene Waldwiese bei Kahama
Radula stipatiflora Steph.	Radula voluta Taylor ex Gottsche, Lindenb. & Nees	Rugege-Wald, 1800 m
Jungermannia mildbraedii Steph.	Solenostoma mildbraedii (Steph.) R.M.Schust.	Rugege-Wald, 1900 m
Symphyogyna rigida Steph.	Symphyogyna podophylla (Thunb.) Mont. & Nees	Rugege-Wald, feuchter Hohlweg, ~1900 m
Arachniopsis coactilis Spruce	Telaranea coactilis (Spruce) J.J.Engel & G.L.S.Merr.	Rugege-Wald: Waldmoor, 1900 m
Lepidozia redacta Steph.	Telaranea redacta (Steph.) J.J.Engel & G.L.S.Merr.	Rugege-Wald: Waldmoor, 1900 m
Lepidozia trifida Steph.	Telaranea trifida (Steph.) R.M.Schust.	Rugege-Wald: Waldmoor, 1800 m
Chandonanthus quadrifidus Steph.	Tetralophozia cavallii (Gola) Vana	Karisimbi, Rand des Hans-Meyer- Kraters, 3400 m

**Table 1:** Liverworts and Hornworts collected by J. Mildbraed in Rwanda 1907 (Stephani, 1914).

From 1926 to 1927, D.H. Linder of the Harvard Institute of Tropical Biology collected on the Virunga Volcanoes, the bryophytes being published by Theriot (1930). The French botanist Humbert was the first to collect on Mt. Kahuzi and Mt. Biéga in 1929, and also visited the Virunga volcanoes. His name is commemorated in the genus *Bryohumbertia* (Dicranaceae). From 1933 to 1935 the Belgian zoologist De Witte collected in the Albert National Parc (today Parc National Virunga in D.R. Congo and Parc National des Volcans in Rwanda), and so did the botanist Lebrun from 1937 to 1938. Based on these gatherings, a flora of the mosses of

Albert National Park was published by Demaret & Leroy (1944). Two years before, the first checklist of Central African mosses was published by Demaret (1940, supplément 1946), followed by a list of hepatics (Demaret, 1942). This first account of the bryophytes from Congo, Rwanda and Burundi presented a compilation of all data hitherto available. After the Second World War, botanical exploration was intensified. Demaret worked in the Ruwenzori from 1953 to 1957 and J.-J. Symoens collected in Rwanda and Congo from 1955 to 1958. He visited Nyungwe Forest as well as Tshibati and Lwiro, today part of the Kahuzi National Park. His hepaticological results were published by Vanden Berghen (1960, 1961, 1965).

After the independance of Rwanda and D.R. Congo (then Zaïre), only a few bryologists continued to work in this phytogeographically interesting region. In 1971 and 1974, J.-L. De Sloover collected in the Nyungwe Forest and on Mt. Karisimbi in Rwanda. He also made extensive collections on Mt. Kahuzi, Mt. Biéga and around the station Irangi. The hepatics were published by Vanden Berghen (1977) and the mosses by De Sloover (1973, 1975a-d, 1976a,b, 1977a,b, 1979, 1982, 1983, 1986,1987) in the course of some revisions for the whole African continent. Some other botanists, who mainly collected phanerogams, made bryophyte gatherings as well (e.g. Bouxin, Lisowski, Malaisse, Petit). During botanical explorations for the "Flore du Rwanda, Spermatophytes", Troupin also collected some bryophytes.

In 1991, the BRYOTROP-Expedition (e.g. Fischer, 1993a,b), organized by the author, investigated the bryophytes along an altitudinal gradient from 850 to 4500 m in the Kahuzi-Biéga National Park, the Nyungwe National Park and Mt. Karisimbi. From 1984 to 2012 the author studied the bryophytes of Rwanda and eastern D.R. Congo and was the first to collect in remote sites (Cyamudongo Forest, Busaga Forest, Kagitumba, Ibanda Makera etc.) and bryologically undercollected regions.

#### 4. Vegetation of Rwanda and bryophyte habitats

#### 4.1. Montane Forests

The Nyungwe forest, situated at the eastern crest of the Central African Graben supports a remarkable vegetation. Only an overview is presented here, but more detailed descriptions are provided by Fischer & Hinkel (1992) and Fischer & Killmann (2008). Nyungwe forms part of the montane forests on the Congo-Nilewatershed, and supports a vegetation mosaic quite different from that of the lowland rainforests in adjacent D.R. Congo. Today, most of these forests in Rwanda have disappeared, and only Gishwati Forest (nearly completely destroyed), Busaga Forest, and Mukura Forest are still extant, as well as Nyungwe and Cyamudongo which are now protected as National Parks.

There exist strong and easily observable floristic discontinuities between different parts of Nyungwe Forest. On the one hand there is a distinction between the western and the eastern part of the forest, primarily for climatic reasons (rainfall)

and secondarily for geological or soil reasons. The boundary between these two regions is roughly a meridian going through the eastern slopes of Mt. Bigugu (a little east of Pindura junction). There is also a distinct altitudinal stratification, first described by Fischer & Hinkel (1990). From a botanical point of view, a lower zone can be observed between 1500 and 2100 m above sea level ("lower level of montane forest"), a medium zone between 2100 and 2600 m ("medium level of montane forest") and an upper zone between 2600 and about 2900 m ("upper level of montane forest"). However, it should be noted that the exact level of these transitions can be 100 m (sometimes 200 m) above or below these ranges, depending on local topographic conditions. In the literature, the altitude range of Nyungwe National Park is often given as 1600 to 2950 m, but a sector of the forest in the extreme south west may extend as low as 1400 m, which could have some implications in terms of diversity. Unfortunately there has been no assessment of that rather inaccessible part of the forest up to now.



Fig. 2. Montane forest. A. Nyungwe National Park, Karamba. B-C. Gisakura, 1900 m.



Fig. 3. Epiphyllous bryophytes. Nyungwe National Park, Kamiranzovu.

#### Montane forest at lower altitude

In the lower montane forest belt, we find mountain forest communities with dominating Parinari excelsa and Carapa grandiflora as well as Newtonia buchanani-forest with 2-3 distinguishable tree layers, and an upper tree layer of 35-40 m. The endemic tree Pentadesma reyndersii (Clusiaceae) occurs here. The lower montane forest is mostly restricted to the western part of Nyungwe and is well developed at Gisakura, Karamba and between Pindura and Bweyeye (Fig. 2). Epiphyllous bryophytes are abundant (Fig. 3). Around the Kamiranzovu, a typical swamp forest with Syzygium guineense ssp. parvifolium, Carapa grandiflora, Anthocleista grandiflora and Podocarpus falcatus is developed (Fig. 4). Secondary forests in the lower montane forest belt are characterized by *Musanga leo-errerae*, Myrianthus holstii, Newtonia buchanani and Polyscias fulva. Of special importance is the isolated Cyamudongo Forest, comprising only about 300 ha, which formerly almost certainly formed part of Nyungwe. It extends over five hills surrounding the valley of River Nyamabuye between c.1500 and 2140 m. Numerous species, e.g. Cyathodium africanum, Notothylas flabellata, Cololejeunea cuneifolia are currently known in Rwanda only from that forest. According to the local population, Cyamudongo has been isolated for at least 100 years.

#### Montane forest at medium altitudes


The middle montane forest belt is well developed near Uwinka. Here, forest communities with *Ocotea michelsoni, Syzygium guineense, Beilschmiedia rwandensis, Macaranga kilimandscharica* and *Melchiorea schliebenii* occur. In the eastern part of Nyungwe, forests with *Macaranga kilimandscharica* and *Neoboutonia macrocalyx* are dominant. Large areas of the south-eastern parts of the National Park near Nshili are occupied by bamboo-forests. Some of them are of anthropogenic origin, but are mainly outside the climatic bamboo zone. The bamboo *Sinarundinaria alpina*, which may reach a height of 25 m, forms either pure stands or grows intermixed with *Hagenia abyssinica* and *Polyscias fulva*. A herb layer is generally well developed (mainly herbs like *Panicum calvum* and various ferns).

#### **Upper montane forest**

The summit regions of the Bigugu massif, part of the upper montane forest belt up to 2800 m, are covered by a characteristic cloud forest of  $\pm$  hard-leaved trees, which benefits from the high precipitation mainly as fog. Dominant trees are *Psychotria mahoni*, *Podocarpus latifolius* and *Syzygium guineense* ssp. *parvifolium*. An abundant shrub is *Mimulopsis solmsii*. The forest is characterized by the large number of epiphytes, especially bryophytes and lichens. The herb layer consists mainly of ferns.



**Fig. 4. A-B.** Montane forest. Nyungwe National Park, Kamiranzovu swamp, 2000 m. **C.** Quartzitic rocks near Karamba, type locality of *Drepanolejeunea vandenberghenii*, 2000 m.



**Fig. 5. A.** Quartzitic rocks between Uwinka and Kamiranzovu, cushions of *Scopelophila ligulata*. **B.** Quartzitic rocks at summit of Mt. Bigugu with *Campylopus* sp.



**Fig. 6. A.** Ericaceous shrub near summit of Mt. Bigugu, 2950 m. **B-C.** Ericaceous shrub at Rwasenkoko, 2400 m.

#### Ericaceous shrub

The upper montane forest belt otherwise consists mainly of ericaceous woodland. Below the summit of Bigugu, and in the western part of Rwasenkoko, a forest with Erica beguaertii and Erica johnstoni with a tree layer of 4-6 m height is developed (Fig. 6). It is characterized by large moss balls and a densely mosscovered soil (mainly Breutelia spp. and Sphagnum spp.). Between the bryophytes, Deschampsia flexuosa and Lycopodium clavatum are part of the herb layer. Among the epiphytes, large moss balls with Plagiochila colorans, P. ericicola and Dicranum iohnstoni dominate. On small twigs of Erica spp. numerous Lejeuneaceae occur, e.g. Colura saroltae or Colura berghenii. The upper part of the canopy is mainly covered by Usnea species. The summit region of Mt. Bigugu is covered by a community dominated by Erica beguaertii. Other shrubs are Vaccinium stanleyi, Struthiola thomsonii and Hedythyrsus thamnoideus. The herb layer contains only a few vascular plants, e.g. Hypoxis kilimandscharica, or Disa robusta on open rocks (Fig. 5), and a dense bryophyte layer with dominant Breutelia stuhlmannii, B. subgnaphalea, B. diffracta, Sphagnum strictum ssp. pappeanum and Leptodontium luteum.

The open cliffs and the wet flush vegetation near Karamba, dominated by ericaceous shrubs are also remarkable and should be mentioned for their richness in bryophytes (e.g. *Sphagnum davidii*, *Breutelia stuhlmannii*, *Plicanthus hirtellus*, *Drepanolejeunea vandenberghenii* and *Anastrophyllum piligerum*). Due to the microclimate and the open quartzitic rocks, this type of vegetation occurs as low as 1900 m (Fig. 4, 5).

# Swamps and moorland

The Rwasenkoko swamp, situated at 2400 m, is an example of a night-cold air lake. Here we find an inverse profile with *Syzygium-Podocarpus-Ocotea* forest on the summit of the hills, while the slopes bear *Andropogon shirensis*-grassland with scattered shrubs of *Hagenia abyssinica* and *Erica rugegensis*. In the valley, moorland and swamps can be observed. In the Rwasenkoko swamp, a nearly pure stand of *Erica rugegensis* with *Cyperus denudatus*, *Xyris valida*, *Osmunda regalis* and several *Sphagnum* species occurs. The small twigs of *Erica* spp. are covered by rare taxa, e.g. *Colura saroltae*, *Colura berghenii*, and *Lejeunea helenae*. Typical species in the more open parts of the swamp are *Alchemilla johnstonii*, *Lobelia mildbraedii*, *Cyperus denudatus* and *Cyperus latifolius*. Shrubs like *Hypericum revolutum* have only a scattered occurrence. Comparable swamp vegetation on more eutrophic soil is found at Rugenge near Pindura. Here, *Haplomitrium blumei* is found associated with *Anthoceros myriandroecius* and *Aneura pinguis*.




Fig. 7. Hagenia-Hypericum forest at Karisoke showing large bryophyte cushions, 3100 m.



**Fig. 8. A-B.** *Hagenia-Hypericum* forest at Karisoke, 3100 m. **C.** Large bryophyte cushions, e.g. *Plicanthus giganteus*.



Fig. 9. A-C. Ericaceous shrub on Mt. Sabinyo, 3300 m.



Fig. 10. Ericaceous shrub A-B. Mt. Muhabura, 3400 m; C-D. Mt. Sabinyo, 3300 m.


# 4.2. The Virunga Volcanoes and their altitudinal zonation

The Virunga Volcanoes are situated on the borders of D.R. Congo, Uganda and Rwanda. Mt. Karisimbi, at 4507 m, is the highest peak in Rwanda. From 2700 to 3000 m, a secondary Dombeya-forest with scattered Hagenia is developed, followed by a Hagenia-Hypericum belt from 3000 to 3300 m, where large epiphytic moss cushions of Antitricha kilimandscharica, Plicanthus giganteus and Plagiochila colorans are found (Fig. 7, 8). On the saddle of Karisimbi at 3400 m, a moorland with the giant groundsel Dendrosenecio erici-rosenii and Erica johnstonii occurs. Around Lake Muderi and in the crater of Mt. Gahinga, a Sphagnum peat bog with Carex runssorensis is developed (Fig. 12, 13). Above 3400 m, a Dendrosenecio erici-rosenii-Hypericum revolutum subparamo can be observed. The paramo can be divided into two types: the *Dendrosenecio erici-rosenii-Lobelia stuhlmannii*-paramo from 3600 to 3900 m, and the Dendrosenecio erici-rosenii-Lobelia wollastoniparamo from 3900 to 4200 m (Fig. 11). Above 4200 m, no giant groundsels are found, and nearly pure meadows of Alchemilla johnstonii are developed (Fig. 14). The summit at 4500 m is covered by an alpine desert, where bryophytes and lichens dominate (Fig. 14, 15). Important species are Andreaea mildbraedii, Campylopus nivalis or Apomarsupella africana. On Mt. Bisoke, reaching 3711 m, the Hagenia-Hypericum zone is followed by a Hypericum-Lobelia gibberoazone from 3200 to 3350 m. Above, a *Hypericum-Lobelia stuhlmannii*-subparamo is found which reaches about 3500 m altitude. The afroalpine vegetation on Mt. Bisoke is mainly composed of Dendrosenecio erici-rosenii, Lobelia stuhlmannii, Deschampsia flexuosa and Huperzia saururus. On Mt. Sabinyo (3634 m), Mt. Gahinga (3474 m) and Mt. Muhabura (4127 m) a distinct ericaceous scrub is developed with Erica johnstonii and Erica arborea reaching up to 10-15 m (Fig. 9, 10). Large cushions of Plagiochila colorans, Herbertus dicranus and Tetralophozia cavallii occur as epiphytes.

#### 4.3. Savanna Vegetation

The eastern part of Rwanda is covered by a mosaic of dry forest and savanna. Rock outcrops are either ferricretes with *Craterostigma plantagineum*, *C. lanceolatum*, *Loudetia kagerensis* and *Microchloa kunthii* (Fig. 16), or quartzitic and granitic inselbergs (Fig. 17, 18). In small rock pools, a temporary vegetation with *Marsilea minuta*, *Rotala tenella*, *Schoenoplectus microglumis*, *Aponogeton stuhlmannii* and *A. vallisnerioides* is found, and numerous species of *Riccia* occur (Fischer, 1995). Large quartzitic outcrops can be observed in south-eastern Rwanda, where open rock surfaces and fissures are colonized by a diverse bryophyte and lichen flora (Fig. 18). Some specialists like the endemic *Streptocarpus bindseilii* and *Stemodiopsis ruandensis* and the shrubs *Parinari curatellifolia* and *Protea madiensis* are found. In rock fissures, *Targionia hypophylla* and *Exormotheca pustulosa* occur. The main part of the Akagera National Park is covered by tree savanna with *Acacia sieberiana* var. *kagerensis*, *A. senegal*, *Lannea humilis*, *L. stuhlmannii*, *Entada* 

abyssinica, Rhamnus staddo, Ozoroa reticulata, Albizia petersiana and Rhus natalensis. Dominant grasses are Hyparrhenia spp., Sporobolus infirmus and Themeda triandra. Small hillsides are covered by dense dry forests which are rich in epiphytes (e.g. Usnea spp., Ramalina hoehneliana, and orchids like Aerangis verdickii and Microcoelia globulosa). Epiphytic bryophytes include Acrolejeunea emergens, Frullania ericoides, Brachymenium spp. and Fabronia spp. Dominant trees are Haplocoelum gallaense, Strychnos usambarensis, Canthium lactescens and Nuxia congesta.



**Fig. 11. A.** *Dendrosenecio* paramo on Mt. Gahinga showing cushions of *Antitricha kilimandscharica*, 3400 m. **B.** *Dendrosenecio-Lobelia wollastonii* paramo on Mt. Karisimbi, 3900 m, with Mt. Mikeno in the background.



Fig. 12. A-B. Swamp in crater of Mt. Gahinga, 3400 m.



**Fig. 13. A.** *Carex runssorensis*-swamp on crater rim of Mt. Bisoke, 3650 m. **B.** Swamp in crater of Mt. Gahinga showing *Sphagnum* spp. and *Breutelia* spp., 3400 m.



**Fig. 14. A.** *Alchemilla johnstonii-*tussock, Mt. Karisimbi, 4400 m. **B.** Alpine desert near summit of Mt. Karisimbi, 4450 m.



**Fig. 15. A-B.** Rocks near summit of Mt. Karisimbi showing cushions of bryophytes (*Andreaea mildbraedii*, *Campylopus nivalis*) and lichens (*Umbilicaria* spp.), 4500 m.

# 4.4. Gallery forests

Gallery forests are developed along Akagera river and its lakes in areas subject to regular inundation. This forest type has a biogeographical resemblance to lowland rainforests of Uganda and Congo. Large stands still exist in Akagera National Park and at Ibanda-Makera north of Rusumo, but the important forests of Kagitumba are now destroyed. Important trees of the gallery forests are *Phoenix reclinata*, *Markhamia lutea*, *Pancovia golungensis*, *Ekebergia capensis*, *Ficus vallischoudae*, *Ficus lutea*, *Allophylus macrobotrys*, *A. africanus*, *Grewia platyclada* and *Mimusops bagshawei*. Epiphytes found here include *Porella subdentata* and *Plagiochila squamulosa*.

# 4.5. Agricultural landscape and plantations


More than 80% of the land area of Rwanda is under agricultural use or bears other anthropogenic vegetation generally poor in bryophytes. However, *Cupressus* or *Pinus* plantations often harbour interesting bryophyte populations (Petit & Symoens, 1974). *Frullania socotrana, Frullania caffraria, Frullania spongiosa*, and *Acanthocoleus madagascariensis* have been recorded only in these plantations or in agroforestry systems around Huye (Butare) (Fig. 18) and are highly endangered due to widespread logging. Roadsides are generally an interesting habitat for bryophytes as the grass is regularly cut and open soil is available for pioneer species. Another habitat that is often neglected is that of roadside trees and tree-lined roads.



Fig. 16. A-B. Lateritic outcrops in Akagera National Park, 1500 m.



Fig. 17. A-B. Quartzitic outcrops at Lutete, Bugesera, 1400 m.



**Fig. 18. A.** Quartzitic rocks at Nyarubuye, 1800 m. **B.** Trees with epiphytes in IRST-Park, Huye, 1700 m.

# 5. Diversity and phytogeography of bryophytes in Rwanda

Rwanda is situated in the Albertine Rift and harbours a very diverse flora and vegetation due to a considerable geodiversity and a climatic gradient from west to east. The number of vascular plants is estimated at around 3000 species, which originate from different biogeographical regions. The Albertine Rift includes the mountains along the Lakes Tanganyika, Kivu, Edward and Albert, situated in eastern D.R. Congo (Itombwe Mountains, Kahuzi-Biega National Park, Ruwenzori), Rwanda (Nyungwe National Park, Volcano National Park), Burundi (Kibira National Park, Bururi) and western Uganda (Bwindi Impenetrable Forest, Budongo Forest). The diversity of bryophytes is much less well known than that of the vascular plants and it is therefore often difficult to assess the distribution of species. However, several characteristic distribution patterns among the liverworts and hornworts of Rwanda can be distinguished.

**Guineo-Congolian:** Species with predominantly western and central African distribution mainly found in lowland to mid-altitude rainforests: Caudalejeunea yangambiensis, Ceratolejeunea diversicornua, Cololejeunea duvigneaudii, Cololejeunea obtusifolia, Cololejeunea pusilla, Colura digitalis, Cyathodium africanum, Lepidozia succida, Radula flaccida, Prionolejeunea grata, Odontolejeunea lunulata.

Afromontane: Species occurring in the montane areas of tropical and South Africa, either restricted to East Africa or with disjunct distribution in the highlands of Cameroon and Eastern Africa: Lethocolea congesta, Calypogeia afrocaerulea, Cephaloziella vaginans, Cylindrocolea gittinsii, Leptoscyphus hedbergii, Plagiochila colorans, Plagiochila ericicola, Herbertus dicranus, Andrewsianthus bilobus, Lophozia jamesonii, Plicanthus giganteus, Tetralophozia cavallii, Solenostoma mildbraedii, Syzygiella geminiflora, Cololejeunea grossepapillosa, Cololejeunea clavatopapillata, Caudalejeunea lewallei, Cheilolejeunea pocsii, Cololejeunea distalopapillata, Cololejeunea harrisii, Cololejeunea malanjae, Cololejeunea runssorensis, Cololejeunea zenkeri, Colura berghenii, Colura saroltae, Diplasiolejeunea aulae, Diplasiolejeunea deslooveri, Diplasiolejeunea kraussiana. Diplasiolejeunea runssorensis, Diplasiolejeunea Phaeoceros fulvisporus, Anthoceros sambesianus, Anthoceros myriandroecius, Asterella abyssinica, Symphyogyna volkensii, Symphyogyna podophylla, Riccardia compacta, Telaranea trifida, Lepidozia pearsonii, Lepidozia stuhlmannii, Kurzia irregularis, Bazzana roccatii, Bazzana nitida, Bazzana decrescens, Mastigophora diclados, Microlejeunea kamerunensis.

**Afroalpine:** Species occurring in the high mountains of Africa usually above 3000 m: *Apomarsupella africana*, *Marsupella subintegra*, *Anastrophyllum auritum*, *Diplophyllum africanum*, *Jensenia spinosa*, *Microlejeunea nyandaruensis*.

**Sudano-Zambezian:** Species occurring mainly in savanna and dry forests from West Africa to East and South-East Africa, usually absent or rare in rainforests:

Riccia moenkemeyeri, Riccia lanceolata, Riccia congoana, Riccia atropurpurea, Lejeunea rhodesiae.

**Sudano-Zambezian-Arabian:** Species of Sudano-Zambezian distribution in continental Africa extending into the Arabian peninsula: *Riccia okahandjana.* 

**East Africa-Himalaya:** Species occurring in the mountains of East Africa and in the Himalaya: *Asterella khasyana*.

**East Africa-Madagascar:** Species occurring in the mountains of East Africa and in Madagascar: Cololejeunea capuronii, Solenostoma borgenii, Cheilolejeunea krakakammae, Diplasiolejeunea cornuta, Frullania imerinensis.

**Palaeotropical:** Species occurring in tropical Africa and Asia: *Mnioloma fuscum*, *Anastrophyllum piligerum*, *Plicanthus hirtellus*, *Acrolejeunea emergens*, *Cololejeunea hildebrandii*, *Cololejeunea tenella*, *Colura tenuicornis*.

**Pantropical:** Species occurring in the tropics of America, Africa and Asia: *Frullania ericoides*, *Frullania arecae*, *Chiloscyphus muricatus*, *Cololejeunea cardiocarpa*, *Cololejeunea platyneura*, *Cheilolejeunea xanthocarpa*.

**Cosmopolitan:** Species distributed in extratropical and tropical regions all over the world: *Chiloscyphus coadunatus*, *Phaeoceros carolinianus*, *Anthoceros punctatus*, *Ricciocarpus natans*, *Lunularia cruciata*, *Marchantia polymorpha* ssp. *ruderalis*, *Pallavicinia lyellii*.

**Mediterranean-Sudano-Zambezian:** Species of Sudano-Zambezian distribution in continental Africa extending into the Mediterranean: *Targionia hypophylla*, *Exormotheca pustulosa* 

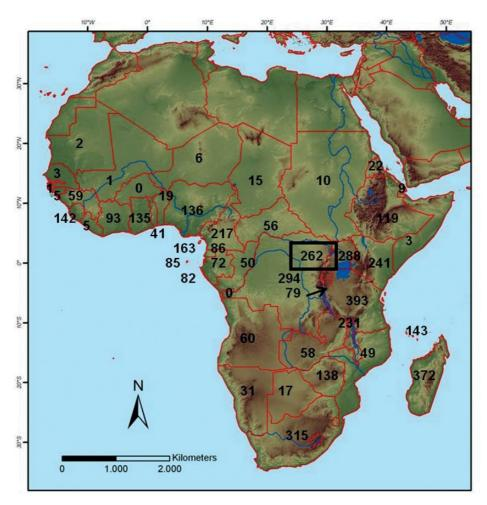
**South America Africa-Afromontane:** Species of afromontane distribution in continental Africa extending into South America: *Isotachis aubertii, Chiloscyphus martianus, Syzygiella concreta, Tylimanthus Iaxus, Diplasiolejeunea cavifolia, Symphyogyna brasiliensis, Riccardia amazonica* (Gradstein *et al.*, 1983).

**Pantropical-Afromontane:** Species of afromontane distribution in continental Africa also present in mountains of South America and Asia: *Haplomitrium blumei*.

Atlantic European-Afromontane: Species of afromontane distribution in continental Africa extending into Western Europe: Adelanthus decipiens, Adelanthus lindenbergianus, Colura calyptrifolia, Cololejeunea minutissima, Cololejeunea microscopica, Gongylanthus ericetorum, Calypogeia arguta, Calypogeia fissa, Cephalozia bicuspidata, Leptoscyphus infuscatus, Blepharostoma trichophyllum, Solenostoma sphaerocarpum, Tritomaria exsecta, Lepidozia cupressina.

**Endemic:** Species restricted to Rwanda: *Amphicephalozia africana*, *Riccia vulcanicola*, *Cololejeunea augieri*, *Cololejeunea frahmii*, *Cheilolejeunea omphalogastria*, *Cololejeunea cardiocarpoides*, *Cololejeunea magna*, *Diplasiolejeunea cyanguguensis*.

Afromontane-Albertine Rift Endemics: Species restricted to mountains of eastern Congo, western Uganda, Rwanda, Burundi, and western Tanzania: Drepanolejeunea vandenberghenii, Omphalanthus roccatii, Schiffneriolejeunea altimontana, Harpalejeunea fischeri, Cephalozia africana, Chiloscyphus muhavurensis, Cololejeunea fischeri, Cololejeunea heterolobula, Cololejeunea parva, Cololejeunea pseudo-obliqua, Cololejeunea sphaerocarpa, Cololejeunea tenuiparietata, Fossombronia rwandaensis.



**Fig. 19.** Species numbers of liverworts and hornworts from Subsaharan Africa. Rwanda is indicated by bold rectangle. Numbers mainly after Wigginton (2009).

Rwanda is one of the bryologically better known African countries (see also Chapter 3), and 262 liverwort and hornwort species have so far been recorded. For an area not exceeding 27,000 km<sup>2</sup>, this high number is remarkable and reflects the wide habitat diversity ranging from mid-altitude and montane rainforest to alpine habitats, and various savanna and dry forest types with lateritic outcrops.

In comparison, from the countries of the moist tropics in western Africa from Senegal to Cameroon covering more than 2.8 million km2, only 292 species are known (Wigginton, 2004). With 262 liverwort and hornwort species (Fig. 19), Rwanda is among the 5 most species-rich countries in continental Africa, in current knowledge only exceeded by Uganda with 288, D.R. Congo with 294, South Africa with 315 and Tanzania with 393 species (Wigginton, 2009). These numbers, however, reflect the different degree of exploration. In Uganda, numerous new records have been provided by expeditions of the British Bryological Society (e.g. Wigginton et al., 1999; Pócs & Lye, 1999). D.R Congo is underexplored, and the species-rich eastern parts of the Albertine Rift are still difficult to access due to political instability. The high number for Tanzania reflects the fact that T. Pócs lived there for many years and contributed numerous records (e.g. Pócs, 1985, 1990). The adjacent country of Burundi, also part of the Albertine Rift centre of endemism, is a good example of a much underexplored area, with only 79 species of liverworts and hornworts recorded (Wigginton, 2009). However, the habitat diversity is almost the same as in Rwanda, only lacking alpine habitats and providing Miombo-dry forests instead, and an estimated number of 230-250 hepatic species is likely to occur.

### 6. Systematics of Liverworts and Hornworts

The bryophytes consist of three major divisions, i.e. Marchantiophyta (liverworts), Anthocerotophyta (hornworts) and Bryophyta (mosses) (Frey et al., 2009). Here we give an overview of the systematics of liverworts and hornworts, as the arrangement in the main part is mainly pragmatic, distinguishing thallose liverworts, foliose liverworts and hornworts. The systematic list provides information on families and genera recorded from Rwanda.

**Division Marchantiophyta** Stotler & Crand.-Stotl.

Class Haplomitriopsida Stotler & Crand.-Stotl.
Order Haplomitriales H.Buch ex Schljakov
Haplomitriaceae Dědecěk
Haplomitrium Nees

Class Marchantiopsida Cronquist, Takht. & W.Zimm.
Subclass Marchantiidae Engl.
Order Lunulariales D.G.Long
Lunulariaceae Klinggr.
Lunularia Adans.

Order Marchantiales Limpr. in Cohn

Suborder Marchantiinae H.Buch ex Schljakov

**Aytoniaceae Cavers** 

Asterella P.Beauv.; Mannia Opiz; Plagiochasma

Lehm. & Lindenb.

Dumortieraceae D.G.Long

Dumortiera Nees

Exormothecaceae Müll.Frib. ex Grolle

Exormotheca Mitt.

Marchantiaceae Lindl.

Marchantia L.

Suborder Corsiniinae R.M.Schuster ex Schljakov

Cyathodiaceae Stotler & Crand.-Stotl.

Cyathodium Kunze

Suborder Targioniinae R.M.Schust. ex Schljakov

Targioniaceae Dumort.

Targionia L.

Order Ricciales Schliakov

Ricciaceae Rchb.

Riccia L.; Ricciocarpus Corda

Class Fossombroniopsida W.Frey & Hilger

Order Fossombroniales Schljakov

Fossombroniaceae Hazsl.

Fossombronia Raddi

Class Pallaviciniopsida W.Frey & Stech

Order Pallaviciniales W.Frey & Stech

Pallaviciniaceae Mig.

Jensenia Lindb.; Pallavicinia Gray; Symphyogyna

Nees & Mont.

Class Jungermanniopsida Stotler & Crand.-Stotl.

Subclass Jungermanniidae Engl.

Superorder Jungermannianae Schljakov

Order Perssoniellales Schljakov

Schistochilaceae H.Buch

Schistochila Dumort. (incl. Gottschea Nees ex Mont.)

Order Jungermanniales H.Klinggr.

Suborder Balantiopsineae R.M.Schust.

Balantiopsaceae H.Buch

Isotachis Mitt.

Suborder Jungermanniinae R.M.Schust.

Acrobolbaceae E.A.Hodgs.

Lethocolea Mitt.; Tylimanthus Mitt.

Calypogeiaceae Arnell

Calypogeia Raddi; Mnioloma Herzog

Gymnomitriaceae H.Klinggr.

Apomarsupella R.M.Schust.; Gymnomitrium Corda;

Marsupella Dumort.

Jungermanniaceae Rchb.

Solenostoma Mitt.; Notoscyphus Mitt.

Order Jamesoniellales W.Frey & Stech

Adelanthaceae Grolle

Adelanthus Mitt.

Jamesoniellaceae He-Nygrén et al.

Jamesoniella (Spruce) F.Lees; Syzygiella Spruce

Order Lophoziales Schljakov

Suborder Cephaloziineae Schliakov

Cephaloziaceae Mig.

Cephalozia (Dumort.) Dumort.

Cephaloziellaceae Douin

Amphicephalozia R.M.Schust.; Cephalojonesia

Grolle; Cephaloziella (Spruce) Schiffn.; Cylindrocolea

R.M.Schust.

Suborder Lophoziineae Schljakov

Lophoziaceae Cavers

Anastrophyllum (Spruce) Steph.; Andrewsianthus R.M.Schust.; Lophozia (Dumort.) Dumort.; Plicanthus R.M.Schust.; Tetralophozia (R.M.Schust.) Schljakov.;

Tritomaria Schiffn.

Order Trichocoleales W.Frey & Stech

Blepharostomataceae W.Frey & Stech

Blepharostoma (Dumort.) Dumort.

Order Lepidoziales Schljakov

Lepidoziaceae Limpr.

Bazzania Gray; Kurzia G.Martens; Lepidozia

(Dumort.) Dumort. (incl. Sprucella Steph.): Telaranea

Spruce ex Schiffn. (incl. *Arachniopsis* Spruce)

Order Lepicoleales Stotler & Crand.-Stotl.

Herbertaceae Müll.Frib. ex Fulford & Hatcher

Herbertus Gray

Mastigophoraceae R.M.Schust.

Mastigophora Nees

Order Lophocoleales W.Frev & Stech

Arnelliaceae Nakai

Gongylanthus Nees

Lophocoleaceae Vanden Berghen

Leptoscyphus Mitt.; Chiloscyphus Corda (incl.

Lophocolea (Dumort.); Clasmatocolea

Spruce

Plagiochilaceae Müll.Frib.

Plagiochila (Dumort.) Dumort.

Superorder Porellanae W.Frey & Stech

Order Porellales Schljakov

Porellaceae Cavers

Porella L.

Order Radulales Stotler & Crand.-Stotl.

Radulaceae Müll.Frib.

Radula Dumort.

Order Jubulales W.Frey & Stech

Frullaniaceae Lorch

Frullania Raddi

Lejeuneaceae Casares-Gil.

Subfam. Ptychanthoideae Mizut.

Acrolejeunea (Spruce) Schiffn.; Caudalejeunea

Steph.; Frullanoides Raddi; Lopholejeunea (Spruce)

Schiffn.; Marchesinia Gray; Ptychanthus Nees;

Schiffneriolejeunea Verd.

Subfam. Lejeuneoideae (incl. Cololejeuneoideae Herzog)

Ceratolejeunea (Spruce) Schiffn.; Cheilolejeunea

(Spruce) Schiffn. (incl. Leucolejeunea A.Evans);

Cololejeunea (Spruce) Schiffn. (incl. Aphanolejeunea

A.Evans); Colura (Dumort.) Dumort.; Diplasiolejeunea

(Spruce) Schiffn.; Drepanolejeunea (Spruce) Schiffn.;

Harpalejeunea (Spruce) Schiffn.; Lejeunea Lib.;

Leptolejeunea (Spruce) Schiffn.; Microlejeunea Steph;

Odontolejeunea (Spruce) Schiffn.; Omphalanthus

Lindenb. & Nees; Prionolejeunea (Spruce) Schiffn.:

Taxilejeunea (Spruce) Schiffn.

Subclass Metzgeriidae Barthol.-Began

Order Aneurales W.Frey & Stech

Aneuraceae H.Klinggr.

Aneura Dumort.; Riccardia Gray

Order Metzgeriales Chalaud

Metzgeriaceae H.Klinggr.

Metzgeria Raddi

Division Anthocerotophyta Rothm. ex Stotler & Crand.-Stotl.

Class Anthocerotopsida de Bary ex Jancz.

Subclass Anthocerotidae Rosenv.

Order Anthocerotales Limpr. in Cohn

Anthocerotaceae Dumort.

Anthoceros L.

Subclass Notothylatidae Duff, J.C.Villareal, Cargill & Renzaglia

Order Notothyladales Hyvönen & Piippo

Notothyladaceae Müll.Frib. ex Prosk.

Subfam. Phaeocerotoideae Hässel

Phaeoceros Prosk.

Subfam. Notothyladoideae Grolle

Notothylas Sull. ex A.Gray

## 7. Collection of bryophytes

Bryophyte specimens are invaluable in the study of a local flora as they provide material for comparison. A reference collection will be most helpful for every student of bryology. In order to obtain good specimens, it is necessary to prepare the collecting trip and take sufficient equipment into the field. An overview of bryophyte sampling is also provided by Vanderpoorten *et al.* (2010).

### **Collection Permits**

Permits to collect specimens in protected areas (e.g. National Parks) must be applied for in advance from the Rwanda Development Board (RDB), Conservation and Tourism in Kigali.

### Field equipment (Fig. 20)

Essential items are:

- A **hand-lens**, preferably with a magnification ×20. In dense forests where light conditions are low, a ×10 or ×12 hand-lens should also be used.
- Paper bags to place each specimen in order to be dried adequately.
   Plastic bags should not be used as the specimens soon start to become mouldy or etiolated. Polyethylen bags are banned by law in Rwanda.
- A sharp knife to remove specimens from soil, rocks or bark.
- Pencils or water-proof markers to write locality and habitat details as well as collection number on the bag even under wet conditions in the forest.
- GPS-equipment for geographical coordinates and altitude of the locality.
- A small digital camera will be very useful for habitat photographs and to take close-ups of the specimens.

### What to collect

Bryophyte collections should be of modest quantity as many species are endangered and collecting large amount may seriously deplete the often small populations. However, the specimen should consist of sufficient material to enable identification. Preferably fertile specimens should be collected but these may be rare. If possible pure stands and cushions should be collected, but often intermixed specimens cannot be avoided. Each recognizable species should be packed separately.

Each bag should be labelled with the necessary details and preferably be numbered. As a minimum the following information should be noted: Locality name and geographical coordinates; altitude; microhabitat (e.g. on soil, decaying wood, rock, bark (epiphytic) or on living leaves (epiphyllous); for epiphytic and epiphyllous species, the host (phorophyte) species should be noted); vegetation type; state of habitat (e.g. primary or secondary forest); date.

Epiphyllous bryophytes are collected by gathering the phorophyte leaves, which are lightly pressed in a herbarium press for vascular plants. The bryophyte bags should not be pressed but dried as soon as possible. They can be air-dried in the sun or on a table, or the bags held by pegs on a line, or, under very wet rainforest conditions, dried in an apparatus similar to that described by Frahm & Gradstein (1986). Large cushions can generally be squeezed to remove water before being placed in the paper bag.

### Processing the specimens

For herbarium purpose, the collections (when completely dried) should be transferred to new packets folded from a sheet of paper (Fig. 20) and fully labelled. These packets can be stored in metal or wooden cabinets or cardboard shoe boxes. After identification they can be arranged either alphabetically or in systematic order. The bryophyte collection should be stored under dry and well ventilated conditions to avoid infections by fungi or insects.

# 8. Morphology and characters of Liverworts and Hornworts

Bryophytes comprise three groups of early land plants: Liverworts or hepatics (Marchantiophyta), hornworts (Anthocerotophyta) and mosses (Bryophyta) (Tab. 2).

**Table 2:** Distinguishing characters of Liverworts, Hornworts and Mosses.

	Liverworts	Hornworts	Mosses
Habit	Foliose (with leaves) or thallose	Thallose	Foliose
Leaves	In 2-3 rows, undivided or lobed, without midrib, apex rounded, if acute then leaf lobed	-	Spirally arranged, rarely in 2-3 rows, always undivided, with or without midrib, apex often acute
Cells	With numerous chloroplasts, pyrenoid lacking, trigones usually present, isodiametric	With 1 (-4) large chloroplasts, with or without pyrenoid, trigones lacking, isodiametric	With numerous chloroplasts, pyrenoid lacking, trigones usually lacking, isodiametric or elongated (prosenchymatous)
Oil bodies	Usually present	Lacking	Lacking
Sporophyte	Surrounded by calyptras and other protective organs (perianth, marsupium, involucrum)	Partially surrounded by involucres, calpyptra lacking	Upper part covered by calyptras, further protective organs lacking
Capsule	Rounded to cylindrical, with colorless fragile seta, or seta lacking, opening at once by (1-) 4 valves, elaters present, columella, stomata and peristome lacking	Cylindrical to elongate, opening from top to bottom by 2 valves, elaters present, columella present, with stomata, peristome lacking	Round to cylindrical, with firm colored seta, opening at once by an operculum or dehiscence irregular, elaters lacking, columella and stomata present, peristome usually present

### Life cycle

The life cycle of bryophytes consists of an alteration of two generations: the haploid gametophyte which represents the assimilating green plant, and the diploid sporophyte, "parasitizing" on the gametophyte and consisting of the capsule with seta and foot. The sporophyte is permanently attached to the gametophyte. The gametophyte produces the male (antheridia) and female gametangia (archegonia). The antheridium is usually an ovoid body on a short stalk and produces the biflagellate spermatozoids. These spermatozoids swim chemotactically in a film of water to the archegonium, which is bottle-shaped and consists of a narrow neck and the egg cell. They fuse with the egg cell and produce a diploid zygote, which starts with cell divisions and develops into a basal foot, a seta and the capsule (i.e. the meiosporangium). Meiosis occurs in the spore development out of a diploid spore mother cell which develops into tetrads of 4 spores with usually different ornamentation on outer (distal) and inner (proximal) face. The then haploid spores are dispersed and germinate on humid substrate to a protonema which differentiates into the leafy or thallose gametophyte.

# **Leafy liverworts**

#### Stems and branches

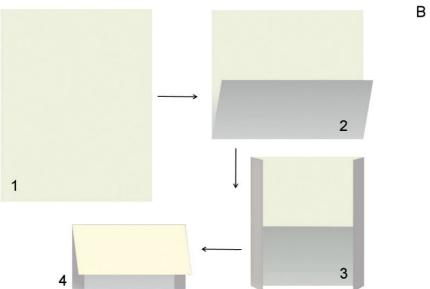
The stems of leafy liverworts consist of three rows of **merophytes**: two lateral and one ventral. Each merophyte comprises stem tissue and an associated leaf. The leaves of the ventral merophyte are the **underleaves** (amphigastria). Branches either have normal vegetative leaves or are lacking leaves. Branches with scale-like leaves are called **flagellae** (Fig. 21), those without leaves are **stolons**. **Intercalary** branches originate from inner cells of the stem and thus bear a small collar at base. **Terminal** branches originate from a leaf-initial cell or from stem-epidermis, and no collar is formed.

#### Leaves

Leaves are arranged in three rows: two lateral and one ventral. In *Haplomitrium* (Fig. 22) the leaves of each lateral row are of approximately equal size, while the ventral leaves (underleaves) are normally smaller (Fig. 23) or are sometimes lacking (e.g. in *Cololejeunea*). Leaf position may be incubous, succubous or transverse. Incubous arrangement means that the dorsal leaf margin is nearer to the shoot apex than the ventral margin (Fig. 22). Succubous means that the ventral leaf margin is nearer to the shoot apex than the dorsal margin (Fig. 22). A transverse insertion is perpendicular to the stem (Fig. 22). Leaves may be flat, concave or convex, and variously oriented from the stem. The lamina may be entire, dentate at margin, bilobed, 3-5-lobed or deeply dissected into filiform segments. In *Radula*, *Porella* and the Lejeuneaceae, the leaves are complicate-bilobed (i.e. having a 2-lobed leaf with the lobes folded together longitudinally). Usually the dorsal segment (lobe) is larger than the ventral

segment (lobule), but may be smaller in the Scapaniaceae (e.g. Diplophyllum). The lobule (ventral segment) is very diverse in shape, and may be attached to the lobe (dorsal segment) by few stalk-like cells (Frullania) (Fig. 23) or attached along most of the ventral side of the lobe (in Lejeuneaceae, Fig. 24). The line of attachment between lobe and lobule is called keel, and the margin of the lobule that is not attached to the lobe is called the free margin. There may be one to several teeth along the free margin. The outermost tooth is called apical tooth (Fig. 24). A tooth between the apical tooth and the stem is the proximal tooth. Sometimes there is a tooth between the apical tooth and the keel called distal tooth (Fig. 25). The apical tooth usually bears a hyaline papilla that may be inserted at the distal or the proximal face of the tooth (Fig. 23). In the carnivorous genus Colura, the lobule is strongly involute, so that its free margin is directed towards the keel, and the base of this sac is closed by a moveable valve which is in fact an extension of the apex of the lobule. The moveable valve allows ingress but not egress, and studies have shown that it is part of an apparatus for trapping small protozoa (Barthlott et al., 2000). Underleaves usually differ in size and shape from the lateral leaves (Figs 23, 24). They are highly diverse, ranging from 3-5-lobed to bilobed or entire and rounded.





**Fig. 20. A.** Field equipment for bryophyte collection. 1. Paper bags. 2. Field book. 3. Pen. 4. Pencil. 5. Knife. 6. Pocket-knife. 7. Scissor for branches. 8. Handlens (10 x). **B.** Folding sequence for herbarium packets.

#### Leaf cells

Leaf cells are isodiametric to long rectangular. Cell walls are uniformly thin or thickened, or bear collenchymatous thickenings. These trigones may be cordate, triangular or nodulose, and may be separate or confluent (Fig. 26, 27). If the cell walls bear thickenings between the trigones these are called intermediate thickenings. In *Herbertus*, *Mnioloma*, *Bazzania* and some *Cololejeunea* spp. the lamina has rows of elongated cells called **vitta** (Fig. 28) which differs from the midrib of a moss in its unistratose structure.

#### Oil bodies

They are restricted to the liverworts. The number per cell, shape and chemical composition is variable. They consist of aggregated etheric oils easily recognizable by their refractive index which differs from that of the surrounding cell content. Some oil bodies produce a characteristic smell. The oil bodies provide important taxonomic characters but can only be observed in fresh specimens. In most species, they quickly disappear or disintegrate and lose their characteristic structure, some disappearing after only a few days (rarely, in a very few species, they may last for a few months). Kis & Pócs (1997) distinguished 9 types of oil bodies, of which two are mostly observed in ocelli and one in the thallose liverwort *Riccardia*:

- Massula-Type: Oil bodies homogeneous or 1-4-segmented, usually numerous and more than 8 per cell (*Porella*, *Cololejeunea*, *Lejeunea* eckloniana) (Fig. 26).
- **Bazzania-Type:** similar to Massula-Type but larger and less than 8 per cell (*Bazzania*, *Ptychanthus*) (Fig. 27).
- Calypogeia-Type: Oil bodies coarsely segmented of different globules. Size and number per cell variable (*Calypogeia*, *Frullania*, *Herbertus*, numerous Lejeuneaceae) (Fig. 26, 27).
- **Jungermannia-Type:** Oil bodies finely segmented, of numerous minute globules, finely granular (*Chiloscyphus*, Jungermanniaceae) (Fig. 26, 27).
- **Leucolejeunea-Type:** similar to Jungermannia-Type but very large, only 1-2 per cell (*Cheilolejeunea*) (Fig. 26).
- Radula-Type: Oil body 1 or few per cell, roughly granular (Radula) (Fig. 27).

In several Lejeuneaceae, e.g. *Diplasiolejeunea*, or *Drepanolejeunea*, specialized cells with one very large oil-body and without chloroplasts occur. They are called **ocelli** (sing. **ocellus**) (Fig. 28). In dried specimens where the oil bodies have already disappeared they can be recognized by their size.

# Reproductive organs

Antheridia (male gametangia) are situated in the axils of specialized leaves, i.e. bracts, either on main shoot or on specialized branches. Archegonia (gametangia) are protected by bracts or bracteoles. Often they are surrounded by a perianth (Fig. 30), a tubular organ originating by fusion of three leaves. The shape of the perianth, its ornamentation (e.g. horns, keels), the number of keels and their position (ventral or dorsal) provide important taxonomic characters. In Lejeuneaceae, the presence or absence of innovations, i.e. branches originating directly below the perianth, and the leaf sequence in the innovations are important taxonomic characters. In lejeuneoid innovations (Fig. 29) the first basal leaf is a lateral leaf. In pycnolejeuneoid innovations the first basal leaf is an underleaf (fig. 29).




Fig. 21. A. Mastigophora diclados. B. Bazzania decrescens. flag = flagellae.



**Fig. 22. A.** *Haplomitrium blumei*, isophyllous leaves. **B.** *Mnioloma fuscum*, succubous leaves. **C.** *Chiloscyphus martianus*, incubous leaves. **D.** *Isotachis aubertii*, transverse leaves.



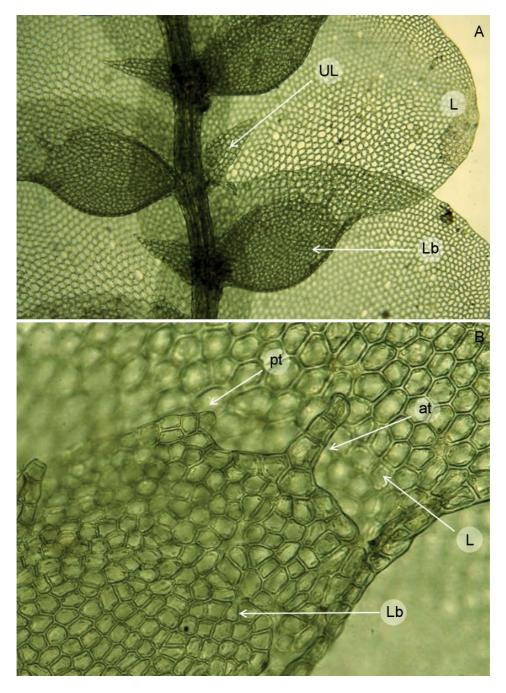


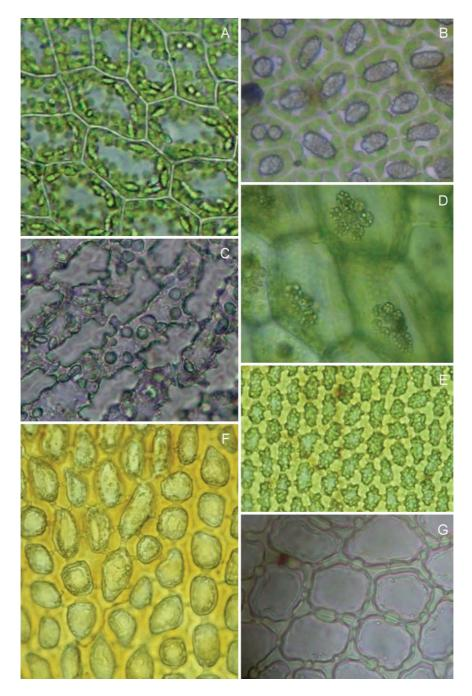
Fig. 23. A. Calypogeia afrocaerulea. B. Calypogeia bidentula. C. Frullania apicalis. D, F. Frullania lindenbergiana. E. Frullania ericoides. L = lateral leaf, UL = underleaf, Lb = lobule, st = stylus.



**Fig. 24. A.** Cheilolejeunea cordistipula. **B.** Lejeunea isophylla. **C.** Drepanolejeunea vandenberghenii, lobule. **D.** Taxilejeunea conformis, lobule. **E.** Cololejeunea platyneura. **F.** Cololejeunea pseudo-obliqua. L = lateral leaf, UL = underleaf, Lb = lobule, at = apical tooth, hp = hyaline papilla.



**Fig. 25.** *Diplasiolejeunea cavifolia*. **A.** Leaves and underleaves. **B.** Detail of lobule. L = lateral leaf, UL = underleaf, Lb = lobule, at = apical tooth, pt = proximal tooth.



**Fig. 26.** Oil bodies and cell walls. **A.** *Cololejeunea obtusifolia*. **B.** *Cheilolejeunea xanthocarpa*. **C.** *Herbertus dicranus*. **D.** *Riccardia* sp. **E.** *Plicanthus hirtellus*. **F.** *Mastigophora diclados*. **G.** *Drepanolejeunea vandenberghenii*.

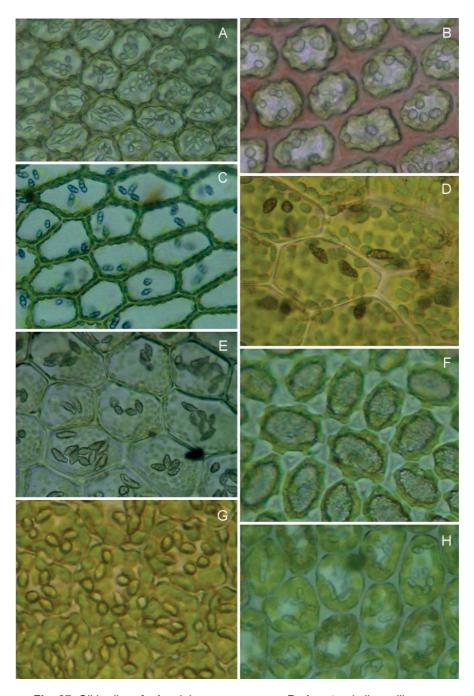




Fig. 27. Oil bodies. A. Acrolejeunea emergens. B. Anastrophyllum piligerum.
C. Calypogeia afrocaerulea. D. Calypogeia fissa. E. Chiloscyphus sp. F. Radula voluta.
G. Frullania spongiosa. H. Bazzania decrescens ssp. pumila.



**Fig. 28. A-B.** Bazzania nitida. **C.** Cololejeunea distalopapillata. **D.** Drepanolejeunea ruandensis. **E.** Drepanolejeunea cultrella. Hm = hyaline margin, Oc = ocellus, Vi = Vitta.



**Fig. 29. A.** *Harpalejeunea fischeri*, lejeuneoid innovation. **B-E.** *Drepanolejeunea vandenberghenii*. **B.** Pycnolejeuneoid innovation. **C.** Capsule with valves and elaters. **D.** Valve with elaters. **E.** Elaters. **F.** *Plicanthus hirtellus*, perianth and sporophyte. L = Lateral leaf, UL = underleaf. P = perianth, S = seta, Ca = capsule, Va = Valve, E = elater, fb = female bract.




Fig. 30. Perianths. A. Chiloscyphus difformis. B. Frullania arecae. C. Lejeunea tabularis. D. Frullania capensis. E. Cololejeunea harrisii. F. Colura berghenii. P = perianth, fb = female bract, Ro = rostellum.



**Fig. 31.** Vegetative reproduction. **A.** *Cololejeunea malanjae*. **B.** *Radula quadrata*. **C-D.** *Bazzania decrescens* ssp. *pumila*. cl = caducous leaves, ge = gemmae.

## Sporophyte

The young sporophyte is fully enveloped by the **calyptra** which derives from a fertilized archegonium. Some genera (e.g. *Adelanthus*) develop a shoot calyptra, i.e. a fleshy structure composed of stem and archegonial tissue. In several genera, tubular structures protecting the young sporophyte occur that entirely develop from stem tissue. This is called **perigynium** which may be erect (e.g. *Isotachis*) or pendent. If pendent, it is called **marsupium** (e.g. in *Calypogeia*, *Gongylanthus*, *Tylimanthus*). Then the perianth is usually reduced. The sporophyte consists of **foot**, **seta** and **capsule** (Fig. 29). The seta is colorless and ephemeral, and it rapidly elongates at capsule maturity. The capsule opens by four valves. Mature capsules contain spores and unicellular **elaters** (Fig. 29), which are elongated cells with one or more spirally thickened bands. They are hygroscopic and serve to loosen the spore mass.

# Vegetative reproduction

Vegetative reproduction can be achieved by regeneration from leaf or stem cells, or by specialized diaspores (**gemmae**) produced on margin or surface of leaves. **Caducous leaves** regenerating to new plants are abundant in several taxa (e.g. *Lejeunea* spp., *Frullania* spp., *Bazzania* spp.) (Fig. 31).

### **Thallose Liverworts**

#### Habit and structure

A thallus is a vegetative plant structure that is not differentiated into stem and leaves, and thus resembles a green ribbon. The Marchantiopsida are entirely thallose, and the thallus is **anatomically complex** consisting of different types of tissue. The upper layers are usually of a green, chlorophyllose **assimilating tissue** mostly located in **air-chambers** that open by specialized **pores** (Fig. 32) on the upper surface of the thallus. **Oil bodies** are usually located in specialized cells in the middle thallus layers. On the ventral side **ventral scales** are present in two or more rows. In the Pallaviciniopsida and Jungermanniopsida subclass Metzgeriidae the thallus is **anatomically simple**, either multistratose throughout (*Aneura*, *Riccardia*) or with a specialized multistratose midrib and unistratose thallus wings (e.g. *Symphyogyna*, *Metzgeria*) (Fig. 32).

# Reproductive organs and sporophyte

Antheridia are produced on thallus surface either naked or surrounded by an involucre, or inside the thallus in specialized chambers. In *Marchantia* these chambers are located on stalked receptacles called **antheridiophores**. Archegonia are on thallus surface or embedded inside the thallus usually surrounded by an involucre. In *Asterella* and *Pallavicinia* there are two involucres around the archegonia, the inner one called **pseudoperianth** (Fig. 36). This structure only develops after fertilization and resembles the perianth of the Jungermanniopsida, but originates from the thallus and not from fused leaves. In *Aneura* and *Riccardia* the sporophyte

is surrounded by a fleshy **calyptra** (Fig. 33). In the Marchantiopsida the archegonia are located on lower surface of stalked **archegoniophores** (Fig. 35) or embedded in the thallus tissue (*Riccia*). The sporophyte consists of foot, seta and capsule (foot and seta lacking in *Riccia*). A shoot calyptra (see Leafy liverworts) is present in *Metzgeria*. The capsule opens by four valves in Metzgeriidae, Fossombroniopsida and Pallaviciniopsida. In Marchantiopsida it usually opens by a disc-like operculum or irregularly. Spores are often richly ornamented on the outer (distal) surface (e.g. *Fossombronia*, *Riccia*) (Fig. 34) and provide important taxonomic characters.

# **Vegetative reproduction**

Often by specialized diaspores, e.g. gemmae on thallus surface (*Riccardia*, *Metzgeria*) or in cup-like structures (*Lunularia*, *Marchantia*) (Fig. 36).

### **Hornworts**

### Habit and structure

The thallus is anatomically simple and consists of thin-walled cells with usually 1 chloroplast (occasionally 2-4 in *Megaceros*, not present in the area). Each chloroplast has a pyrenoid which is involved in the synthesis of starch. Oil bodies are lacking. The ventral side of the thallus bears air-chambers with pores and contains colonies of symbiotic cyanobacteria (*Nostoc*).

# Reproductive structures and sporophyte

**Gametangia** originate from subepidermal cells of thallus and not from epidermal cells as in liverworts and mosses. The **capsule** is elongate, slender and horn-like (Fig. 37), developing from an intercalary meristem. It bears **stomata** and lacks a seta. At first, the capsule is protected by a sheath-like involucre (Fig. 37), from which it emerges and elongates as it matures. The capsule has a central axis of sterile tissue called **columella** (Fig. 37) which is surrounded by sporogenous tissue. The **elaters** are unicellular or multicellular, then called **pseudoelaters** (Fig. 37). The capsule opens by 2 valves.

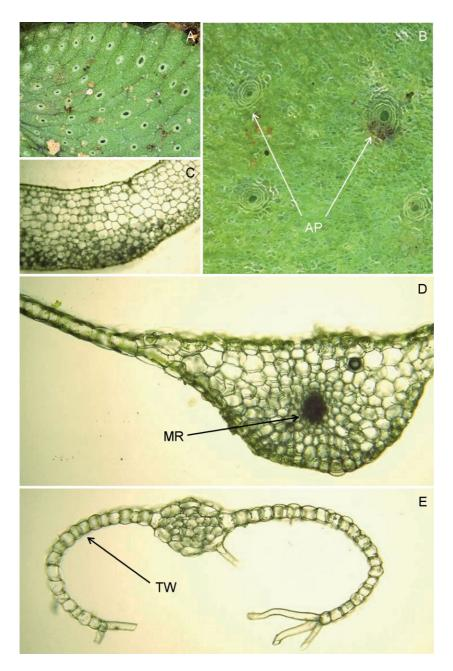


Fig. 32. A. Marchantia pappeana. Thallus surface with air pores. B. Asterella abyssinica. Thallus surface with air pores. C. Aneura pinguis. Transversal section of thallus.
D. Symphyogyna lehmanniana. Transversal section of thallus showing midrib.
E. Metzgeria quadrifaria. Transversal section of thallus. AP = air pores, MR = midrib, TW = thallus wing.





Fig. 33. Sporophytes of simple thallose liverworts. A-B. Symphyogyna lehmanniana.C. Aneura pseudopinguis. D. Riccardia amazonica. Ca = capsule. Cal = calyptra.



**Fig. 34.** Quillworts. **A-B.** *Fossombronia pusilla*. **A.** Thallus with sporophyte. **B.** Spore, distal face. **C.** *Fossombronia rwandaensis* with antheridia. Anth = antheridia, Ca = capsule, dis = distal, Th = thallus.

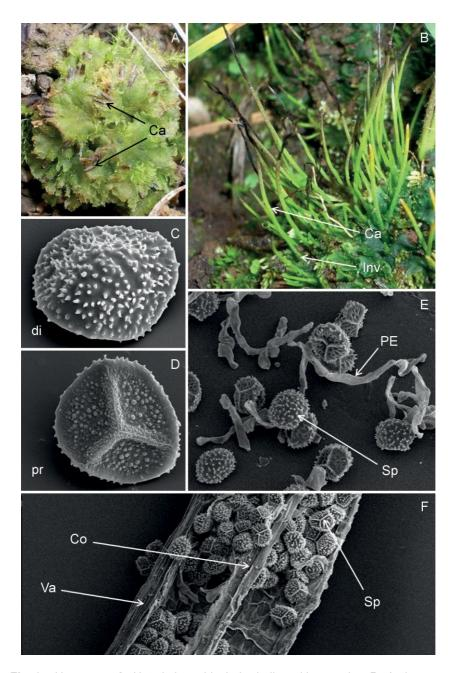


**Fig. 35. A-B.** *Marchantia pappeana*. **A.** Archegoniophore (Archp). **B.** Antheridiophore (Anthp). **C.** *Marchantia polymorpha* ssp. *ruderalis*, showing archegoniophores and antheridiophores.



**Fig. 36. A.** Asterella abyssinica, archegoniophores with pseudoperianth (Pp). **B.** Marchantia polymorpha ssp. montivagans. Cup with gemmae. **C.** Lunularia cruciata.

Cup with gemmae. cp = cup, ge = gemmae.



**Fig. 37.** Hornworts. **A.** *Notothylas orbicularis*, thallus with capsules. **B.** *Anthoceros sambesianus*, thallus with capsules. **C-D.** *Phaeoceros carolinianus*, spores. **C.** distal face (di). **D.** proximal face (pr). **E-F.** *Anthoceros myriandroecius*. **E.** Spores with pseudoelaters. **F.** Longitudinal section of sporophyte. Ca = capsule, Co = columella, Inv = involucrum, PE = pseudoelaters, Sp = spore, Va = valve.

# 9. Artificial key to groups

1.	Thallose plants, not differentiated into stem and leaves
1*.	Plants with stems and leaves, the leaves in two or three rows
2.	Thallus several cells thick over most of transverse section 3
2*.	Thallus one layer of cells thick, a pluristratose midrib clearly differentiated, thallus either dichotomously branched or resembling a filmy fern (Hymenophyllum)
3.	One (-two) chloroplast per cell, colonies of cyanobacteria ( <i>Nostoc</i> ) present in the thallus, sporangium horn-like, long or short, dehiscing by longitudinal slits from the apex downwards <b>Hornworts - Anthocerotophyta</b> (p. 119)
3*.	Many chloroplasts per cell, <i>Nostoc</i> colonies always absent, sporangium ovate to spherical, dehiscing by four valves or irregularly 4
4.	Thallus with cavities (air chambers) or upper part with closely packed vertical filaments Complex thalloid liverworts - Marchantiopsida (p.110)
4*.	Thallus solid
5.	Thallus large, 8-10 mm x 40-100 mm, female inflorescences stalked
5*.	Thallus smaller, female inflorescence not stalked, sporangium on short seta, which elongates shortly before dehiscence, capsule opening with four valves, midrib poorly differentiated, thallus usually pinnately to bipinnately or palmately branched (except in <i>Aneura pseudopinguis</i> ), male and female inflorescences on very short lateral branches.
	Simple thalloid liverworts - Aneurales (Aneuraceae) (p. 112)
6.	Inflorescence on short branches below the midrib, thallus not more than 2 mm wide, with distinct midrib up to 120 µm wide, formed of 2-4 rows of large cortical cells on dorsal side and 2-6 rows of similar cells on ventral side and 3-7 medullary cells, mainly epiphytic
C*	
6*.	Inflorescence on upper surface of thallus, midrib 300-600 µm wide, of 10-15 cell layers in transverse section, tapering gradually into unistratose wings Simple thalloid liverworts - Pallaviciniopsida (Pallaviciniaceae) (p. 112)

7.	Plants essentially leafy, the leaves free or united, thus reduced to dorsal transverse, leaf-like lamellae, gynoecia dorsal on surface or on branches without involucre
7*.	Plants clearly leafy, but leaves always distinct, gynoecia terminal on main stem or branches, perianth and perigynium absent ( <i>Haplomitrium</i> , then plants isophyllous) or present
8.	Plants isophyllous, erect to suberect, with three transverse rows of identical, unlobed leaves, rhizoids absent
8*.	Plants anisophyllous, prostrate to erect, with two obvious rows of lateral leaves and a third row of underleaves which may be reduced or lacking  Leafy liverworts - Jungermanniopsida (p. 70)
9.1.	Jungermanniopsida – Key to Families and Genera in Rwanda
1.	Leaves divided to base or nearly to base into 2-4 straight segments, the segments sometimes laciniate or branched, not more than 1-2 cells wide at base, underleaves similar to leaves
1*.	Leaves undivided or divided into segments (not to base) which are wider than 1-2 cells, underleaves present or absent, if present usually different from leaves
2.	Perianth at apex of short ventral branch, terminal or ventral flagellae usually present, plants delicate to robust, trigones absent
2*.	Perianth at apex of elongated lateral branch, flagellae absent, plants delicate, cells distinctly thickened at angles
3.	Leaves (3-)4(-5)-lobed from 1/4 to more than half their length; usually robust plants
3*.	Leaves undivided, or simply 2-lobed or divided into a dorsal and a ventral lobe
4.	Pinnately or bipinnately branched with attenuate branches 5
4*.	Branching not pinnate

5.	Leaves transversely inserted, underleaves bilobed with additional laciniae, sexual organs at apex of non-specialized elongated branches with leaves
5*.	Leaves incubous, underleaves 4-lobed, without paraphyllia, female and often male sexual organs on specialized short branches, usually of ventral origin Lepidoziaceae (Lepidozia)
6.	Leaves asymmetrically 3(-4)-lobed, obliquely inserted; leaf cells with large, bulging trigones Lophoziaceae ( <i>Plicanthus</i> )
6*.	Leaves symmetrically 4-lobed, transversely inserted; leaf cells with indistinct trigones
7.	Leaves with a complex structure, the lobe fused above to form a terminal sac or inflated horn, the base of the sac closed by a mobile valve
7*.	Leaves simple or complex, with or without lobule but never with terminal inflated sac
8.	Leaves divided into two often unequal parts (dorsal lobe and ventral lobule), lobule sometimes reduced to few cells or transformed to an open sac 9
8*.	Leaves not divided into dorsal lobe and ventral lobule15
9.	Dorsal part of leaf (lobe) as large as ventral part or smaller, ventral part (lobule) never formed into a sac-like structure
9*.	Dorsal part of leaf (lobe) distinctly larger than ventral part (lobule), lobule sometimes formed into a sac-like structure
10.	Leaves dentate, with a mostly winged keel resulting from plication between lobe and lobule
10*.	Leaves not dentate, keel not winged, perianth usually dorsiventrally compressed
11.	Underleaves absent
11*.	Underleaves present
12.	Lobules broadly attached to stem; rhizoids on ventral lobule of leaves, not on stems, perianth with large apex
12*.	Lobules narrowly attached to stem by only 1-4 cells; rhizoids on stems, perianth with constricted apex
	Lejeuneaceae (Cololejeunea incl. Aphanolejeunea)

13.	Ventral lobule attached to lobe by a keel equal in length to the lobule (or nearly so), lobule sometimes reduced to few cells, only one archegonium per inflorescence
13*.	Ventral lobule attached to lobe by a straight peduncle, several archegonia per inflorescence
14.	Lobule usually helmet-like or cup-like, sometimes reduced to a ventrally concave lobe, underleaves bilobed or bidentate. <b>Frullaniaceae</b> ( <i>Frullania</i> )
14*.	Lobule plane or with revolute and decurrent margin, underleaves entire or irregularly dentate
15.	Leaves incubous (upper margin of a leaf covers lower part of leaf situated immediately above), underleaves present
15*.	Leaves succubous (lower margin of leaf covers upper part of leaf situated immediately below), or transversly inserted on stem, underleaves present or absent
16.	Leaves entire or shortly bidentate at apex, underleaves usually bilobed or bidentate or entire with an irregularly dentate margin, sporophyte developing in an hypogeic marsupium
16*.	Leaves with truncate, shallowly 2-3-lobed or truncate apices or entire, in that case underleaves bilobed or not, but at least 2 x as large as the stem marsupium lacking
17.	Underleaves present
17*.	Underleaves absent or very small
18.	Leaves and underleaves subequal, deeply divided for 2/3 of their length into two narrow secund lobes, acuminate at apexHerbertaceae (Herbertus)
18*.	Leaves larger than underleaves, divided into two lobes for not more than half their length or undivided19
19.	Perianth reduced or absent, involucral bracts well developed, underleaves comparatively large, more than 2 x as wide as the stem, leaves often bilobed strongly conduplicate, cuticle striate
19*.	Perianth well developed, underleaves often small, rarely more than 2 times as wide as the stem, leaves 2-lobed or entire, rounded
20.	All leaves distinctly bilobed with acute lobes, sometimes irregularly dentate to retuse
20*.	All leaves entire, rounded, sometimes dentate or slightly retuse 21

21.	Perianth laterally compressed, the ventral face narrow, leaves and underleaves often with spiniform teeth, plants ± brownish to fuscous pigmented
21*.	Perianth <u>+</u> symmetrically trigonous, the angles often winged, plants usually green, lacking brownish to fuscous pigmentation
22.	Leaves convex, rarely plane, the apical part often decurved or deflexed, underleaves usually wider than the stem
	Lophocoleaceae (Chiloscyphus concretus)
22*.	Leaves moderately to deeply adaxially concave, the apical part not decurved or deflexed; underleaves usually narrower than the stem
23.	Leaves rounded, leaf cells with thin walls, trigones lacking or small, underleaves not as large as the stem underleaf lobes often spreading, not lying close to each other, the apices, the lobes not touching
23*.	Leaves oblong, rounded or retuse at apex, leaf cells with thickened walls, trigones large and often nodular, underleaves larger than stem, underleaf lobes parallel, often lying close to each other, the lobe apices sometimes touching
24.	Leaves distinctly to shortly bilobed
24*.	Leaves entire, ovate or oblong, sometimes with dentate margin 32
25.	Leafy shoots arise from prostrate stolons, leaves oblong, shortly bilobed, frequently producing rhizoids from the margin of leaves
25.	Leafy shoots arise from prostrate stolons, leaves oblong, shortly bilobed, frequently producing rhizoids from the margin of leaves
<ul><li>25.</li><li>25*.</li></ul>	frequently producing rhizoids from the margin of leaves
	frequently producing rhizoids from the margin of leaves
25*.	frequently producing rhizoids from the margin of leaves
25*. 26.	frequently producing rhizoids from the margin of leaves

28.	Outermost stem cells in transverse section distinctly larger than inner cells (hyalodermis), cells without trigones <b>Cephaloziaceae</b> ( <i>Cephalozia</i> )
28*.	Outermost stem cells not distinctly larger than inner cells, cells with trigones
29.	Leaves asymmetrically 2-(3)-lobed, gemmae present at leaf margin
29*.	Leaves ± symmetrically bilobed
30.	Leafy shoots frequently becoming flagelliform, microphyllous, stoloniform distally; branches arising from dorsal side of stem ( <i>Anomoclada</i> -type)
30*.	Leafy shoots not becoming flagelliform and microphyllous; branches lateral or ventral, rarely dorsal
31.	Leaf insertion transverse (except decurrent part), plants usually brownishLophoziaceae (Anastrophyllum)
31*.	Leaf insertion oblique, succubous, plants usually green to yellowish greenLophoziaceae (Lophozia)
32.	Perianths absent, marsupium terminal, long and cylindric, cells conspicuously elongate along ventral margin of leaf, plants prostrate, usually yellow-greenish
32*.	Perianths present, cells not elongate along ventral margin of leaf, plants prostrate to ascending or erect, colour various
33.	Leaves opposite, eventually connate dorsally or ventrally, rhizoids on stem in tufts
33*.	Leaves alternate, not connate, rhizoids on stem dispersed 35
34.	Perianth well developed, exceeding involucral bracts distinctly, sporophyte at apex of stem, leaves entire or paucidentate near apex, ovate-triangular or ovate-oblong
34*.	Perianth much shorter than involucral bracts, sporophyte developing in a subcylindric hypogeic pocket (marsupium), leaves entire, suborbicular to ovate
35.	Leaf margin usually dentate, with at least 1-3 teeth
35*.	Leaf margin entire

36.	Leaves longly or shortly decurrent in upper and lower part, subentire to irregularly dentate, inflorescence terminal on leafy main stem or branches, perianth compressed laterally in upper part. Plagiochilaceae ( <i>Plagiochila</i> )
36*.	Leaves in lower margin sometimes decurrent, in upper part not or only shortly decurrent, leaves entire, bidentate, bilobed or irregularly lobed, sometimes dentate-ciliate, inflorescence on very short leafless branch near base of stem, perianth not laterally compressed or perianth absent
37.	Leaves, at least the upper ones, appressed face to face, leaf margins usually incurved, rhizoids scarce, underleaves very small, subulate
37*.	Leaves spreading, leaf margins not incurved, usually with numerous rhizoids, underleaves bilobed or absent
9.2.	Families of Leafy liverworts with ≥ two genera in Rwanda – Keys to Genera in Rwanda
Acro	obolbaceae
<b>Acro</b> 1.	
	bbolbaceae  Leaves entire, with entire margin, plants prostrate, usually yellow-greenish
1. 1*.	Leaves entire, with entire margin, plants prostrate, usually yellow-greenish  Leaves ± bilobed, with irregular teeth (up to 8), rarely entire margin, plants ascending to erect, dark green to blackish or brownish in dry state
1. 1*.	Leaves entire, with entire margin, plants prostrate, usually yellow-greenish  Leaves ± bilobed, with irregular teeth (up to 8), rarely entire margin, plants ascending to erect, dark green to blackish or brownish in dry state  Tylimanthus

# Cephaloziellaceae

1.	Leaves transversely inserted and oriented, slightly concave; leaf insertion extended quite to stem midline dorsally, perianth longly oblong-obovate, deeply plicate
1*.	Leaves succubous (lower margin of leaf on dorsal side of stem), incubous (upper margin of leaf on dorsal side of stem), obliquely to subhorizontally inserted, almost flat
2.	Leaves incubous, dentate, sometimes 3-lobed Cephalojonesia
2*.	Leaves succubous, obliquely to subhorizontally inserted, almost flat, 2-lobed
3.	Underleaves conspicuous, undivided, perianths clavate, widest in upper third, mouth constricted, vegetative reproduction by gemmae at leaf-tips  **Amphicephalozia africana**
3*.	Underleaves minute or absent, perianths cylindrical to obconical, mouth wide or narrowed, vegetative reproduction not known <i>Cylindrocolea</i>
Gym	nomitriaceae
1.	Plants greyish- to whitish-green, glaucous or pale brownish, shoots julaceous to nearly filiform, leaves appressed, rarely squarrose, leaf cells thick-walled, with absent or small trigones, perianth lacking, replaced by scales or laciniae
1*.	Plants greenish, brownish or blackish, shoots never filiform, leaves spreading, clearly distinct, leaf cells thin- or thick-walled, with large to nodular trigones, perianth absent or present
2.	Leaf margin revolute, leaves bilobed, leaflobes blunt, perianth absent
2*.	Leaf margin plane, leaves bilobed or unlobed, leaflobes acute or blunt, perianth present
Jame	esoniellaceae
1.	Leaves distinctly opposite with the leaf bases united dorsally and ventrally
1*.	Leaves alternate, leaf bases free, at least the upper leaves appressed face to face, leaf margins usually incurved

# Jungermanniaceae

1.	Bilobed underleaves present	Notoscyphus
1*.	Underleaves lacking or very small, subulate	Jungermannia
Leje	uneaceae	
1.	Underleaves lacking	2
1*.	Underleaves present	3
2.	Lobule usually small compared with the lobe, not exceed surface, reduced leaves absent or rare, innovations of the (with basal collar), small or medium-sized plants	he Lejeunea-type
2*.	Lobule large compared with the lobe, usually exceeding hat leaves frequent, innovations without basal collar, very small collolejeuna subg.	all delicate plants
3.	One amphigastrium per leaf	4
3*.	One amphigastrium per leaf pair	5
4.	Leaves with an inflated cylindric prolongation of the lobu the pocket formed by the lobe closed by a moveable value absent	alvular cap, ocelli
4*.	Leaves (lobes and lobule) not inflated, without inflated valvular cap, with normal lobe and lobule, sometimes oce	lli present
5.	Plants usually robust, underleaves entire, sometimes emarginated at apex, never bilobed	
5*.	Plants generally small, underleaves all distinctly bilobed of	r bidentate 17
6.	Hyaline papilla distal to the apical tooth	7
6*.	Hyaline papilla proximal to or behind the apical tooth	8
7.	Gynoecium without innovations beneath it, immersed bracts, underleaves inserted on four or more rows of subquadrangular, its free margin not incurved, not strong below the apex, subalpine	stem cells, lobule ly constricted just
7*.	Gynoecium with innovations, underleaves inserted on to cells, lobule strongly inflated with free margin incurved, so below the mouth, submontane to montane <i>Cheiloleje</i>	harply contracted

8.	Female inflorescence without innovations below it
8*.	Female inflorescence with one or two innovations below it, becoming lateral or between dichotomic branches
9.	Perianth with two lateral and two ventral keels, all, but the lateral keels, with dentate or laciniate wings, trigones triconvex or triconcave, cell walls brown glossy brown or blackish plants
9*.	Perianth different, trigones with one face concave and two faces convex, green or brown to blackish plants
10.	Perianth compressed, with lateral keels only, or trigonous with an additional ventral keel, with a dentate or laciniate wing around apex, female bracts and bracteoles dentate, green plants with dimorphic shoots, fertile shoots ascending from sterile creeping shoots, leaves and underleaves usually dentate
10*.	Perianth cylindric or pyriform, bracteole sometimes notched at apex but otherwise female bracts, bracteoles and underleaves entire, mostly brown or blackish plants
11.	Perianth with 5-10 longitudinal keels or folds, lobule with two or more teeth oil bodies simple, male bracts weakly saccate, outermost cells of stem thinwalled, pale
11*.	Perianth inflated, without keel or with 1-5 keels, lobule with one tooth, oi bodies compound, male bracts strongly saccate, outermost cells of stem thick-walled, becoming brownish
12.	Underleaves entire, leaves entire, sometimes with a few obscure teeth near apex, apex rounded or acuminate
12*.	Underleaves dentate, leaves apiculate or dentate, female bracts dentate .16
13.	Perianth compressed, biconvex in transverse section, with two keels 14
13*.	Perianth with four or more keels
14.	Perianth margins keeled but entire, not winged, underleaves inserted on 4-10 rows of stem cells, two innovations below female inflorescence
14*.	Perianth with a laciniate wing around apex, sometimes reduced to a few short laciniae or teeth, underleaves inserted on two rows of stem-cells  Acanthocoleus

15.	bodies simple, perianth with about 10 keels, female bracts with winged keels, brown plants
15*.	Lobule with apical tooth only, trigones with all faces alike, oil bodies compound, perianth with five keels, innovating on one side, keels of bracts not winged, whitish green plants
16.	Delicate prostrate plants, usually epiphyllous, leaves sharply dentate almost completely, underleaves sharply dentate, inserted on two rows of stem cells, stems soft, outermost cells thin-walled, much larger than inner cells, trigones triconvex, perianth compressed, with dentate or laciniate wing around apex
16*.	Robust plants, often 3-5 cm long or more, not epiphyllous, not prostrate, regularly and distantly pinnately-bipinnately branched, pendulous, leaves obscurely dentate near apex, underleaves dentate on the truncate apices, stems rigid, with thick-walled outer cells similar in size to the inner cells, trigones with one concave side, perianth with about 10 smooth obtuse longitudinal cells
17.	Underleaves with widely spreading (often subulate) straight lobes making an angle of 45-180° with each other, small to minute delicate green plants, often epiphyllous, perianths of many species horned, leaves often with ocelli
17*.	Underleaves orbicular, obcordate, cordate or lunate, not subulate, the lobes more or less parallel or converging
18.	Underleaves usually with obtuse, broad lobes, leaf cells not papillate, innovations lejeuneoid
18*.	Underleaves usually with subulate, acuminate lobes (except <i>D. vandenberghenii</i> with obtuse lobes), leaf cells often papillate, innovations pycnolejeuneoid
19.	Red or dark brown plants with ocelli in the leaves, perianth with four horns at apex, medium-sized more or less robust plants, underleaves cordate or ovate, often large
19*.	Green plants, at least when fresh, ocelli present or absent, perianth never with four horns

20.	Delicate thread-like plants with only three medullary cells in transverse section of stem, leaves distant, lobule large, inflated, nearly equalling or exceeding in area the free part of the lobe, apical tooth long, curved <i>Microlejeunea</i>
20*.	Plants more robust, stem with more than three medullary cells in transverse section, lobule much smaller, apical tooth smaller, usually not curved 21
21.	Perianth strongly compressed, obcordate, without ventral or dorsal keels, borne on a very short lateral branch without any innovations below gynoecium  **Prionolejeunea**
21*.	Perianth not compressed or if compressed with dorsal and ventral keels, or with innovations below gynoecium
22.	Perianths in a row of (2-)3-6 on lateral branches, the innovations (1 per gynoecium) repeatedly fertile
22*.	Perianths single or maximally 2 in a row on lateral branches <i>Lejeunea</i>
Lepic	loziaceae
1.	Leaves divided almost to base or at least more than half of their length, with 1-4 filaments of uniseriate elongate cells at least near apex
1*.	Leaves either deeply lobed to more than half of their length, the lobes two or more cells wide over most of their length, or leaves entire or dentate at truncate apex
2.	Plants minute and delicate (stem 100 µm in diameter, leaves 500-700 µm long), leaves of 2 segments, underleaves absent or rudimentary
2*.	Plants larger, leaves of 2-4 segments, underleaves present
3.	Leaf lobes uniseriate throughout except sometimes for basal 1-2 cells, stem epidermis of 8-10 rows of pellucid thin-walled cortical cells which are much larger than inner cells, plants glistening
3*.	Leaf lobes 2 cells wide except for apical 1-2 cells, stem epidermis of 8 rows of thick-walled cells which are scarcely or not larger than the inner cells, plants not glistening

4.	Leaves 3-4(-5)-lobed, trigones not or hardly developed, branching pinnate or bipinnate
4*.	Leaves with truncate, shallowly 2-3-lobed or truncate apices or entire, trigones prominent, branching more or less dichotomously or shortly pinnate
Loph	ocoleaceae Bazzania
1.	Perianth laterally compressed, the ventral face narrow, plants ± brownish to fuscous pigmented
1*.	Perianth ± symmetrically trigonous, the angles often winged, plants lacking brownish to fuscous pigmentation
2.	Leaves moderately to deeply adaxially concave, usually entire, rounded, underleaves not as large as the stem
2*.	Leaves usually distinctly bilobed with acute lobes, sometimes irregularly dentate to retuse convex, rarely plane, the apical part often decurved or deflexed (in <i>C. concretus</i> ), underleaves larger than stem <i>Chiloscyphus</i>
Loph	oziaceae
1.	Underleaves large; leaves mostly 2-4 lobed, more than 5/6 the leaf length 2
1*.	Underleaves absent; leaves bilobed less than 5/6 the leaf length
2.	Leaves asymmetrically 3(-4)-lobed, obliquely inserted; leaf cells with large, bulging trigones
2*.	Leaves symmetrically 4-lobed, transversely inserted; leaf cells with indistinct trigones
3.	Leaves asymmetrically (2-)3-lobed
3*.	Leaves ± symmetrically bilobed
4.	Plants with Anomoclada-type filiform branches Andrewsianthus
4*.	Anomoclada-type branching absent
5.	Leaf insertion transverse (except decurrent part), plants usually brownish  Anastrophyllum
5*.	Leaf insertion oblique, succubous, plants usually green to yellowish green Lophozia

## 9.3. Leafy liverwort genera - Keys to Species in Rwanda

#### Acanthocoleus R.M.Schust.

Bull. Torrey Bot. Club 97: 339 (1970).

A pantropical genus with 7-8 species. Two species in Rwanda.

References: Kruijt (1988), Vanden Berghen (1978a).

# Acrolejeunea (Spruce) Schiffn.

In: Engl. & Prantl, Nat. Pflanzenfam. 1(3): 128 (1893).

A pantropical genus with 15 species with highest diversity in Tropical Asia. One species in Rwanda.

References: Gradstein (1975).

#### Adelanthus Mitt.

J. Proc. Linn. Soc. Bot. 7: 243 (1864).

Southern hemispheran genus of ca. 15 species. Two species in Rwanda.

### Amphicephalozia R.M.Schust.

Nova Hedwigia 22: 133 (1972).

Three species in Southern Chile (*A. amplexicaulis* R.M.Schust.), Madagascar (*A. geisslerae* Pócs & Váňa) and Rwanda (*A. africana* Váňa & Wigginton).

References: Váňa & Wigginton (2008).

### Anastrophyllum (Spruce) Steph.

Hedwigia 31: 139 (1893).

About 35 species worldwide. Two species in Rwanda.

References: Váňa (1993), Váňa & Watling (2004c).

- 1\*. Plants small to medium sized, dark reddish-brown or purple. Stems up to 0.5-4 cm long, creeping to erect. Leaves succubous, contiguous to imbricate, ± asymmetrically 2-lobed to 0.25-0.5 of their length, 0.6-0.8 x 0.6 mm, leaf lobes strongly incurved. Cells with wide trigones, 10-20 µm in diameter .....

  A. auritum

### Andrewsianthus R.M.Schust.

Rev. Bryol. Lichén. 30: 66 (1961)

A mainly austral genus with ca. 15 species. One species in Africa.

References: Váňa & Watling (2004c).

# Apomarsupella R.M. Schust.

J. Hattori Bot. Lab. 80: 79 (1996)

Three species. One species in Africa and Rwanda.

References: Váňa (1985, 1993), Váňa & Watling (2004b).

### Bazzania S. Grav

Nat. Arr. Brit. Pl. 1: 704 (1821).

Cosmopolitan genus with about 100 species mainly in the Northern Hemisphere and tropical mountains. Three species in Rwanda.

References: Jones (1975), Pócs (1994a).

...... B. decrescens ssp. decrescens

- 3. Leaves with a vitta of 2-4 rows of large rectangular cells extending nearly to leaf-apex, underleaves not much wider than stem, cell walls colourless .....

  B. nitida

  2\*

  Leaves lacking a vitta underleaves usually 2.5 x as wide as the stem cell.

Blepharostoma (Dumort. emend. Lindb.) Dumort.

Recueil Observ. Jungerm.: 18 (1835).

Three northern hemispheric species. One species in Rwanda.

References: Váňa et al. (1979), Fischer (1993c).

# Calypogeia Raddi

Mem. Soc. Ital. Sci. Modena 18: 31 (1818).

A cosmopolitan genus of ca. 90 species. Four species in Rwanda.

References: Bischler (1970), Jones (1976b), Fischer (1993c).

- 2. Underleaves 2-3 x as wide as the stem, always decurrent .... *C. bidentula*
- 3. Leaves triangular-ovate, narrowed gradually to apex, antical margin strongly arched proximally, nearly straight distally, oil bodies colourless ..... *C. fissa*

# Caudalejeunea (Steph.) Schiffn.

In: Engl. & Prantl, Nat. Pflanzenfam. 1 (3): 129 (1893).

A pantropical genus of about 15 species. Two species in Rwanda.

References: Vanden Berghen (1984a).

- 1\*. Distinct propaguliferous branches absent, all branches similar . C. lewallei

#### **Cephalojonesia** Grolle

In: Grolle & Vanden Berghen, Rev. Bryol. Lichén. 37: 763 (1970).

Genus with one species and two subspecies. One species in Rwanda. *Cephalojonesia incuba* Grolle & Vanden Berghen ssp. *incuba* is known from tropical Africa, ssp. *mexicana* Burghardt, Gradst. & Váňa from Mexico (Burghardt *et al.*, 2006).

References: Vanden Berghen (1972a), Jones (1987).

# Cephalozia (Dumort.) Dumort.

Recueil Observ. Jungerm. 18 (1835).

About 30-40 mainly northern hemisphere species. Three species in Rwanda.

References: Váňa (1988).

# Cephaloziella (Spruce) Schiffn.

In: Engl. & Prantl, Nat. Pflanzenfam. 1 (3): 98 (1893).

Cosmopolitan genus with about 40 species. Two species in Rwanda.

References: Wigginton (2004).

Hedwigia 31: 13, 16 (1892). References: Vanden Berghen (1951). Pantropical genus with about 30 species. One species in Rwanda. Cheilolejeunea (Spruce) Schiffn. In: Engl. & Prantl, Nat. Pflanzenfam. 1 (3): 121 (1893). Synonym: Leucolejeunea A. Evans, Torreya 7: 225 (1907). A pantropical genus with about 80 species. Seven species in Rwanda. References: Jones (1954a,b, 1985a, 1988), Pócs (1994b), Malombe (2009). 1. Leaf lobes usually ovate, strongly convex, apices sharply acute and recurved, underleaves bilobed up to 1/3 of their length, usually not exceeding 4 x the width of the stem (except reniform underleaves of C. omphalogastria) .... 2 1\*. Leaf lobes rounded to oblong, flat or shallowly convex, apices rounded, plane, hardly recurved, underleaves shortly bilobed to entire or retuse, reniform to orbicular 5 2. Lobule with apical tooth spiniform, unicellular, acute, free marginal cells usually up to 8, cell walls with distinct trigones, leaf lobes caducous, perianth 2\*. Lobule with apical tooth blunt or rounded, much reduced to multicellular. free marginal cells of ventral side usually up to 13-22, cell walls with trigones 3. Underleaves not exceeding 4 x the stem width, leaf lobe length and width 3\*. Underleaves at least 4 x the stem width, leaf lobe length and width ratio at least 1.3 or more 4 4. Leaf apex mucronate, underleaves reniform, 5-6 x as wide as the stem. Leaf apex acuminate to broadly rounded, underleaves rounded to obcordate, 4\*. 5. Lobule rectangular to oblong, usually more than 1/2 as long as the lobe, inflated, ventral free margin inrolled covering the apical tooth, oil bodies 1 Lobule ovate to triangular, usually up to 2/5 as long as the lobe, oil bodies 5\*. 

Ceratolejeunea (Spruce) J.B. Jack & Steph.

6. Underleaves shortly 2-lobed, apex subacute, truncate or shallowly retuse, 6\*. Underleaves entire, apex rounded, truncate or shallowly retuse, subacute, Chiloscyphus Corda Naturalientausch 12, Beitr. Naturg. 1: 651 (1829). Synonym: Lophocolea (Dumort.) Dumort., Recueil Observ. Jungerm.: 17 (1835). A genus with about 100-200 species, mainly in the tropics and the Southern Hemisphere. Five species in Rwanda. References: Jones (1953c), Grolle (1959), Arnell (1956), Fischer (1993c). 1. Leaves obtuse or retuse, the apical part often decurved or deflexed ......... C. concretus 1\*. 2. Leaves oblong or bilobed with apiculate lobes, opposite to subopposite, apex rounded to truncate or retuse, entire or with several cilia, underleaves 2\*. Leaves bilobed with more or less apiculate lobes, alternate, underleaves Leaves robust, bilobed, nearly rectangular, often 2-3 mm long, margin 3. Leaves smaller, 0.5-1.8 mm long, rounded to orbicular or trapezoidal, margin 3\*. 4. Minute plants, perianth cylindrical, shortly lobed, exposed surfaces of leaf 4\*. Plants without hairs on the leaf and perianth surface ....... 5

Small plants, leaves rarely more than 1 mm long, not very asymmetric, bilobed to not more than a sixth of their length, apiculi short .. *C. difformis* 

5.

5\*.

# Clasmatocolea Spruce

Trans. & Proc. Roy. Bot. Soc. Edinburgh 15: 440 (1885).

About 20 mostly Southern Hemisphere species. One species in Rwanda.

References: Grolle & Vanden Berghen (1970).

# Cololejeunea (Spruce) Schiffn.

In: Engl. & Prantl, Nat. Pflanzenfam. 1(3): 121 (1893).

Synonym: Aphanolejeunea A. Evans, Bull. Torrey Bot. Club 38: 272 (1911).

The genus *Aphanolejeunea*, accepted by Wigginton (2004) was not supported by molecular studies (Heinrichs *et al.*, 2005; Gradstein *et al.*, 2006; Wilson *et al.*, 2006). Subsequently Pócs & Bernecker (2009) transferred all former *Aphanolejeunea* taxa to *Cololejeunea*.

Cosmopolitan, with greatest diversity in montane rainforests, about 200 mainly epiphyllous species. 65 species in Africa and 31 in Rwanda.

References: Jones (1953a,b, 1954c), Vanden Berghen (1971, 1972b, 1977), Pócs (1975, 1984b, 1993), Tixier (1995).

- 1\*. Lobule usually small compared with the lobe, not exceeding half of lobe surface, reduced leaves absent or rare, innovations of the Lejeunea-type (with basal collar), small or medium-sized plants...... Cololejeunea s.str. 5

4.	Lobule tooth 2(-3)-celled, falcately curved, lobe apex tria apiculate, with entire or only slightly irregularly dentate conical protuberances only at keel or throughout dorsal even on lobule, lobule 55-63% of lobe length, 8-13 cells b	margin, lobe with lobe surface and road
4*.	Lobule tooth 1-2-celled, straight and sometimes acute triangular, margin crenulated by protruding cells, lobe econical or fingerlike mammillae, lobule 70-80% of lobe lebroad	venly covered by ength, 12-16 cells
5.	Hyaline margin present	6
5*.	Hyaline margin absent	8
6.	Hyaline margin long and conspicuous	distalopapillata
6*.	Hyaline margin short and reduced, only at apex of lobe	7
7.	Cells sometimes papillate at apex of lobe, pseudovitta short, at base of lobe, hyaline margin often reduced or ab	sent
7*.	Cells never papillate, vitta or pseudovitta absent, hyaline but always present	margin reduced,
8.	Central vitta or pseudovitta present	9
8*.	Central vitta or pseudovitta absent	13
9.	Pseudovitta long	C. platyneura
9*.	Pseudovitta short, more or less diffuse	10
10.	Perianth spherical	C. sphaerocarpa
10*.	Perianth ovoid	11
11.	Large inflated lobules and small reduced lobules present	.C. heterolobula
11*.	All lobules small and reduced	12
12.	Lobules triangular	C. obtusifolia
12*.	Lobules linear, rectangular	C. lobulilineata

13.	Leaves ovate-lanceolate, acuminate, lobules entirely reduced or well-developed
13*.	Leaves of variable shape, if ovate-lanceolate and acuminate, then lobules well developed
14.	Two innovations below perianth, plant thus with dichotomic branching pattern
14*.	Only one innovation below perianth15
15.	Lobules all reduced
15*.	Well developed lobules and reduced lobules present C. pseudopusilla
16.	Leaves broadly ovate to orbicular, obtuse C. minutissima
16*.	Leaves of variable shape, never orbicular
17.	Cells of lobe not or only slightly papillate
17*.	Cells of lobe papillate, at least the marginal cells
18.	Lobe elongate, lanceolate
18*.	Lobe rounded
19.	Lobe margin dentate
19*.	Lobe margin entire
20.	Cell walls very delicate
20*.	Cell walls normal
21.	Reduced lobules present
21*.	Reduced lobules absent
22.	Perianth with protruding cells at mouth, first tooth of lobule with 2 cells, hyaline papilla at base of apical tooth cell
22*.	Median tooth of lobule with 2 cells in a row and 3 cells at base, hyaline papilla at apex of apical tooth cell
23.	Hyaline papilla at apex of median lobule tooth
23*.	Hyaline papilla at proximal base of median lobule tooth

24.	Apical tooth of lobule prominent, with 4 cells	C. zenkeri
24*.	Apical tooth of lobule smaller, with only 1-2 cells, or indistinct,	
25.	Apical tooth distinct	C. fischeri
25*.	Apical tooth indistinct, hardly visible C. ps	eudoobliqua
26.	Medium-sized species, up to 1 mm large (including leaves)	
26*.	Small species, up to 0.5-0.7 mm large (including leaves)	27
27.	Median tooth of lobule arched	C. tenella¹
27*.	Median tooth of lobule different	28
28.	Lobe rounded	C. capuronii
28*.	Lobe acuminate	29
29.	Margin of lobule irregularly dentate C. moca	ambiquensis
29*.	Margin of lobule with not more than 1-2 regular teeth	30
30.	At least some lobules large, about 1/3 of the lobe	C. frahmii
30*.	All lobules small, consisting only of few cells and an obliquel tooth	
	ura (Dumort.) Dumort. ueil Observ. Jung.: 12 (1835).	
Panti	ropical genus with about 70 species. Five species in Rwanda.	
Refe	rences: Jones & Pócs (1987), Pócs (1991).	
1.	Leaf sac contracted at apex into a narrow horn, leaf cells with to very small or absent, intermediate thickenings absent	
1*.	Leaf sac rounded or conical, not forming a narrow horn, leaf with large trigones and intermediate thickenings	
2.	Leaf sac abruptly narrowed into a beak of c. 1/2 of total leaf le	
2*.	Leaf sac abruptly narrowed into a beak of 1/4 to 1/3 of total leaf	af length 3

Cololejeunea tenella has been recorded by Tixier (1995). I have not seen any specimen, and the record may be erroneous. C. tenella is thus omitted from the special part.

3. Each cell of lobe and perianth distinctly papillose, walls with large nodular 3\*. Cells of lobe and perianth not papillose, walls without trigones . C. calyptrifolia 4. Leaves 1.1-1.8 mm long, valve ovate, bordered by 15-18 hyaline cells, underleaves acute, lobes 5-8 cells wide at base, epiphyllous or epiphytic ......... 4\*. Leaves 1.6-2 mm long, valve ligulate, bordered by 27-30 hyaline cells, underleaves with acute lobes 10-12 cells wide at base, exclusively epiphytic on Cylindrocolea R.M.Schust. Bull. Natl. Sci. Mus. (Tokyo) 12: 666 (1969). Pantropical genus with about 12 species from lower to medium altitudes. Two species in Rwanda. References: Jones (1960), Arnell (1963), Váňa (1993). 1\*. Leaves imbricate or spreading; perianth not contracted to the entire and lobed Diplasiolejeunea (Spruce) Schiffn. In: Engl. & Prantl, Nat. Pflanzenfam. 1(3): 118, 121 (1893). Pantropical genus with about 65-70 species. Nine species in Rwanda. References: Vanden Berghen (1960, 1977), Pócs (1993, 1994a), Tixier (1995). 1. Lobes of underleaves obtuse or subobtuse at apex, 6-12 cells wide at base . 2 1\*. Lobes of underleaves acuminate or acute at apex, 2-10 cells wide at base ... 5 2. Leaf-lobe with large basal ocellus, stem with leaves 1,2-1,5 mm wide ..... ......D. deslooveri 2\*. 3. Stem with leaves 1.3-1.5 mm wide, leaves with propagules different from 3\*. Stem with leaves 1.5-2.2 mm wide, leaves with propagules absent or similar to remaining leaves, lobe sometimes involute at apex but never cylindrically 

- 6. Leaf lobes with isolated or grouped laminal ocelli, 1(-3) basal ocelli present ......

  D. kraussiana
- 6\*. Leaf-lobes without laminal ocelli, 1-5 isolated or grouped basal ocelli present .. 7
- 7\*. Margin of lobe sometimes obtusely and irregularly paucidentate, crenulated, median tooth of lobule with 2-3 cells, keels of perianth distally prolonged into a short conical horn acuminate at apex, sometimes paucidentate ..... **D. cornuta**

# Diplophyllum (Dumort.) Dumort.

Recueil Observ. Jungerm.: 15 (1835) nom. cons.

A genus of ca. 20 species in the Northern Hemisphere and tropical mountains. One species in Rwanda.

### Drepanolejeunea (Spruce) Schiffn.

In: Engl. & Prantl, Nat. Pflanzenfam. 1(3): 119, 126 (1893).

A pantropical genus of about 100 species. Six species in Rwanda.

References: Vanden Berghen (1961, 1977), Tixier (1995), Buchbender & Fischer (2004).

2.	Cells of lobe papillose on dorsal side
2*.	Cells of lobe not papillose on dorsal side
3.	Apex of lobe obtuse, underleaves usually ending in 2 adjacent cells, female bracts entire or only slightly dentate
3*.	Apex of lobe acuminate, underleaves ending with one single cell, female bracts distinctly dentate
4.	Lobe entire-sinuate, perianth with smooth keels D. deslooveri
4*.	Lobe dentate, perianth with distinct horns on keel 5
5.	Lobe with distinct tooth at outer margin at level of lobule apex
	D. ruandensis
5*.	Lobe without distinct tooth at outer margin
	<b>ania</b> Raddi ermanniografia Etrusca: 9 (1818).
	nopolitan with diversity centres in the tropics, about 200-300 species, 14 es in Rwanda.
Refer	rences: Vanden Berghen (1976a), Fischer (1993c).
1.	Lobules inflated throughout, the dorsal and ventral faces approximately equal in area, lobule connected to the lobe by a short fold at almost right angles to the stem
1*.	Lobules inflated in the upper part only, the dorsal faces much larger than the ventral faces, with a large, flat region connected to the lobe by an arched fold, whose outer portions are subparallel to the stem (Subgenus Chonanthelia)
2.	Inflated lobules cylindrical, distinctly longer than broad (usually 1.5-3 x as long as broad (Subgenus <i>Frullania</i> )
2*.	Inflated lobules caplike, very short and broad-cylindrical, often compressed at mouth, about as broad as long (lobules sometimes explanate and lanceolate) (Subgenus <i>Trachycolea</i> )
3.	Lobules oblique in position to stem, forming with stem an angle between (20) 30-45°, in upper branches up to 60-90° <i>F. lindenbergii</i>
3*.	Lobules arranged parallel to stem or forming with stem an angle less than 30°, sometimes apex of lobule directed towards stem in branches 4

4.	Leaf lobes acuminate or apiculate 5
4*.	Leaf lobes ± rounded-obtuse
5.	Gynoecia at end of stem or prolonged branch, 1(-2) innovations, dorsal base of leaf lobe appendiculate, convex or truncate
5*.	Gynoecia at end of short lateral branches, generally without innovations, dorsal base of leaf lobe convex or appendiculate
6.	Dorsal base of leaf lobe distinctly convex, underleaves 3-5 x as large as the stem, frequently with decurved margins <i>F. schimperi</i>
6*.	Dorsal base of leaf lobe truncate or slightly convex, underleaves 2-3 x as large as the stem, with plane margins <i>F. apicalis</i>
7.	Primary branch appendage (hemiphyll) oval, not bilobed, leaf lobe apex generally exposed, lobe and lobule of female bracts ± entire, dioicous species
7*.	Primary branch appendage bilobed, leaf lobe apex generally involute, lobe and lobule of female bracts densely laciniate or dentate <i>F. serrata</i>
8.	Gynoeceum at apex of a short lateral branch, without innovations, monoicous
8*.	Gynoeceum at apex of an elongated branch, with 1(-2) innovations, dioicous
9.	Perianth with 2-3(-5) ventral keels
9*.	Perianth 3-carinate, with 1 ventral keel, rough with short processes 11
10.	Plants with abundant propagules developing from the marginal cells, stylus small, lanceolate to ligulate, 2-3 cells wide at base <i>F. obscurifolia</i>
10*.	Plants usually lacking propagules, stylus large, ligulate, 3-6 cells wide at base <i>F. socotrana</i>
11.	Mid-leaf cells more than 30 $\mu$ m long, robust plants, not squarrose in wet state, main shoots (1.3-)2-2.5(-2.8) mm wide, leaf lobule with an $\pm$ apiculate rostrum, underleaves with cordate base, perianth smooth <i>F. caffraria</i>
11*.	Mid-leaf cells less than 30 μm long, less robust plants, main shoots (0.7-) 0.85-1.8(-2) mm wide

#### Frullanoides Raddi

Critt. Bras.: 13 (1822).

A genus with 7 species mainly in the Neotropics. One species in Rwanda.

References: van Slageren (1985).

# Gongylanthus Nees

Naturgesch. Eur. Leberm. 2: 405 (1836).

Five species, mainly Southern hemispheran. One species in Rwanda.

References: Jones (1964).

#### Gottschea Nees ex Mont.

Ann. Sci. Nat., Bot., ser. 2, 19: 245 (1843)

19 species mainly in the Palaeotropics. One species in Rwanda.

References: Jones (1976a).

### **Gymnomitrium** Corda

In: Opiz, Beitr. Naturk. 1: 651 (1829).

About 15 species mainly in the Northern Hemisphere in dry, acidic montane habitats. One species in Rwanda.

References: Váňa & Watling (2004c).

#### **Haplomitrium** Nees

Naturg. Europ. Leberm. 1: 109 (1833) nom. cons.

Seven species in the Holarctic and tropical mountains, two species in Africa. One species in Rwanda.

References: Grolle (1993).

# Harpalejeunea (Spruce) Schiffn.

In: Engl. & Prantl, Nat. Pflanzenfam. 1(3): 119, 126 (1893).

Pantropical genus with about 20 species, mainly in the neotropics (10-15 species). One species in Rwanda.

References: Tixier (1995), Buchbender & Fischer (2004).

#### *Herbertus* S.F. Gray

Nat. Arr. Brit. Pl. 1: 705 (1821).

About 40-50 species, widely distributed in the northern hemisphere and on tropical mountains. Two species in Rwanda.

References: Hodgetts (2008).

#### Isotachis Mitt.

In: Hooker, Fl. Nov.-Zel. 2: 148 (1854).

A Southern Hemisphere genus with ca. 15 species. In Rwanda only one species recognized.

References: Váňa (1982), Fischer (1993c).

### Jamesoniella (Spruce) Carring

In: Lees, London Catal. Brit. Moss. Hepat., ed. 2: 25 (1881).

14 species worldwide. One species in Rwanda.

References: Grolle (1970).

#### Kurzia G. Martens

Flora 53: 417 (1870).

Cosmopolitan genus with about 30 species mainly in the Northern Hemisphere and in tropical mountains. Two species in Rwanda.

References: Arnell (1963), Pócs (1984a).

# **Lejeunea** Libert

Annales Gén. Phys. Bruxelles 6: 372 (1820).

Mainly warm-temperate and pantropical, comprising about 100-150 species. 15 species in Rwanda.

References: Jones (1967, 1968, 1969, 1972, 1974a,b, 1985a,b, 1989), Pócs (1993, 1994a), Vanden Berghen (1961).

(1000,	100-ta), validen Beighen (1001).
	Leaf apex pointed to acuminate, perianths not compressed, with 5 equal keels
1*. L	Leaf apex rounded, perianths variable, compressed or not
c	Plants dioicous, usually elongate, little branched and free hanging, cell walls often thickened, with large nodulose trigones and intermediate thickenings
	Plants monoicous, prostrate, richly branched, cell walls thin, trigones and intermediate thickenings small or absent
	Underleaves large, 3-5 x as wide as the stem, 2-lobed to 0.2 of their length, with a wide sinus, lobes of female bracts and bracteoles dentate
	Underleaves smaller, 2-3.5 x as wide as the stem, 2-lobed to 0.5 of their ength, lobes of female bracts and bracteoles entire
V	Perianth keels abruptly expanded distally, forming widely spreading inflated wings, perianths on short lateral branches, with a short sterile or male innovation
	Perianth keels shallow, gradually expanded distally, not forming inflated wings, perianths on short innovations which usually bears other gynoecia  Taxilejeunea
5. F	Plants autoicous6
5*. F	Plants dioicous
	Perianths without keels, leaves large, rounded at apex, up to 0.35-0.48 mm ong, cell walls thin, without or with very small trigones
6*. F	Perianths at least with 2 lateral and 2 ventral keels or with 5 keels

7.	Perianths compressed, cells thin walled, with trigones small or lacking
7*.	Perianths terete or slightly compressed, with 4 equal keels (2 lateral, 2 ventral) or with 5 keels, the dorsal keel smaller than the other 4, cells with or without trigones
8.	Leaf cell walls with large trigones and intermediate thickenings, underleaves large, ovate or cordate-ovate, 2-4 x as wide as the stem, sinus narrow perianth with dorsal keel weaker than the others or lacking
8*.	Leaf cell walls with small or absent trigones or intermediate thickenings, or if trigones present then intervening walls thin, underleaves rounded or very small, 2-6 x as wide as stem, sinus wide, perianths with 5 equal keels 10
9.	Leaves spreading from stem nearly at right angle, underleaves truncate at base, plants with creeping stems
9*.	Leaves erecto-patent, spreading from stem at more narrower angle (ofter 45-55°), underleaves distinctly cordate at base, stems erect and irregularly pinnate
10.	Underleaves 3-6 x as wide as the stem, insertion strongly arched, usually epiphytic on tree ferns
10*.	Underleaves 2.5-3.5(-4) x as wide as the stem, insertion nearly straight usually epiphytic on various species
11.	Ventral margin of leaf forming deep sinus (-90°) with strongly arched keel perianth tuberculate or irregularly dentate, sometimes with 2-3-celled processes
11*.	Ventral margin of leaf ± in line with, or making a wide sinus with gently archeokeel, perianth keels usually smooth
12.	Plants small or delicate, leaf cells with sharply defined medium-sized or smal trigones, or trigones absent, underleaves $1.5-2.5~x$ as wide as the stem . $13$
12*.	Plants robust, leaf cells with large trigones and intermediate thickenings underleaves 3-5 x as wide as the stem
13.	Underleaves very small, to 1.5 x as wide as the stem, thin-textured and often imperfect, deeply 2-lobed with narrow lobes, antical base of lobe not crossing or scarcely crossing the midline of stem
13*.	Underleaves larger, usually more than 1.5 x as wide as the stem, 2-lobed to 0.5 x of their length, antical base of lobe distinctly crossing the midline of stem

- 14\*. Leaf lobes never caducous, approximate to distant, underleaves usually 2-2.5 x as wide as the stem, oval, slightly longer than wide ..... *L. helenae*

# Lepidozia (Dumort.) Dumort.

Recueil Observ. Jungerm.: 19 (1835).

Cosmopolitan genus with about 75 species mainly in the Northern Hemisphere and in tropical mountains. Five species in Rwanda.

References: Pócs (1984a, 1993).

- 4. Leaves distant to contiguous, concave, turned inwards towards the stem, shoot threadlike, cells with small trigones at least in the lobes, angle of branches about 60° to the stem, usually yellowish- to olivaceous green plants, underleaves round in outline, widest at their middle, usually much wider than the stem, the sinus between the underleaf lobes usually V-shaped ....

  L. stuhlmannii

### Leptoscyphus Mitt.

J. Bot. Kew Gard. Misc. 3: 358 (1851).

A genus with 18 to 20 species mainly in the Southern Hemisphere. Three species in Rwanda.

References: Arnell (1956), Jones (1953c), Grolle (1962), Fischer (1993c).

- 1\*. Leaves mostly or all with entire margin, rarely some leaves with one or two spines, leaves ± assymetric, perianth and involucral leaves not vesicarious

#### Lethocolea Mitt.

In: Hooker, Handb. New Zeal. Fl.: 751 (1867).

Southern-temperate genus with ca. five to six species. In Rwanda one species.

## Lopholejeunea (Spruce) Schiffn.

In: Engl. & Prantl, Nat. Pflanzenfam. 1(3): 129 (1893).

Pantropical genus of 40 species, 19 species present in Africa and Madagascar. Three species in Rwanda.

References: Vanden Berghen (1984b), Tixier (1995).

- 1. Leaves with obtuse lobe, often apiculate at incurved apex ..... *L. nigricans*

- 3. Perianth entirely or nearly entirely covered by female bracts .. *L. subfusca*

## Lophozia (Dumort.) Dumort.

Recueil d'observ. Jung.: 17 (1835).

Cosmopolitan genus with 50-60 species, mainly in the holarctic and few in tropical mountains. One species in Rwanda.

References: Váňa & Watling (2004c).

#### *Marchesinia* S. Gray

Nat. Arr. Brit. Pl. 1: 679 (1821).

A genus with 5 species from Atlantic Europe to Africa and South America. Two species in Rwanda.

References: Jones (1970), Vanden Berghen (1976b).

- 1. Lobule with apical tooth and 2(-3) supplementary teeth ..... *M. deslooveri*

# Marsupella Dumort.

Com. bot.: 114 (1823).

About 45 species mainly in the northern hemisphere or in the tropics at high elevations. Two species in Rwanda.

References: Váňa (1985, 1993), Váňa & Watling (2004b).

# *Microlejeunea* Steph.

Hedwigia 27: 61 (1888).

Pantropical and warm-temperate genus with 20-30 species, one species extending into northern hemisphere. Three species in Rwanda.

References: Jones (1969), Vanden Berghen (1965, 1977), Pócs (1993, 2002).

- 2. Innovations below gynoecium simple, hyaline papilla entally proximal to apical tooth of lobule, ocelli in leaf lobe 1-2(-4) in a line . *M. kamerunensis*

#### **Mastigophora** Nees

Naturg. Europ. Leberm. 3: 89 (1838).

Disjunct genus with about 10 species, mainly in the Southern Hemisphere, one species extending to atlantic Europe. One species in Rwanda.

### **Mnioloma** Herzog

Ann. Bryol. 3: 119 (1930)

A mostly neotropical genus with about 10 species. Only one species (*M. fuscum*) in Africa and Rwanda.

References: Bischler (1970), Jones (1976b).

# Notoscyphus Mitt.

FI. Vit.: 407 (1873).

About five species in Asia and Africa. One species in Rwanda.

## Odontolejeunea (Spruce) Schiffn.

In: Engl. & Prantl, Nat. Pflanzenfam. 1 (3): 127 (1893).

Three species, two of them restricted to the Neotropics. One species in Rwanda.

# Omphalanthus Lindenb. & Nees

In: Gottsche et al., Syn. Hep.: 303 (1845).

Synonym: Evansiolejeunea Vanden Berghen, Rev. Bryol. Lichén. 17: 87 (1948).

Small genus with 4-5 species in the neotropics. One species known from the Albertine Rift region.

References: Vanden Berghen (1948b).

# Plagiochila (Dumort.) Dumort.

Recueil Observ. Jung.: 14 (1835).

The largest genus of liverworts with about 400 species worldwide. In Rwanda 13 species.

References: Jones (1962), Vandenberghen (1981), Pócs (1993).

4.	Shoots to 3.5 mm wide, rigid, normally ciliate-dentate, postical base shortly decurrent
4*.	Shoots up to 7-9 mm wide, very large, leaf apex closely and finely dentate postical base longly decurrent in a broad wing
5.	Leaves narrowly oval or oblong, more than 2 x as long as wide, usually widest near middle, approximate to distant, spreading at $50^{\circ}-80^{\circ}$ , shortly decurrent antically, cell walls strongly and equally thickened <b>P. pectinata</b>
5*.	Leaves oval, obovate or ovate, apex broad, obtuse, rarely more than 1.5 as long as wide, antical bases of leaves scarcely decurrent, cell walls with nodular trigones
6.	Leaf-insertion very oblique, mostly on the flank of the stems, not reaching the midline on the antical face, apex broadly rounded, leaf cuneate at base the postical base diverging widely, antical margin of leaf only weakly convex leaves shortly and closely serrate or almost entire, never caducous, cel walls thin, trigones small
6*.	Leaf-insertion nearly transverse, leaves triangular-ovate, widest below middle, distantly spinose-dentate, rather longly decurrent, with numerous microphyllous flagellae with caducous leaves, cell walls with large nodula trigones
7.	Dorsal leaf base decurrent in a broad wing inserted very close to and paralle to the midline of stem, thus concealing all or most of them dorsally, ventra base of leaf decurrent as long, often undulate wing, plants robust
7*.	Dorsal leaf base longly or shortly decurrent, inserted obliquely to axis o stem, thus leaving most of stem exposed dorsally
8.	Plants forming pendant brackets up to 12 cm long, margin sharply dentate cell wall trigones not nodulose
8*.	Plants 6-8 cm long, often pendulous, teeth irregular, cell wall trigones nodulose
9.	Leaves ligulate, oblong or oval, fronds pinnately branched, dorsal leaf base rather longly but narrowly decurrent
9*.	Leaves triangular-oval or triangular-ovate
10.	Leaves usually with teeth on ventral margin, longitudinal and transverse cel walls equally thickened
10*.	Leaves usually lacking teeth on ventral margin, cells elongate, usually with longitudinal walls thicker than transverse walls

- 12\*. Leaves large, usually 2-3.5 mm long, teeth on margin spiniform . P. kiaerii

#### Plicanthus R.M. Schust.

Nova Hedwigia 74: 492 (2002).

Synonym: Chandonanthus Mitt., in Hook., Hdb. N.Z. Flora 2: 750 (1867) p.p.

5 species, from Indomalaysia to Japan, New Guinea, New Caledonia, British Columbia and Africa. Two species in Rwanda.

References: Vanden Berghen (1965), Váňa (1993), Váňa & Watling (2004c).

#### Porella L.

Sp. Pl., ed. 1: 1106 (1753).

About 50-60 species worldwide. Two species in Rwanda.

References: Jones (1963), Fischer (1993c).

### Prionolejeunea (Spruce) Schiffn.

In: Engl. & Prantl, Nat. Pflanzenfam. 1(3): 118, 127 (1893).

A genus of 10-20 species with highest diversity in the Neotropics. One species in Rwanda.

# Ptychanthus Nees

Naturg. Europ. Leberm. 3: 211 (1838).

Two species in the tropics of the Old World. One in Africa and Rwanda.

# Radula Dumort.

Commentat. Bot.: 112 (1822).

About 200 species worldwide. Eight species in Rwanda.

References: Jones (1977), Yamada (1993).

1.	Leaf-lobes with gemmae on margins
1*.	Leaf-lobes without gemmae on margins
2.	Funnel-shaped gemmae occurring on dorsal margins of leaf lobes; leaf-lobules covering the stem for 1/4-1/3 of the stem-width
2*.	Discoid gemmae occurring on dorsal margins of leaf-lobes; leaf-lobules extending far beyond the farther edge of the stem
3.	Leaf-lobules with auriculate or volute base
3*.	Leaf-lobules without auriculate or volute base
4.	Leaf-lobules transverse wide rectangular with volute base R. voluta
4*.	Leaf-lobules with auriculate base
5.	Leaf-lobules elliptical or bluntly triangular with strongly auriculate base; keels very short and sinuate; gynoecia terminal on short gynoecial branches  R. boryana
5*.	Leaf-lobules subquadrate with auriculate base; keels long and substraight or somewhat sinuate; gynoecia terminal on long ordinary branches and stems
6.	Leaf-lobules with reflexed apical or adaxial margins
6*.	Leaf-lobules without reflexed margins R. ankefinensis
7.	Leaf-lobules covering the stem for 4/5-1/2 of the stem-width and with reflexed adaxial margins; cells of stem thin-walled with minute trigones  **R. comorensis**
7*.	Leaf-lobules extending far beyond the farther edge of the stem and with reflexed apical margins; cells of stem thick-walled with large trigones

# Schiffneriolejeunea Verdoorn

Ann. Bryol. 6: 89 (1933).

Pantropical genus with 14 species. Two species in Rwanda.

References: Gradstein & Vanden Berghen (1985), Vanden Berghen (1976b), Pócs (1993).

- 1. Perianth without keels or only slightly keeled in apical part, rostrum well developed, leaf-lobe obtuse, base of underleaves auriculate .. **S. pappeana**
- 1\*. Perianth with 3 distinct keels in upper third, rostrum very small or absent, leaf-lobe apiculate, base of underleaves not auriculate ..... **S. altimontana**

#### Solenostoma Mitt.

J. Linn. Soc. Bot. 8: 51 (1865).

Synonym: Jungermannia L., Sp. Pl. 1: 1131 (1753), emend. Dumort., Recueil Observ. Jungerm.: 16 (1835) p.p.

Solenostoma has usually been considered a subgenus of *Jungermannia* but recent molecular studies (Hentschel *et al.*, 2007) showed that it represents a genus of its own.

About 108 species, nearly cosmopolitan. Three species in Rwanda.

References: Váňa (1974), Váňa (1993).

#### Syzygiella Spruce

J. Bot. 14 (new ser. 5): 234 (1876).

A tropical-montane genus with about 20 species, 16 of them in the Neotropics. Two species in Rwanda.

References: Váňa (1985).

- 1. Leaves contiguous to imbricate, obliquely spreading, triangular-ovate ......

  S. geminifolia

# Taxilejeunea (Spruce) Schiffn.

In: Engl. & Prantl, Nat. Pflanzenfam. 1(3): 118, 125 (1893).

Mostly neotropical genus with 20-30 species. Two species in Rwanda.

References: Jones (1967, 1976b), Tixier (1995).

## Telaranea Spruce ex Schiffn.

In: Engl. & Prantl, Nat. Pflanzenfam. 1(3): 103 (1895).

Synonym: Arachniopsis Spruce, On Cephalozia: 844 (1882).

A mainly southern-temperate genus with 98 species with one species (*T. europaea* J.J.Engel & G.L.S.Merr.) extending to atlantic Europe. Three species in Rwanda.

References: Fischer (1993c), Engel & Merrill (2004).

- 1. Plants minute and delicate (stem 100  $\mu$ m in diameter, leaves 500-700  $\mu$ m long), leaves of 2 lobes, underleaves absent or rudimentary ... *T. coactilis*

- 2\*. Leaves usually 3(-4)-lobed, lobes at base up to four cells large ... *T. trifida*

## Tetralophozia (R.M. Schust.) Schljak.

Novit. Syst. Pl. Non Vasc. 13: 227 (1976).

Three to four species, arctic-alpine in Northern Hemisphere, Himalaya to Japan, East Africa. One species in Rwanda.

References: Váňa (1993), Váňa & Watling (2004c).

## Tritomaria Schiffn. ex Loeske

Hedwigia 49: 13 (1909).

About 7 species mainly in Northern Hemisphere and tropical mountains. One species in Rwanda.

References: Váňa (1993), Váňa & Watling (2004c).

# Tylimanthus Mitt.

In: Hooker, Handb. N. Zealand Fl.: 751 (1867).

About 2-3 species mainly in tropical mountains. In Rwanda one species.

References: Jones (1980), Burghardt & Gradstein (2008).

9.4.	Thallose liverworts – Key to Families and Genera in Rwanda
1.	Thallus several cells thick over most of transverse section
1*.	Thallus one layer of cells thick, a pluristratose midrib clearly differentiated, thallus either dichotomously branched or dendroid, ressembling a filmy fern ( <i>Hymenophyllum</i> )
2.	Thallus solid, lacking air chambers and pores
2*.	Thallus with cavities (air chambers) and compound pores, or upper part formed by closely packed parallel vertical filaments
3.	Thallus large, 8-10 mm wide x 40-100 mm long, female inflorescences stalked
3*.	Thallus smaller, female inflorescence not stalked, sporangium on short seta, which elongates shortly before dehiscence, capsule opening with four valves, midrib poorly differentiated, thallus usually pinnately to bipinnately or palmately branched (except in <i>Aneura pseudopinguis</i> ), male and female inflorescences on very short lateral branches
4.	Upper stratum of thallus formed by closely packed parallel vertical filaments, sporangium spherical, embedded in the thallus, thallus star-like
4*.	Upper stratum of thallus with air chambers or air chambers throughout $\dots  5$
5.	Pores of air chambers in upper epidermis minute or absent, sporangium spherical, embedded in the thallus causing a bulging of dorsal surface, sometimes upper epidermis disintegrating and appearing spongy, aquatic plants or plants of humid habitats
5*.	Pores of air chambers in upper epidermis conspicuous and easily observable

6.	Pores barrel-shaped in transverse section, polygonal markings on upper thallus surface, gemmae in cup-like involucres (gemma-cup), male receptacle stalked, female receptacle stalked, deeply lobed
6*.	Pores not barrel-shaped in transverse section
7.	Gemmae in half-lunulate gemma-cups on upper thallus surface, thallus with polygonal markings, cells of upper epidermis collenchymatous
7*.	Gemmae absent
8.	Thalli large, bluish-green, carpocephala dorsal on thallus, away from apex stalk very short, without rhizoidal furrow
8*.	Thalli smaller, often thin and delicate, never bluish-green, carpocephala or long or short stalk arising from apical notch of thallus or bifurcations 9
9.	Thallus delicate, translucent, differentiated into midrb and thin wings margins green below, ventral scales small and reduced, air chambers without filaments, plants of rainforests
9*.	Thallus delicate or firm, not differentiated into midrib and thin wings, ventra scales well-developed, air chambers with or without filaments, plants or montane to subalpine humid or dry habitats
10.	Air chambers without filaments, sporangium surrounded by a conspicuous cage-like pseudoperianth of converging hyaline laciniae, plants of humid montane to subalpine habitats
10*.	Air chambers with numerous short green filaments lining their floors, plants of dry habitats
11.	Plants large, 5-10 mm wide, upper surface of thallus smooth, epiderma cells with nodular thickenings
11*.	Plants small, less than 5 mm wide
12.	Air chambers not doomed, thallus with upper surface smooth Mannia
12*.	Air chambers strongly doomed, upper surface of thallus thus covered with pustules and "volcano-like" protuberances, each with a large pore at apex cell walls thin

13.	wide, with distinct midrib up to 120 µm wide, formed of 2-4 rows of large cortical cells on dorsal side and 2-6 rows of similar cells on ventral side and 3-7 medullary cells, mainly epiphytic
13*.	Inflorescence on upper surface of thallus, midrib 300-600 µm wide, of 10-15 cell layers in transverse section, tapering gradually into unistratose wings  Simple thalloid liverworts Pallaviciniaceae
9.5.	Families of Thallose liverworts with ≥ two genera in Rwanda – Keys to Genera in Rwanda
Aneu	ıraceae
1.	Thallus prostrate, simple or scarcely branched, margins undulate or crisped, oil bodies more than 6 per cell, male branches with antheridia in 2-6 rows  Aneura
1*.	Thallus prostrate or erect, irregularly or regularly pinnate, margins flat or somewhat undulate, oil bodies up to 5 per cell, male branches with antheridia always in 2 rows
Palla	viciniaceae
1.	Thallus erect from a prostrate rhizome
1*.	Thallus prostrate or slightly ascending, not erect
2.	Archegonia surrounded by a ring of scales forming a cup-like involucre, after fertilization a tubular pseudoperianth several times longer than the involucre developing from within the involucre, thallus margin dentate-spinose
2*.	Archegonia with a small scale inserted behind them, cup-like involucre and pseudoperianth lacking, thallus margin entire or dentate <b>Symphyogyna</b>
3.	Thallus margin with scattered slime hairs 2-4 cells long, midrib with one central strand, archegonia surrounded by a ring of scales forming a cup-like involucre, after fertilization a tubular pseudoperianth several times longer than the involucre developing from within the involucres
3*.	Thallus margins without slime hairs (except <i>S. volkensii</i> with slime hairs disintegrating soon), midrib with 1-3 central strands, archegonia with a small scale inserted behind them, cup-like involucre and pseudoperianth lacking

### Ricciaceae

- 9.6. Thallose liverwort genera Keys to Species in Rwanda

Aneura Dumort.

Commentat. Bot.: 115 (1822).

About 10 species worldwide. Two species in Rwanda.

References: Jones (1956), Meenks & Pócs (1985), Perold (2001).

### Asterella P. Beauv.

Dict. Sci. Nat. 3: 257 (1805).

About 60 species worldwide. Two species in Rwanda.

References: Bischler-Causse & Long (1993), Long (2006).

- 1\*. Carpocephala above with small and not protruding pores ..... A. abyssinica

# Cyathodium Kunze

In: Lehmann, Nov. Stirp. Pug. 6: 17 (1834)

Pantropical genus with about 14 species. One species in Rwanda.

References: Jones (1952).

### **Dumortiera** Nees

In: Reinw., Blume & Nees, Nova Acta Phys.-Med. Acad. Caes. Leop.-Carol. Nat. Cur. 12: 410 (1824).

Widespread tropical and warm-temperate genus with one or two species. One species in Rwanda.

References: Fischer (1993c).

#### Exormotheca Mitt.

In: Godman, Nat. Hist. Azor. West. Isl.: 326 (1870).

Three species in Africa in dry areas, mainly South-Eastern and South Africa. One species in Rwanda.

## Fossombronia Raddi

Atti Soc. Sci. Modena 18: 40 (1818).

About 25 species, cosmopolitan. Three species in Rwanda.

References: Perold (1998).

- 2. Stems 0.3-1 cm long, plants solitary or gregarious but not forming dense mats, leaves entire to lobed, crisped towards apex, paroicous, spores with lamellae ... *F. pusilla*
- 2\*. Stems up to 2 cm long, forming dense mats, leaves irregular rectangular, not crisped towards apex, dioicous, plants predominantly male, spores with ridges, loops or rarely reticulate, distal face with up to 13 areolae ....... *F. rwandaensis*

#### Jensenia Lindb.

Notiser Sällsk. Fauna Fl. Fenn. Förh. 9: 13 (1867).

Tropical and Southern-Temperate genus with about 10 species. One species in Rwanda.

References: Grolle (1993).

## Lunularia Adans.

Fam. Pl. 2: 15 (1763).

Monotypic genus.

## Marchantia L.

Sp. Pl., ed. 1: 1137 (1753)

About 50 species worldwide. Three species in Rwanda.

References: Vanden Berghen (1954), Bischler-Causse (1993), Bischler-Causse & Long (1993).

- 3\*. Thallus c. 6-10 mm wide, dorsal side without dark median band, median scale appendage large, cupule margins with cilia up to 6 cells long, female receptacle shallowly dissected into broad lobes, margins of involucres ciliate. *M. pappeana*

## *Metzgeria* Raddi

Mem. Soc. ital. Sci. Modena 18: 45 (1820).

Cosmopolitan, about 100 species worldwide. Five species in Rwanda.

References: Vanden Berghen (1948a), Pócs (1993), So (2004).

3.	Marginal hairs of thallus almost all single, rarely paired hairs present	
3*.	Marginal hairs of thallus often paired	
4.	Marginal hairs of thallus straight or weakly curved	
4*.	Marginal hairs of thallus distinctly curved or falcate, usually geminate  M. leptoneura	
Pallavicinia S. Gray Nat. Arr. Brit. Pl. 1: 775 (1821), nom. cons.		
About	10 species worldwide. One species in Rwanda.	
Refer	ences: Grolle (1993).	
	<b>ardia</b> S. Gray Arr. Brit. Pl. 1: 679, 683 (1821).	
About	100 species worldwide. Five species in Rwanda.	
	ences: Jones (1956), Meenks & Pócs (1985), Müller <i>et al.</i> (2000), Perold , 2002, 2003).	
1.	Plants large, relatively robust, 15-40 mm long, not growing closely attached to the substrate, main axis or main branches 0.8-1.4 mm wide, thalli pinnate to bipinnate, thallus apices deeply dissected, main axis distinctly winged <i>R. longispica</i>	
1*.	Plants small, relatively slender, 6-20 mm long, growing closely attached to the substrate, main axis or main branches 0.15-0.9 mm wide, thalli palmate to pinnate or irregularly branched	
2.	Thalli not winged or sometimes with 1 cell-wide wing of elongated cells, often lunate in cross-section, apices of branches usually gemmiferous  R. spec.	
2*.	Thalli at least along the branches with an unistratose 3-6 cells wide wing 3	
3.	Main axis not or only slightly winged, the wing cells of branches equal in size, branches tongue-like, palmate and often ending bifurcate	
O*		
3*.	Main distinctly winged, the margin cells of wing distinctly smaller than the other cells branching pinnate, never bifurcate	

## Riccia L.

5\*.

Spec. Pl., ed. 1: 1138 (1753).

About 150 species worldwide, mainly in drier tropical to temperate regions. Nine species in Rwanda.

References: Jones (1957), Fischer (1993d, 1995), Perold (1986, 1990, 1992, 1993, 1995).

1.	Assimilative tissue composed of cell-pillars surrounded of very narrow interstitial air spaces. Frequently in dry habitats (Subgenus <i>Riccia</i> ) 2
1*.	Assimilative tissue composed of $\pm$ large air-chambers, epidermis smooth or with age cavernous. Frequently in wet habitats or aquatic (Subgenus <i>Ricciella</i> )
2.	Margin of thallus with long hyaline cilia
2*.	Thallus margin and sporangia without cilia
3.	Thallus branches 5 x 1-1.5 mm, margin of thallus with long hyaline cilia and a few shorter cilia on upper surface of thallus above sporangia, cilia never arching and channelled. Spores triangular-globose, 100-120 µm in diameter
3*.	Thallus branches 1-3 x 0.6-0.8 mm, margin of thallus with long hyaline cilia in several rows, crowded at apex, cilia arched and channelled. Spores triangular-globose, 80-92 $\mu$ m in diameter
4.	Ventral scales prominent, black, greatly exceeding the margin of thallus and usually inflexed over the thallus, at least at its apex, when dry. Thallus bluish green. Spores wingless, densely papillose
4*.	Ventral scales not greatly exceeding the margin of thallus nor inflexed so as to cover the apex of thallus. Spores areolate
5.	Ventral scales large and conspicous, 0.9 x 0.8 mm, entirely dark violet or sometimes with hyaline base. Thallus bluish or greyish green, large, 6-12 (-15) x 3-5 mm. Spores yellowish brown, without wing and triradiate mark, surface with 6-8(-10) angular areolae across diameter <i>R. congoana</i>

6. Spores distinctly polar, winged, proximal face with well-defined triradiate mark, reddish brown, facets and distal face often with incomplete areolae. R. lanceolata Spores not distinctly polar, blackish brown with thick walled areolae .......... 6\*. ......R. atropurpurea Thalli in partial rosettes, branches broadly subquadrate-obovate, rounded 7. obtuse, 3-4 x 1.7-3 mm, becoming cavernous proximally. Spores with areolar walls on both faces and triradiate mark on proximal face ...... R. vulcanicola 7\*. Thalli not in rosettes, branches linear or lanceolate, air chambers 8. Thallus light green, with linear branches, 5-10(-15) x 0.5-0.8(-1.2) mm, distal face of spores with prominent areolae, proximal face with thick triradiate 8\*. Thallus pale glaucous green, with violet ventral scales, branches lanceolate, 4-5 x 1.5-2.5 mm, spores with distal face regularly areolate, areolae on **Ricciocarpus** Corda In: Opiz, Beitr. zur Naturg.: 651 (1829). Monotypic genus. Symphyogyna Nees & Mont. Ann. Sci. Nat., Bot., 2e sér., 5: 66 (1836). Tropical and Southern-Temperate genus with about 25 species. Three species in Rwanda. References: Vanden Berghen (1965), Grolle (1993). 1. Dendroid, but less well-developed phases sometimes ascendent or almost procumbent, frond margin dentate with ± coarse, acute teeth; marginal 

Procumbent, frond margin entire (rarely with a few small broadly hump-

1\*.

- Marginal slime-hairs lacking. Frond green to yellowish green, often slightly tinted with orange or red, with usually weakly-incurved margins, 2.5-4.5(-5.5) mm wide. Spores distally with many small short, ± curved ridges ... S. brasiliensis

## Targionia L.

Sp. Pl., ed. 1, 2: 1136 (1753).

Subtropical-mediterranean genus of two or three species. One species in Rwanda.

# 9.7. Hornworts – Key to Genera and Species in Rwanda

### Anthoceros L.

Sp. Pl., ed. 1, 1: 1139 (1753).

Cosmopolitan. Due to lack of a modern revision, the exact number of species is difficult to estimate. Four species in Rwanda.

References: Hasegawa (1993), Fischer (2007).

- 2\*. Spores 42-62 μm in diameter, distal surface either with numerous spines or tubercles, tubercles compressed and often divided distally or distal surface with short, often sinuate and shortly branched lamellae, or a network of lamellae forming ridges and peaks, proximal surface either foveolate and nearly smooth or with conspicuous trilete ridges and sinuate lamellae .... 3

## Notothylas Sull.

Mem. Amer. Acad. Arts & Sci. N.S. 3: 65 (1848).

Cosmopolitan genus with c. 20 species, Three to four species in Africa. One species in Rwanda.

## Phaeoceros Prosk.


Bull. Torrey Bot. Club 78: 346 (1951).

Cosmopolitan. The exact number of species is difficult to estimate. Two species in Rwanda.

References: Hasegawa (1993), Fischer (2007).

# 10. Description of species from Rwanda

# 10.1. Leafy liverworts



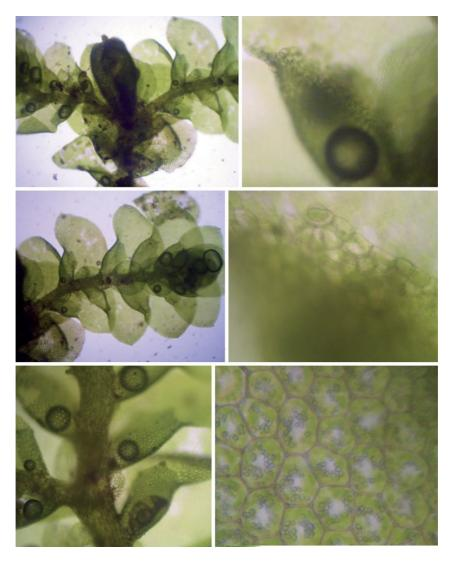


Fig. 38. Acanthocoleus chrysophyllus (Lehm.) Kruijt

Synonym: Dicranolejeunea chrysophylla (Lehm.) Grolle. Plants epiphytic, dark-green to brown, irregularly branched, 1-1.5 mm wide. Leaves alternate, loosely imbricate. Lobes wide-spreading, ovate, 0.75-1.1x 0.5-0.7 mm, apex acuminate, margin entire or rarely dentate towards apex. Lobules about 0.35 of lobe length, often reduced, keel strongly arched, with 2 teeth, apical tooth often with 2 cells, second (proximal) tooth smaller, sometimes obscure. Underleaves undivided, 2.5-3.5 times as wide as the stem, margin entire. Autoicous. Perianths with narrow or almost lacking wing, laciniae, if present, only 1-3 on each side. Habitat: Epiphyte in montane forest, 2000 m. Distribution in Rwanda: Nyungwe NP: Gisakura. Distribution in Africa: Cameroon, Nigeria, Uganda, Kenya, Tanzania, Zambia, Zimbabwe, South Africa. Note: Very similar to A. madagascariensis and only distinguished by the antheridia in unspecialized bracts below gynoecium.



Figs 39 and 40 (next page). Acanthocoleus madagascariensis (Steph.) Kruijt. Synonym: Dicranolejeunea madagascariensis Steph. Plants epiphytic, dark-green to brown, irregularly branched, 1-1.5 mm wide. Leaves alternate, loosely imbricate. Lobes wide-spreading, convolute when dry, ovate, 0.75-1.1 x 0.5-0.7 mm, apex acuminate, margin entire or rarely dentate towards apex. Lobules about 0.35 of lobe length, often reduced, keel strongly arched, with 2 teeth, apical tooth often with 2 cells, second (proximal) tooth smaller, sometimes obscure. Underleaves undivided, 2.5-3.5 x as wide as the stem. Autoicous. Perianths compressed, pyriform, 0.7-0.9 x 0.4-0.6 mm, the apex truncate or cordate, usually winged and ciliate-laciniate near apex. Habitat: On the stem of planted exotic trees at 1700 m, also in montane forest at 1800 m. Distribution in Rwanda: Central Rwanda: Butare. Nyungwe NP: Cyamudongo. Distribution in Africa: Sierra Leone, Burundi, Tanzania, Zimbabwe, South Africa. Also Comoro Islands, Madagascar, Mauritius, Réunion.





Fig. 41. Acrolejeunea emergens (Mitt.) Steph.

Plants epiphytic, brownish-green to brown, about 1.5 mm wide, small, microphyllous shoots with tiny caducous leaves often present at the apex of main shoots. Leaves alternate, closely imbricate. Lobes subelliptic, entire, 0.8-1 x 0.4-0.8 mm, obtuse. Lobules ovate-triangular, 0.4-0.5 x length of the lobe, with (2-)3-4 small straight or curved teeth, each with 1-3 cells. Underleaves imbricate, reniform, entire, truncate at apex, about 3 x as wide as the stem. Autoicous or sometimes dioicous. Perianths hidden by involucral bracts, or only slightly exserted, pyriform, with 4-8(-10) keels all over its length. Habitat: Epiphytic in dry forests in savanna habitats, 1300-1500 m. Distribution in Rwanda: Central Rwanda: N of Nyamata. Akagera: Lake Mpanga region, Lake Mihindi. Distribution in Africa: Senegal, Guinea, Sierra Leone, Côte d'Ivoire, Ghana, Benin, Nigeria, Rio Muni, Congo-Brazzaville, Central African Republic, DR Congo, Burundi, Uganda, Kenya, Tanzania, Angola, Malawi, Zambia. Also Cape Verde, Madagascar, Seychelles, Réunion, Mauritius, Rodriguez.



Fig. 42. Adelanthus decipiens (Hook.) Mitt.

Plants epiphytic or saxicolous, green to dark green. Stems erect to ascending, 5-15 mm long and 0.2-0.25 mm wide, unbranched. Leaves oval to rounded, about 1 mm long, dorsal margin entire, inflexed, decurrent, ventral margin typically with 2 teeth. Underleaves absent or rudimentary. Fertile plants not observed in Rwanda. Habitat: Epiphyte on bark of *Hypericum* and *Erica* and lithophyte on rocks between 2500 and 3700 m. **Distribution in Rwanda: Volcano NP:** Karisimbi, Karisoke, Sabinyo. **Nyungwe NP:** Rwasenkoko, Mt. Bigugu. **Distribution in Africa:** Bioko, Cameroon, DR Congo, Ethiopia, Tanzania, Malawi, South Africa. Also Europe, Azores, Madeira, St. Helena, Tristan da Cunha, Caribbean, Costa Rica to Bolivia, Galapagos, Réunion, Mauritius.




Fig. 43. Adelanthus lindenbergianus (Lehm.) Mitt.

Plants epiphytic, reddish-brown to brownish. Stems erect, 20-100 mm long and 0.2-0.25 mm wide, unbranched or sparsely branched. Leaves oval to rounded, ventrally secund, imbricate, decurrent, about 0.9-1.4 mm long and 0.7-1 mm wide, dorsal margin entire, inflexed, decurrent, ventral margin dentate from base to apex. Underleaves absent. Fertile plants unknown. **Habitat:** Epiphyte on bark of *Agauria* and *Erica*, occasionally on ground between 2400 and 3200 m. **Distribution in Rwanda: Nyungwe NP:** Uwinka. **Distribution in Africa:** DR Congo, Uganda, Kenya, Tanzania, Lesotho, South Africa. Also Europe, Mexico, Costa Rica, South America, Tristan da Cunha, South Georgia, Falkland Islands, Tierra del Fuego, Juan Fernandez Islands, Madagascar, Réunion, Mauritius.



Figs 44 and 45 (next page). Amphicephalozia africana Váňa & Wigginton Plants minute, about 5-7 mm long and 0.25-0.35 mm wide. Stems procumbent. Leaves obliquely to subtransversally inserted and oriented, distant to imbricate, 0.15-0.43 x 0.25-0.49 mm, quadrate-rounded to ovate, bilobed to half of their length, the lobes triangular, subequal, 10-15 cells wide at base. Cells thick-walled, without trigones, 15-25 x 15-20 μm. Underleaves undivided, variable, 2-6 cells wide and 3-15 cells long, c. 0.3-0.5 the width of the stem. Asexual reproduction by 1-2-celled gemmae on leaf lobe tips. Autoicous. Perianths clavate, widest in upper third, 1.4-1.9 x 0.6-0.7 mm, deeply 3(-4)-plicate. Habitat: Dendrosenecio adnivalis-Lobelia stuhlmannii-paramo, on decaying stems of Dendrosenecio, 3570 m, also in Cyperus swamp at 2540 m. Distribution in Rwanda: Volcano NP: Karisimbi, E-slopes along trail to summit, foot of Mt. Gahinga.





Figs 46 and 47 (next page). Anastrophyllum auritum (Lehm.) Steph. Synonyms: Anastrophyllum gambaragarae Gola; A. calcaratum Steph.; A. grossitextum Steph. Plants small to medium sized, dark reddish-brown or purple. Stems up to 0.5-4 cm long, creeping to erect. Leaves succubous, contiguous to imbricate, ± asymmetrically 2-lobed to 0.25-0.5 of their length, leaf lobes strongly incurved. Cells with wide trigones, 10-20 μm in diameter. Habitat: Epiphytic or on rocks, 3000-4450 m. Distribution in Rwanda: Volcano NP: Karisimbi. Distribution in Africa: Bioko, Cameroon, DR Congo, Ethiopia, Uganda, Kenya, Tanzania, Lesotho, South Africa. Also Réunion.





Fig. 48. Anastrophyllum piligerum (Nees) Spruce

Plants large, dark reddish-brown, rigid. Stems up to 3-4 cm long, forming a large compact tuft. Leaves densely imbricate, strongly secund dorsally, ± asymmetrically 2-lobed to 0.5-0.65 of their length, 1.8-2.2 x 1.8-2.2 mm, leaf lobes triangular-ovate, apices subacute. Cells with wide trigones, 10-20 (-35) µm in diameter. Habitat: Rocky slopes in ericaceous forest, 2000 m. Distribution in Rwanda: Nyungwe NP: Karamba. Distribution in Africa: Tanzania, Zimbabwe. Also Ascension, Madagascar, Mauritius, Réunion, Seychelles, Cuba, Jamaica, Peru, Brazil, Sri Lanka, Thailand, Sumatra, Java, Borneo, Salomon Islands, New Caledonia, Samoa.




Fig. 49. Andrewsianthus bilobus (Mitt.) Grolle

Synonym: *Lophozia ruwenzorensis* S.W.Arnell. Plants epiphytic, c. 2 cm long and 0.11-0.18 cm wide, brownish. Leaves succubous, usually bilobed up to 1/3 of their length, margins edentate. Cells usually with distinct trigones, 20-25 µm in diameter. **Habitat:** Epiphyte in montane forest and ericaceous shrub, also on rocks and boulders, 2500-3300 m. **Distribution in Rwanda: Volcano NP:** Karisimbi. **Nyungwe NP:** Rwasenkoko. **Distribution in Africa:** Bioko, Cameroon, DR Congo, Ethiopia, Uganda, Tanzania.





**Fig. 50.** *Apomarsupella africana* (Steph. ex Bonner) R.M.Schust. Synonym: *Marsupella africana* Steph. ex Bonner. Plants in dense tufts or patches, brownish or blackish, shoots 10-30 x 1.2-2 mm. Stems prostrate to ascending. Leaves imbricate, spreading, decurrent on both sides, bilobed, leaf lobes obtuse. Cells thickwalled, trigones large, (10-)20 xt 15 μm. **Habitat:** Rocks and boulders in the alpine belt, 4200-4450 m. **Distribution in Rwanda: Volcano NP:** Karisimbi. **Distribution in Africa:** DR Congo, Uganda, Kenya, Tanzania.



Figs 51 and 52 (next page). Bazzania decrescens (Lehm. & Lindenb.) Trev. ssp. decrescens

Plants bright green to olive-green, medium-sized to wide plants, shoot width (1.6-)2-3.6(-4) mm. Leaves not caducous, 0.6-1.3 mm long, 1.8-2.5 x as long as wide, apex truncate and divided into 3 wide teeth. Underleaves shallowly 2- or 4-lobed. **Habitat:** Epiphytic or on dead wood in montane rainforests, 1900-2300 m. **Distribution in Rwanda: Volcano NP:** Karisimbi. **Nyungwe NP:** Karamba, Kamiranzovu, Uwinka, Gisakura. **Distribution in Africa:** Bioko, Congo-Brazzaville, Gabon, DR Congo, Uganda, Kenya, Tanzania, Zambia, Zimbabwe, Malawi, Mozambique, South Africa. Also Comoros, Madagascar, Mauritius, Réunion, Seychelles.





Figs 53 and 54 (next page). Bazzania descrecens ssp. pumila (Mitt.) Pócs Synonym: Bazzania pumila Mitt. Similar to Bazzania decrescens ssp. decrescens. Leaves caducous, small to medium-sized plants, shoot width never exceeding 2 mm, underleaves usually 2-lobed. Habitat: Epiphytic or on dead wood, 1900-2500 m. Distribution in Rwanda: Nyungwe NP: Rwasenkoko, Karamba, Uwinka. Distribution in Africa: Bioko, DR Congo, Tanzania. Also Comoros, Madagascar.






Fig. 55. Bazzania nitida (Web.) Grolle

Plants green, glossy, shoots up to 1.8 mm wide. Leaves 0.9-1.3 x 0.5-0.7 mm, apex truncate, with 3 short decurved apiculi, with a vitta of 2-4 rows of wide rectangular cells extending nearly to leaf-apex. Underleaves not much wider than stem, 2-4-lobed to half of their length. Cell walls colourless. **Habitat:** Epiphytic or on dead wood, 1900-2100 m. **Distribution in Rwanda: Nyungwe NP:** Karamba, Kamiranzovu, Uwinka, Gisakura. **Distribution in Africa:** Bioko, Cameroon, DR Congo, Burundi, Tanzania, Malawi, South Africa. Also Comoros, Madagascar, Mauritius, Réunion, Seychelles.





Fig. 56. Bazzania roccatii Gola

Synonym: *Mastigobryum laxifolium* Steph. Plants brown, glossy, with soft slender shoots up to 2 mm wide. Leaves ovate to ovate-oblong, apex narrow, with (2-)3(-4) teeth. Underleaves orbicular, usually 1.5-2.5 x as wide as the stem, cell walls with brown pigment. **Habitat:** Epiphyte on *Erica* and *Hagenia*, 2800-3300 m **Distribution in Rwanda:** Nyungwe NP: Mt. Bigugu. Volcano NP: Karisimbi, Karisoke, Sabyinyo. Distribution in Africa: Bioko, Cameroon, DR Congo, Uganda, Kenya, Tanzania, Malawi.



Figs 57 and 58 (next page). Blepharostoma trichophyllum (L.) Dumort. Plants pale- to yellowish green, prostrate to ascending. Stems sparingly branched, 3-16 mm long. Leaves distant to approximate, divided to 0.9-0.95 of their length into (2-)3-4 uniseriate lobes 160-620 μm long, each of 7-13 cells. Cells rectangular, equally thick-walled, 27-53 μm long, oil bodies usually 4-8 per cell. Underleaves similar to lateral leaves, only slightly smaller, 3-4-lobed. Asexual reproduction by gemmae at apices of upper leaf lobes. Habitat: On ground and rotten wood from 2000 to 2500 m. Distribution in Rwanda: Nyungwe NP: Rwasenkoko, Karamba, Uwinka. Distribution in Africa:. Uganda, Kenya, Tanzania. Widespread species found throughout the Northern Hemisphere.





Figs 59 and 60 (next page). Calypogeia afrocaerulea E.W.Jones
Plants usually terrestric, up to 2.5-3 mm wide, bluish when fresh. Leaves imbricate,
alternate, ovate to broadly oblong-ovate, 1-1.5 x 1-1.3 mm, apex rounded, shortly bifid,
the sinus 40-90 μm deep. Oil bodies compound (Calypogeia-type), blue, 2-8 per cell.
Underleaves 1.5-2 x as wide as the stem, 0.35-0.45 mm wide, rounded, distinctly bilobed,
sinus acute or obtuse, margin with few teeth. Autoicous. Habitat: Soil, along paths and
roadcuts in montane forest, 2000-2500 m. Distribution in Rwanda: Nyungwe NP:
Rwasenkoko, Pindura, Gisakura. Distribution in Africa: São Tomé, Bioko, Cameroon,
DR Congo, Burundi, Kenya, Tanzania. Also Réunion, Seychelles. Note: An easily
distinguishable species in fresh state by the bright blue coloured oil bodies.





Fig. 61. Calypogeia arguta Nees & Mont.

Plants usually terrestric, shoots up to 20 mm long, up to 1-2.5 mm wide, gemmiferous shoots ascending. Leaves distant, alternate, obliquely ovate, 0.7-1.2 x 0.4-1 mm, apex bilobed with divergent lobes, the sinus wide, up to 0.2 mm deep, lobes ending in 1-2 uniseriate cells. Underleaves not much wider than the stem, distinctly bilobed to within 1-2 cells of rhizoid area, sinus acute or obtuse, margin with subulate teeth. Dioicous. Habitat: Soil, along paths and roadcuts in montane forest, 2000 m. Distribution in Rwanda: Nyungwe NP: Uwinka. Distribution in Africa: DR Congo, Burundi, Tanzania, Malawi, Swaziland, South Africa. Also in Europe, Azores, Madeira, Canary Islands, Asia, Madagascar, Mauritius, Réunion.



Fig. 62. Calypogeia bidentula (Web.) Nees

Plants usually terrestric, up 3 mm long. Leaves imbricate, alternate, ovate to broadly oblong-ovate, 1 x 0.9-1.2 mm, triangular, apex rounded, rather narrow, shortly bifid to emarginate, teeth obtuse. Oil bodies colourless. Underleaves 2-3 x as wide as the stem, 0.3-0.7 mm wide, rounded, arcuate, always decurrent, insertion strongly distinctly bilobed to 0.5 of their length, lobes triangular, sinus acute or obtuse, V-shaped, outer margin with a broad marginal tooth. **Habitat:** On soil or occasionally epiphyllous in montane forest, 2500 m. **Distribution in Rwanda: Nyungwe NP:** Uwinka. **Distribution in Africa:** Zimbabwe, Lesotho, South Africa. Also Madagascar, Mauritius, Réunion.





Fig. 63. Calypogeia fissa (L.) Raddi

Plants usually terrestric, up to 1-4 mm wide. Leaves imbricate, alternate, ovate to broadly oblong-ovate, 1-1.8 x 0.9-1.4 mm, triangular, apex rounded, rather narrow, shortly bifid, the sinus sharp and narrow. Oil bodies colourless. Underleaves 1.5-2 x as wide as the stem, 0.3-0.7 mm wide, rounded, distinctly bilobed to 0.5 or more of their length, sinus wide, V-shaped, outer margin with one tooth. **Habitat:** On ground or on roadcuts, rarely as epiphyte, 2200-2500 m. **Distribution in Rwanda: Nyungwe NP:** Rwasenkoko, Uwinka. **Distribution in Africa:** Sierra Leone, Annobon, São Tomé, Bioko, Cameroon, DR Congo, Angola, Zimbabwe, Swaziland, South Africa. Also widespread in the Northern Hemisphere, Comoros, Réunion. **Note:** In fresh state easily to distinguish from *Calypogeia afrocaerulea* by the colourless oil bodies.



Figs 64 and 65 (next page). Caudalejeunea lewallei Vanden Berghen Plants epiphyllous. Stems 1-3 cm long, sterile branches appressed to substrate, propaguliferous branches and branches with gametangia erect. Lobes ovate, with obtuse or rounded apex, (0.5-)0.6-0.8(-0.9) mm x (0.9-)1-1.3(-1.5) mm, margin entire or near apex irregularly dentate. Lobules fusiform, (0.10-)0.13-0.18(-0.25) x (0.27-)0.3-0.4(-0.48) mm, inflated, with acute apical tooth, often 2 cells wide at base and ending with a row of 2 cells, free margin of lobule often involute, with a 1-2 celled tooth and often a second obtuse tooth. Underleaves of appressed branches distant to imbricate, 3-6 x as wide as the stem, in erect branches densely imbricate, 5-8 x as wide as the stem, suborbicular or emarginate. Asexual reproduction with disciform propagules. Dioicous. Perianths obovate-obcordate, 1-1.2 x 1.35-1.5 mm, compressed and trigonal, with acute ventral keel to base, lateral keels in upper half with irregularly laciniate wing, beak cylindrical. Habitat: Montane forest, epiphyllous, 2000-2100 m. Distribution in Rwanda: Nyungwe NP: Gisakura. Distribution in Africa: DR Congo, Burundi, Ethiopia, Tanzania, Malawi, Zimbabwe. Also





Figs 66 and 67 (next page). Caudalejeunea yangambiensis (Vanden Berghen) E.W.Jones

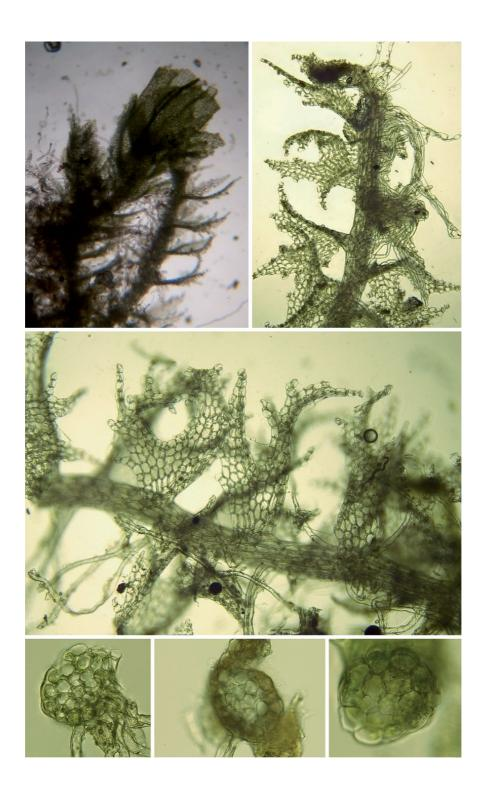
Plants epiphytic, sterile shoots prostrate, freely branching, the branches prostrate (sterile), or ascending-erect (gemmiferous or fertile). Leaves of sterile shoots imbricate. Lobes 0.9-1.3 x 0.7-0.9 mm, spreading, concave, elliptical, entire, rounded at apex. Lobules fusiform, inflated, the free margin incurved, apical tooth with 1-3 cells, Leaves of ascending gemmiferous shoots very different in form, strongly imbricate, conduplicate. Lobules small, ± rectangular, not visible in situ. Underleaves imbricate, about 4-6 x as wide as the stem, 1.2 x 1.5 mm, suborbicular to elliptic, truncate or emarginate at apex, margins broadly reflexed. Asexual reproduction by propagules on upper leaves of erect stems. Probably dioicous. Perianths broadly ovate, obovate or pyriform, about 1 x 0.75-0.9 mm, with 3-4 sharp ventral keels and 2 lateral keels. Habitat: Epiphyte on exotic trees, 1700 m. Distribution in Rwanda: Central Rwanda: Butare. Distribution in Africa: Ghana, Cameroon, Congo-Brazzaville, DR Congo, Uganda.





Figs 68 and 69 (next page). Cephalojonesia incuba Grolle & Vanden Berghen ssp. incuba

Plants epiphytic and on rotten wood, pale green. Stems irregularly branched, 70-90(-120) μm in diameter, 5-6 cells thick in section, cells thin-walled. Leaves cuneate with narrow base, bilobed to 1/3-3/5, sometimes 3-lobed, margin crenulate to irregularly dentate, 300-350 × 350-480 μm, incubous. Cells thin-walled, without trigones, 15-22 × 18-23 μm. Underleaves distant, setaceous, 2-3 cells wide, 24-45 × 75-160 μm. Autoicous. Perianths subcylindrical, with mouth wide, truncate. **Habitat:** On rotten wood in montane forest, 1900 m. **Distribution in Rwanda: Nyungwe NP:** Cyamudongo Forest. **Distribution in Africa:** Nigeria (Jos), DR Congo (Katanga), Kenya (Nandi). **Note:** *Cephalojonesia incuba* ssp. *mexicana* Burghardt, Gradst. & Váňa is known from Mexico.





Figs 70 and 71 (next page). Cephalozia africana Váňa

Plants medium-sized, pale green to brownish. Shoots procumbent to ascending, 1-1.6(-2) mm long. Leaves distant to contiguous, obliquely inserted, almost horizontally spreading, orbicular to ovate-quadrate, 0.5-0.6(-0.8) × 0.5-0.6 mm, bilobed to 0.3-0.4 of their length, slightly decurrent dorsally, lobes straight, not connivent, broad, triangular, terminated by 1-2 cells. Median leaf cells 40-45 µm in diameter. Autoicous. Perianth inflated, trigonous above, mouth ciliate-dentate. **Habitat:** On soil in swamps, 2300-2500 m. **Distribution in Rwanda: Nyungwe NP:** Rugera. **Distribution in Africa:** DR Congo (Kahuzi-Biega).






Fig. 72. Cephalozia bicuspidata (L.) Dumort.

Synonym: *Cephalozia vulcanicola* Steph. Plants slender, pale to dark green or brownish. Shoots procumbent to ascending, 2-2.5 mm long. Lower leaves distant, upper leaves approximate to subimbricate, broadly ovate to ovate-quadrate, concave, transversally inserted, 0.2-0.6 × 0.16-0.44 mm, bilobed to 1/2-2/3, lobes acute to acuminate, ending in 1-3(-4) uniseriate cells, lobes inflexed. Small underleaves sometimes present on fertile stems. Autoicous. Perianth fusiform, trigonous above, mouth ciliate-dentate. **Habitat:** On soil and dead wood, 2500-3600 m. **Distribution in Rwanda: Volcano NP:** Karisimbi. **Nyungwe NP:** Rwasenkoko. **Distribution in Africa:** DR Congo, Uganda, Kenya, Tanzania, Malawi, South Africa. Also in Europe, Turkey, Caucasus, Siberia, N Africa, Azores, Madeira, Tenerife, N America, Greenland, Mexico.



Fig. 73. Cephalozia connivens (Dicks.) Lindb. ssp. fissa (Steph.) Váňa Synonym: Cephalozia crassicaulis Steph. Plants slender, pale green. Shoots procumbent, 2-2.5 mm long. Leaves approximate, broadly ovate to ovate-quadrate, concave, transversally inserted, 0.4-0.5 × 0.3-0.4 mm, bilobed to 1/2-2/3, lobes acute to acuminate, ending in 2-3 uniseriate cells, 3-5 cells wide at base. Autoicous. Perianth fusiform, trigonous above, mouth ciliate-dentate. Habitat: On soil or rotting wood, 1900 m. Distribution in Rwanda: Nyungwe NP: Cyamudongo. Distribution in Africa: Ghana, Togo, Nigeria, Cameroon, Bioko, São Tomé, Principe, Rio Muni, Gabon, DR Congo, Uganda, Tanzania, Zambia, Zimbabwe, Malawi, South Africa. Also Madagascar, Réunion.



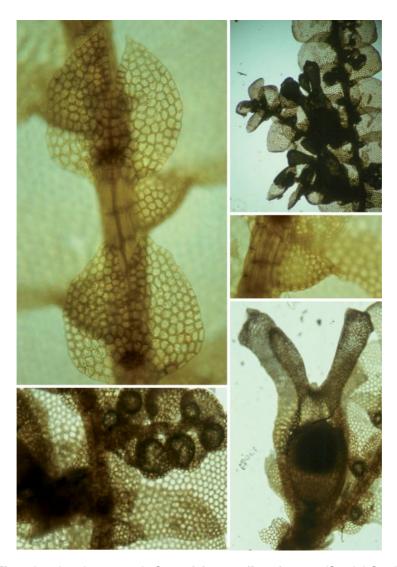
Fig. 74. Cephaloziella kiaerii (Austin) S.W.Arnell

Plants minute, usually green to reddish, about 0.4 mm wide. Stems procumbent, 80-100 μm in diameter. Leaves obliquely-subtransversally inserted and oriented, distant, 0.1-0.2 mm long, not reaching the mid-line of the stem, ovate, leaf margins entire, with projecting verrucae, bilobed to half of their length, lobes widely pointed, ending in 1-2 short cells, 7-9 cells wide at base. Cells in mid-leaf 8-10 x 8-15 μm, walls thick, trigones absent, cuticle rough, oil bodies *Jungermannia*-type, small, 1-7 per cell. Underleaves lacking. Asexual reproduction by 2-celled gemmae on leaf lobe tips. Autoicous. Perianths 1-1.4 x 0.4 mm, deeply 4-5-plicate, the mouth with hyaline, thick-walled cells, 35-40 x 6-8 μm. **Habitat:** Peaty soil, 2500 m. **Distribution in Rwanda: Nyungwe NP:** Rwasenkoko. **Distribution in Africa:** Bioko, Cameroon, DR Congo, Kenya, Tanzania, Malawi, Mozambique, Lesotho, South Africa. Also Madagascar, Réunion, Seychelles.



Fig. 75. Cephaloziella vaginans Steph.

Plants minute, about 0.4 mm wide. Stems procumbent. Leaves obliquely to subtransversally inserted and oriented, distant, 0.1-0.2 mm long, not reaching the mid-line of the stem, ovate, leaf margins entire, with projecting verrucae, bilobed to half of their length, the lobes widely pointed, ending in 1-2 short cells, 7-9 cells wide at base. Asexual reproduction by 2-celled gemmae on leaf lobe tips. Autoicous. Perianths 1-1.4 x 0.4 mm, deeply 4-5-plicate, the mouth with hyaline, thick-walled cells. **Habitat:** Mossy rocks in montane forest, 2000 m. **Distribution in Rwanda: Nyungwe NP:** Karamba. **Distribution in Africa:** Sierra Leone, Cameroon, DR Congo, Uganda, Tanzania, Malawi, Lesotho. Also Réunion.



Figs 76 and 77 (next page). Ceratolejeunea diversicornua (Steph.) Steph. Plants small to medium-sized. Leaves wide-spreading, 0.7-0.85 x 0.45-0.55 mm, ovate, the ventral margin straight, broadly rounded at apex, margins finely serrulate, with papilliform projecting cells, otherwise entire or with few teeth distally. Lobules inflated, 1/6 of lobe length, sometimes reduced, ovate to globose, with apical tooth 1-celled, the cell obtuse. Cells in mid-leaf 16-22 x 20-25 μm, ocelli 1-5 near the base of the lobe, solitary or in 2 groups. Underleaves bilobed, small, distant, ovate or round, 2-3 x as wide as the stem. Autoicous. Female bracts with obtuse dentate lobes and acute dentate lobules. Perianths with 4 keels extended above into 4 obtuse, horn-like and inflated projections, 0.1-07 mm long. Habitat: Epiphytic or epiphyllous in montane forest, 1900 m. Distribution in Rwanda: Karamba. Distribution in Africa: Ghana, Cameroon, DR Congo.






Fig. 78. Cheilolejeunea cordistipula (Steph.) Grolle ex E.W.Jones
Plants pale green, appressed to slightly pendent, shoots 0.8-1.5 mm wide. Leaves
imbricate, lobes ovate, strongly convex, 0.57-0.87 x 0.35-0.45 mm, apex narrow, rounded
to acute, strongly decurved. Lobule large, triangular-ovate, inflated proximally, 0.28-0.46
mm long, 0.5-0.6 as long as the lobes, distal free margin flattened, apical tooth 1-2(-3)
celled. Cells with very large trigones, 18-30 x 13-24 μm. Underleaves 0.2-0.4 x 0.2-0.6
mm, usually wider than long, 3-5 x as wide as stem, rounded to obcordate, apex 2-lobed
to 1/4 of their length. Autoicous. Perianth exserted, 0.8-1.3 x 0.3-0.8 mm, keels 5-10,
rostrum 41-105 μm long. Habitat: Epiphyte in montane forest, 2500-3000 m. Distribution
in Rwanda: Volcano NP: Karisimbi, between Karisimbi and Bisoke. Nyungwe NP:
Rwasenkoko. Distribution in Africa: DR Congo, Ethiopia, Uganda, Kenya, Tanzania,
Malawi.

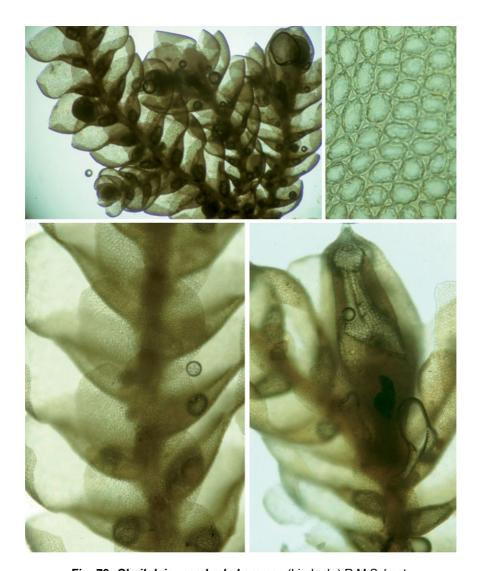


Fig. 79. Cheilolejeunea krakakammae (Lindenb.) R.M.Schust.

Synonym: Strepsilejeunea brevifissa (Lindenb.) Steph. Plants yellowish green, shoots 0.6-1.25 mm wide. Leaves imbricate, lobes ovate, weakly to strongly convex, falcate, 0.42-0.7 mm long, apex subacute to sharply acute, recurved. Lobule ovate, inflated, 0.14-0.25 mm long, 1/5-2/5(-1/2) as long as the lobes, lateral free margin strongly incurved, keel arched, apical tooth 1(2-4) celled. Cells with small trigones, 17-28 x 11-19  $\mu m$ . Underleaves 0.17-0.36 x 0.17-0.43 mm, usually slightly wider than long, 2-4 x as wide as stem. Autoicous.

Perianth exserted, 0.47-0.86 x 0.3-0.58 mm, keels 3(4-5), rostrum 30-94 μm long. **Habitat:** Epiphyte in montane forest, 2000-3000 m. **Distribution in Rwanda: Volcano NP:** Karisimbi. **Nyungwe NP:** Kamiranzovu, Rwasenkoko, Uwinka. **Distribution in Africa:** DR Congo, Burundi, Ethiopia, Uganda, Kenya, Tanzania, Zimbabwe, South Africa. Also Comoros, Madagascar, Mauritius, Réunion.




Fig. 80. Cheilolejeunea montagnei (Gottsche) R.M.Schust.

Plants pale green to glossy greenish-brown, 2-3(-7) cm long and 0.8-1.2 mm wide. Leaves imbricate, lobes broadly ovate, strongly convex with the rounded apices recurved, about 0.6-0.8 x 0.45-0.6 mm, dorsal base widely crossing stem. Lobules small, triangular, strongly inflated, 0.18-0.34 mm long, about 1/3-2/5(-1/2) of lobe length, the free margin incurved, with apical tooth 1(-4)-celled. Cells 20-26 x 16-22 µm, trigones large, often irregularly nodulose. Underleaves reniform, wider than long, about 0.38-0.6 x 0.4-0.7 mm, 3.5-5.4 x as wide as the stem, the base broadly cuneate, the apex entire, rounded to very shallowly retuse. Dioicous. Perianths not observed in material from Rwanda. Habitat: Epiphyte in montane forest and ericaceous shrub, 2000-2500 m. Distribution in Rwanda: Nyungwe NP: Rwasenkoko, Kamiranzovu, Karamba. Distribution in Africa: São Tomé, Bioko, DR Congo, Kenya, Tanzania. Also Comoros, Madagascar, Mauritius, Réunion.

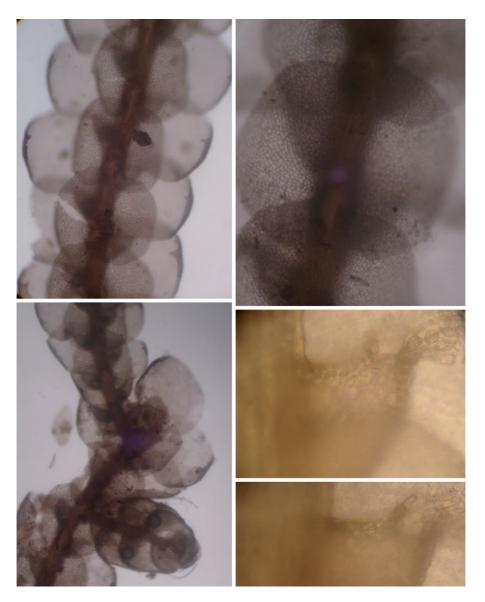


Fig. 81. Cheilolejeunea omphalogastria Pócs

Plants pale green, pendent on twigs, shoots 0.9 mm wide. Leaves approximate, lobes ovate, strongly convex, 0.6-0.65 x 0.4-0.5 mm, apex subacute. Lobule small, triangular, entirely inflated, 0.17-0.2 mm long, 0.3 as long as the lobes, apical tooth 1-3 celled. Cells with very large trigones, occasionally nodulose, 8-26 x 8-19 μm. Underleaves large, 0.48-0.53 x 0.47-0.6 mm, wider than long, 5-6 x as wide as stem, orbicular, apex 2-lobed to 1/5- 1/4 of their length, sinus V-shaped, base cordate, with overlapping auricles. Dioicous. Perianth unknown. **Habitat:** Pendent on small branches in the canopy of montane rainforest, 2000 m. **Distribution in Rwanda: Nyungwe NP:** Gisakura.



Fig. 82. Cheilolejeunea pocsii E.W.Jones

Plants yellowish green, shoots 0.7-1 mm wide. Leaves usually caducous, lobes ovate, strongly convex, 0.41-0.64 mm long, apex obtuse to subacute, strongly decurved. Lobule ovate, inflated proximally, contracted distally, 0.16-0.3 mm long, (1/3-)2/5-1/2 as long as the lobes, apical tooth 1-celled. Cells with very large trigones, nodulose, 20-24 x 14-17 μm. Underleaves 0.17-0.34 x 0.17-0.39 mm, usually wider than long, 1.8-4 x as wide as stem, sinus V-shaped. Dioicous or autoicous. Perianth exserted, pyriform, 0.7-0.85 x 0.45-0.49 mm, keels 3, rostrum 41-58 μm long. Habitat: Epiphyte in montane forest, 2000 m. Distribution in Rwanda: Nyungwe NP: Gisakura. Distribution in Africa: Uganda, Kenya, Tanzania, Malawi, South Africa. Also Madagascar.





Fig. 83. Cheilolejeunea trifaria (Reinw. et al.) Mizutani

Plants epiphytic, green, up to 0.7-0.9(-1.0) mm wide. Leaves alternate, imbricate, moderately convex and deflexed or nearly flat. Lobes 0.45-0.7 x 045-0.55 mm, the dorsal base broadly rounded, often crossing the stem, rounded at apex. margins entire. Lobules inflated, triangular-quadrate, narrowed to the mouth, about 0.2-0.25 of lobe length, the keel strongly arched and forming an angle of about 90° with the arched ventral margin, with apical tooth straight, 1-celled, the cell short and obtuse. Cells in mid-lobe 15-22 x 20-30 μm. Underleaves ovate, wider than long, nearly as wide as the lobes, 0.4-0.65 x 0.35-0.5 mm, bilobed to 0.25-0.35 of their length, the sinus narrow, the base cordate, the insertion strongly arched. Autoicous. Perianths exserted from the bracts, with 5 smooth keels. **Habitat:** Epiphyte in montane forest, 2000m. **Distribution in Rwanda: Nyungwe NP:** Gisakura. **Distribution in Africa:** Sierra Leone, Ghana, Togo, São Tomé, Bioko, Cameroon, Central African Republic, Gabon, DR Congo, Uganda, Malawi, Zimbabwe. Also Madagascar, Mauritius, Réunion, Rodriguez, Seychelles.




Figs 84 and 85 (next page). Cheilolejeunea xanthocarpa (Lehm. & Lindenb.) Malombe Synonym: Leucolejeunea xanthocarpa (Lehm. & Lindenb.) A.Evans. Plants pale glaucous to light green, shoots 0.9-1.8 mm wide. Leaves imbricate, lobes ovate, convex, 0.6-1 x0.46-0.85 mm, apex rounded, together with ventral margin strongly involute. Lobule oblong to rectangular or ovoid, inflated, 0.3-0.5 mm long, 2/5-1/2 as long as the lobes, lateral free margin involute, apical tooth 1-celled. Cells with very large trigones, 18-24 x 18-24 μm, oil bodies 1 per cell. Underleaves reniform, wider than long, 4-6 x as wide as stem, apex entire, base cordate. Autoicous. Perianth obovate, emergent, 0.8-1.3 x 0.3-0.8 mm, keels 5, rostrum 104-198 μm long. Habitat: Epiphyte in montane rainforest, 2000-2500 m. Distribution in Rwanda: Gishwati Forest: Gikungu. Nyungwe NP: Rwasenkoko, Karamba, Uwinka; Gisakura. Distribution in Africa: Bioko, DR Congo, Ethiopia, Uganda, Kenya, Tanzania, Zimbabwe, Mozambique, South Africa. Also Cape Verde, St. Helena, Comoros, Madagascar, Réunion. Almost pantropical.






Figs 86 and 87 (next page). Chiloscyphus coadunatus (Sw.) J.J.Engel & R.M.Schust. Synonyms: Chiloscyphus cuspidatus (Nees) Engel & R.M.Schust.; Lophocolea bidentata (L.) Dumort.; L. cuspidata (Nees) Limpr. Plants large, yellowish-green or green, shoots 2-4 mm wide. Leaves asymmetric, 1-2 mm long, alternate, dorsal margin decurrent, deeply bilobed at apex, the lobes longly acuminate, acumen up to 8 cells long. Cells thin-walled, 25-45 µm wide, trigones minute or absent. Underleaves bilobed, not connate with leaf base, with tooth on either side. Autoicous. Perianths longly emergent, trigonous above, keels winged, wings often with apical tooth, mouth wide, trilobed, lobes laciniiate. Habitat: From gallery forest to montane forest and alpine habitats, ground, on butresses of large trees, as epiphyte on bamboo and giant groundsels as well as on rocks, peat and rotten wood from 1300 to 3400 m. Distribution in Rwanda: Volcano NP: Karisimbi, Bisoke, Gahinga. Gishwati Forest: Gikungu. Central Rwanda: Butare. Nyungwe NP: Rwasenkoko, waterfall ca. 3 km E of Pindura, Gisakura, Karamba, Pindura-Bweyeye, Mt. Bigugu, Mt. Muzimu. Akagera: Ibanda-Makera. Distribution in Africa: Cape Verde, Annobon, Bioko, Cameroon, DR Congo, Burundi, Ethiopia, Uganda, Kenya, Tanzania, Malawi, South Africa. Also in the Northern Hemisphere, Madagascar, Mauritius, Réunion. Note: The most frequent species of Chiloscyphus in Africa.






Figs 88 and 89 (next page). *Chiloscyphus concretus* (Mont.) J.J.Engel & R.M.Schust. Synonym: *Lophocolea concreta* Mont. Plants medium-sized to small, yellowish-green, shoots 1.4-2.2 mm wide. Leaves asymmetric, ovate or oblong, scarcely contracted at base, 0.6-1 mm long, rounded or truncate to retuse at apex, rarely weakly bilobed. Cells thin-walled, 20-25(-30) μm wide, trigones usually distinct. Underleaves bilobed, not connate with leaf base, with coarse tooth on either side. Paroicous to autoicous. Perianths obconical, deeply lobed and laciniate. *Habitat:* In montane forest and plantations on soil and rotten wood, 1750-2100 m. *Distribution in Rwanda: Nyungwe NP:* Uwinka. *Central Rwanda:* Butare, Arboretum Ruhande. *Distribution in Africa:* Sierra Leone, Ghana, Togo, Nigeria, Annobon, DR Congo, Burundi, Kenya, Tanzania, Zambia, Zimbabwe, Malawi, Swaziland, South Africa. Also Madagascar, Mauritius, Réunion, Rodriguez.





Figs 90 and 91 (next page). *Chiloscyphus difformis* (Nees) J.J.Engel & R.M.Schust. Synonym: *Lophocolea difformis* Nees *in* Gottsche, Lindenb. & Nees. Plants medium-sized to small, yellowish-green or green, shoots 1.5-2 mm wide. Leaves short and wide, 0.8-1 x 0.8-1 mm, alternate, shortly bilobed at apex, the lobes shortly and widely pointed, acumen lacking or up to 1-3 cells long, dorsal margin decurrent. Cells thin-walled, 25-34 μm wide, trigones present or absent. Underleaves bilobed, not connate with leaf base, lobes broad, lanceolate, with tooth on either side. Dioicous. *Habitat*: On rotten wood and occasionally as epiphyte on the bark of *Agauria salicifolia*, 1750-2100 m. *Distribution in Rwanda*: Nyungwe NP: Karamba, Kamiranzovu, Uwinka. *Central Rwanda*: Butare. *Distribution in Africa*: Sierra Leone, Ghana, Togo, Nigeria, São Tomé, Bioko, Cameroon, Central African Republic, DR Congo, Ethiopia, Uganda, Kenya, Tanzania, Zimbabwe, Malawi, South Africa. Also Madagascar, Mauritius, Réunion.






Figs 92 and 93 (next page). *Chiloscyphus martianus* (Nees) J.J.Engel & R.M.Schust. Synonyms: *Lophocolea martiana* Nees; *L. congoana* Steph. Plants medium-sized to large, shoots 2.5-3.5 mm wide. Leaves subsymmetric, trapezoid, 1-1.5 mm long, alternate, dorsal base shortly decurrent, truncate at apex, 2-lobed, the lobes shortly acuminate. Cells thin-walled, 30-45 μm wide, trigones absent. Underleaves bilobed, narrowly connate with leaf base, with tooth on either side. Autoicous. Perianths longly emergent, trigonous above, keels winged, mouth wide, trilobed, lobes laciniate. *Habitat*: On vertical rock, decaying wood and on ground in montane rainforest, 1800-2100 m.

Distribution in Rwanda: Nyungwe NP: Kamiranzovu, Uwinka. Distribution in Africa: Sierra Leone, Ivory Coast, Ghana, Togo, Nigeria, Principe, Bioko, Cameroon, Gabon, Rio Muni, Central African Republic, Congo-Brazzaville, DR Congo, Burundi, Tanzania,

Zimbabwe, Swaziland, South Africa. Also Madagascar, Mauritius, Réunion, Seychelles.





Figs 94 and 95 (next page). Chiloscyphus muhavurensis S.W.Arnell Synonym: Lophocolea muhavurensis (S.W.Arnell) S.W.Arnell ex Pócs. Plants mediumsized to large, shoots up to 5 cm long and 1-3 mm wide. Leaves subsymmetric, trapezoid to orbicular, 0.5-1.8 ξ1-1.3 mm, alternate to subopposite, dorsal base shortly decurrent, 2-lobed, the lobes shortly acuminate, margin with several cilia up to 5-8 cells long. Cells thin-walled, 36-40 μm wide, trigones conspicuous. Underleaves deeply bifid, with long tapering segments and with one to several teeth or cilia on each side, 2-3 as wide as the stem, narrowly connate with leaf base, with tooth on either side. Probably dioicous. Perianths not known. Habitat: On soil and rotten wood in subalpine Erica and Dendrosenecio Forest, 3000-3400 m. Distribution in Rwanda: Volcano NP: Sabinyo, Muhabura. Distribution in Africa: Uganda, Kenya, Tanzania.





Figs 96 and 97 (next page). Chiloscyphus muricatus (Lehm.) Engel & R.M.Schust. Synonyms: Lophocolea muricata (Lehm.) Nees in Gottsche, Lindenb. & Nees; L. spiniflora Steph. Plants small, yellowish-green, shoots 1-2 mm wide. Leaves decurved, 0.5-1 mm long, alternate, bilobed or 3-lobed at apex, the lobes denticulate on both sides with sharp teeth 1-2 cells long, similar teeth on ventral and dorsal margin, short setae on dorsal side of leaves and on perianths. Cells thin-walled, 10-20 μm wide, trigones minute or absent. Underleaves bilobed, not connate with leaf base, lobe ending in an acumen up to 4 cells long, base dentate or laciniate. Autoicous. Perianths cylindrical to ovate, keels lacking, with 1-2-celled setae on surface. Habitat: On rotten wood, as epiphyte on living trees (Agauria, Erica, Sinarundinaria) as well as on litter or on roadcuts from montane forest at 2000 to 3700 m in Dendrosenecio-Lobelia stuhlmannii paramo. Distribution in Rwanda: Volcano NP: Karisimbi, on the E-slopes along trail to summit. Nyungwe NP: Kamiranzovu, along road to Bweyeye ca. 2 km S of Pindura, Uwinka. Distribution in Africa: Bioko, Cameroon, DR Congo, Burundi, Ethiopia, Uganda, Tanzania, Malawi, Zimbabwe, Mozambique, South Africa. Also Comoros, Madagascar, Réunion.





Fig. 98. Clasmatocolea vermicularis (Lehm.) Grolle

Plants small, pale green-brown. Stems prostrate, up to 3 cm long. Leaves imbricate, rounded, c. 0.3-1.5 mm long, dorsally concave, margin entire. Cells thin-walled, without trigones, 18-35 x 20-35 µm, cuticle smooth. Underleaves narrower than stem, usually bilobed. Dioicous. Perianths rare, campanulate, the mouth 3-lobed. **Habitat:** On open soil or roadcuts in montane forest, 2000 m. **Distribution in Rwanda: Gishwati Forest:** Gikungu. **Nyungwe NP:** Karamba. **Distribution in Africa:** Nigeria, Cameroon, DR Congo, Burundi, Ethiopia, Tanzania, Zimbabwe, Malawi, Lesotho, South Africa. Also Madagascar, Mauritius, Réunion.

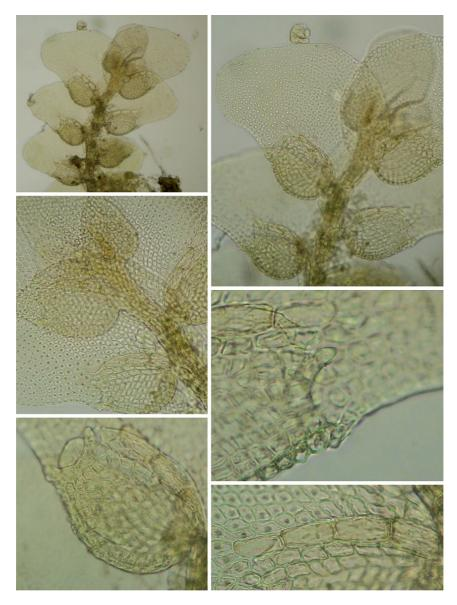


Fig. 99. Cololejeunea appressa (A.Evans) Benedix

Plants small, shoots c. 0.5-0.7 mm wide. Leaves imbricate, spreading. Lobe ovate, 0.3-0.45 x 0.2-0.35 mm, margin crenulated, apex rounded. Cells papillose. Lobule 0.3-0.4 the length of the lobe, ovate, slightly inflated, apical tooth and distal tooth short, each consisting of 1 cell, hyaline papilla in the sinus between the teeth. Autoicous. Perianth obcordate, flattened. **Habitat:** Montane forest, epiphyllous, 2000 m. **Distribution in Rwanda: Nyungwe NP:** Gisakura. **Distribution in Africa:** Sierra Leone, Ivory Coast, DR Congo, Uganda, Kenya, Tanzania, Malawi. Also Comoros, Madagascar, Réunion, Seychelles.




Fig. 100. Cololejeunea augieri Tixier

Plants small, up to 0.8 mm wide. Stems up to 1 cm long, branched. Leaves alternate, distant, with insertion at an angle of 60°. Lobes oblong, acuminate at apex, 0.5 mm long and 0.3 mm wide. Lobules saccate, inflated, more or less reduced, with 5-8 cells up to a lobular band, 150 µm long and 80 µm wide, with 1 unicellular tooth. Asexual reproduction with up to 16-celled gemmae. Dioicous. Perianths ovoid, apex rounded, without ventral keels, 0.5 mm long and 0.25 mm wide. **Habitat:** Montane forest, epiphyllous on *Marattia fraxinea*. 2000 m. **Distribution in Rwanda: Nyungwe NP:** Karamba. Only known from the type locality. **Note:** In Geneva, the type bears a wrong label (Kahuzi-Biéga, loc. 126), but the correct collection number (8506 n°6).

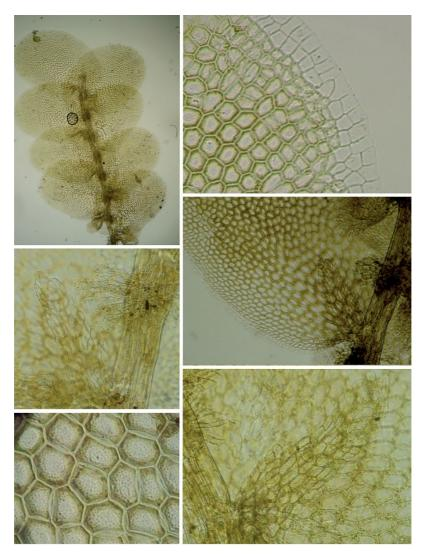
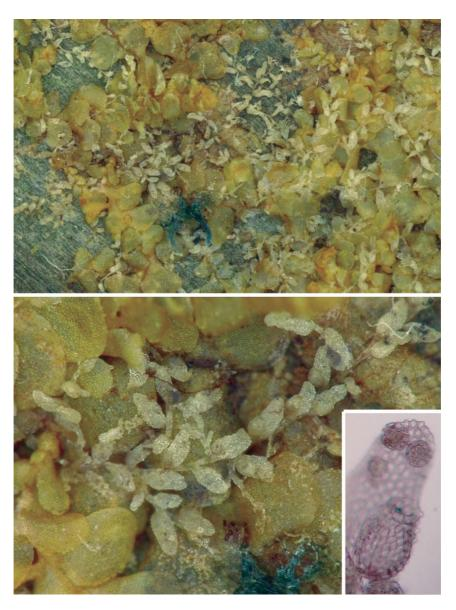


Fig. 101. Cololejeunea bolombensis (Steph.) Vanden Berghen

Plants medium-sized, shoots up to 1.8 mm wide. Lobe ovate or obovate, broadly rounded or narrow, (0.5-)0.7-1.1 x (0.4-)0.5-0.8 mm, apex rounded, hyaline margin entire, 2-3(-4) cells wide at apex of lobe, merging into a single row along the dorsal margin to the base, on ventral margin often abruptly ending. Chlorophyllose cells with papillose cuticle.

Lobule narrow, lingulate, 2-7 cells wide at middle, 0.2-0.35 mm long, widest at base, tapering towards apex, hyaline papilla large, at or near apex. Autoicous. Perianth pyriform, compressed, 0.5-0.6 mm long, without dorsal or ventral keels. Habitat: Montane forest, epiphyllous, 1700 m. Distribution in Rwanda: Nyungwe NP: Cyamudongo Forest.

Distribution in Africa: Guinea, Sierra Leone, Ivory Coast, Nigeria, Bioko, Cameroon, Rio Muni, DR Congo, Burundi, Uganda, Kenya, Tanzania, Malawi, Zimbabwe. Also Comoros, Madagascar.



Figs 102 and 103 (next page). Cololejeunea capuronii Tixier
Plants minute, stem 0.3-0.35 mm wide, fully developed leaves with lobule and reduced leaves present. Lobes ovate to lanceolate, 0.24-0.26 x 0.1 mm, in reduced leaves 0.06-0.1 x 0.02-0.05 μm, surface papillose, margin crenulated with rounded papillae, apex rounded. Mid-leaf cells of lobe 26 x 12 μm. Lobules inflated, 0.13 x 0.08 mm, with 1 apical tooth, the tooth 1-celled and often curved, 28 μm long, cells of lobule 16 x 11 μm. Asexual reproduction by disciform gemmae on leaf-lobe surface. Habitat: Montane forest, epiphyllous on Podocarpus, 1970 m. Distribution in Rwanda: Nyungwe NP: Kamiranzovu. Also Madagascar.




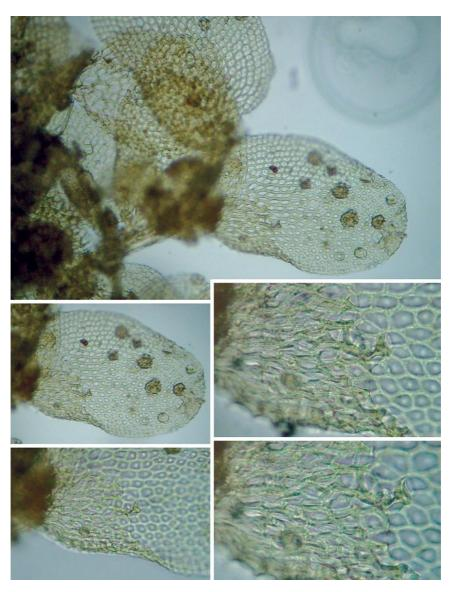



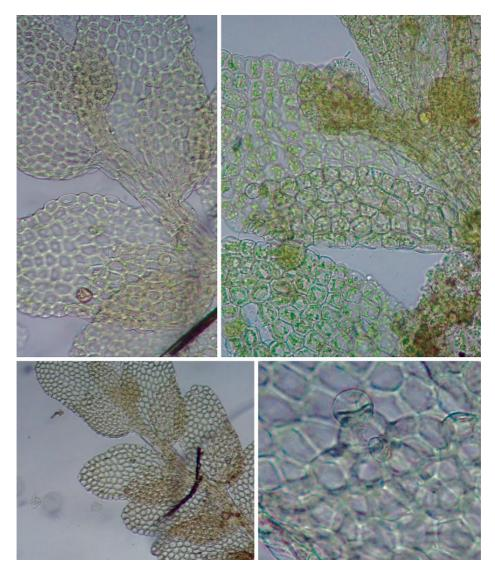
Fig. 104. Cololejeunea cardiocarpa (Mont.) R.M.Schust.

Plants small, shoots 0.5-0.9 mm wide. Lobe ovate, 0.4-0.7 x 0.25-0.45 mm, base broadly rounded, apex usually narrow, hyaline cells variable, usually a sharply demarcated group of 2-12 cells at lobe apex, sometimes also a line of hyaline cells extending towards the dorsal base. Lobule inflated, c. 0.4 the length of the lobe, often also reduced, apical tooth of 2 cells, with small spherical hyaline papilla. Monoicous. Perianth pyriform, compressed, 0.4-0.5 x 0.35-0.45 mm, with 2 long ventral keels. **Habitat:** Montane forest, epiphyllous, 2000 m. **Distribution in Rwanda: Nyungwe NP:** Uwinka. **Distribution in Africa:** Sierra Leone, Cameroon, DR Congo, Burundi, Uganda, Kenya, Tanzania, Zimbabwe, Swaziland, South Africa. Also USA, Central and South America to Ascension, Madagascar.



Figs 105 and 106 (next page). Cololejeunea cardiocarpoides Tixier Plants delicate, up to 0.8 mm wide, epiphyllous, densely appressed to substrate. Stems up to 0.5 mm long, more or less branched. Leaves alternate, distant, with insertion at an angle of 90°. Lobes ovate, 0.3 mm long and 0.2 mm wide, hyaline margin at lobe apex with cells 20 x 10 μm, sometimes absent, pseudovitta short, at base of lobe. Lobules discoid, about 1/3 of lobe, 150 μm long and 100 μm wide, with 2 teeth, apical tooth often unicellular, median tooth 2-cellular, hyaline papilla spherical. Asexual reproduction with up to 20-celled gemmae. Dioicous (?). Perianths pyriform, with 2 ventral keels, up to 0.35 mm long and 0.2 mm wide. Habitat: Montane forest, epiphyllous, 2000 m. Distribution in Rwanda: Nyungwe NP: Uwinka.





Figs 107 and 108 (next page). Cololejeunea clavatopapillata Steph.

Synonyms: Cololejeunea fadenii Pócs; Aphanolejeunea fadenii (Pócs) Pócs. Plants small, shoots up to 5 mm long, 0.18-0.35 mm wide, epiphyllous. Lobes of lobulate leaves 0.3-0.35 x 0.15-0.18 mm, ovate to ovate-lanceolate, surface dorsally mammillate, elobulate reduced leaves few. Lobules inflated, as wide as lobe, and more than half the length of the lobe, with 1 apical tooth, 2-celled and strongly curved, proximal tooth very near, short, obtuse or lacking, cells smooth except the keel. Asexual reproduction by disciform gemmae on marginal cells of the lobe. Autoicous. Perianths inflated, broadly pyriform, about 0.4 x 0.3 mm, obscurely 5-keeled. Habitat: Montane forest, usually epiphyllous, 2250-2300 m. Distribution in Rwanda: Nyungwe NP: Uwinka. Distribution in Africa: Uganda, Kenya, Tanzania.






Fig. 109. Cololejeunea cuneifolia Steph.

Plants medium-sized, up to 1-1.5 mm wide. Leaves spreading. Lobes obovate, 0.6-0.8 x 0.45-0.6 mm, margin irregularly crenulate with asymmetrical teeth. Lobules small, often reduced, 0.1-0.25 the length of the lobe, apical tooth usually of 2 long cells, hyaline papilla pyriform, on the side or apex of the apical cell. Autoicous. Perianth longly exserted, narrowly obcordate, apex truncate, concave to cordate, with distinct lateral keels. Habitat: Montane forest, epiphyllous, 1700 m. Distribution in Rwanda: Nyungwe NP: Cyamudongo Forest. Distribution in Africa: Guinea, Ivory Coast, Ghana, Nigeria, Cameroon, Rio Muni, DR Congo, Uganda, Tanzania.



Fig. 110. Cololejeunea distalopapillata (E.W.Jones) R.M.Schust.

Plants robust, vivid green, shoots (0.8-)1.2-1.6(-1.8) mm wide and several mm long. Lobe reniform or ovate, 0.56-0.7(-0.75) x (0.75-)0.8-1(-1.2) mm, margin with hyaline cells in 1 or 2 rows, ending 4-10(-16) cells from lobule. Lobule inflated, with arched keel, 0.2-0.23 x 0.22-0.35 mm, apical tooth consisting of 2 cells at base, prolonged by 1-2 cells, hyaline papilla at base of distal side, distal and proximal tooth each 1-celled. Gemmae present, star-shaped. Paroicous. Perianth exserted, compressed, with 2 ventral keels, rounded, truncate or retuse at apex, 0.45-0.68 x 0.55-1 mm. Habitat: Montane forest, epiphyllous or corticolous, 2100-2250 m. Distribution in Rwanda: Nyungwe NP:

Uwinka. Distribution in Africa: DR Congo, Kenya, Tanzania, Zimbabwe. Also Comoros, Madagascar.

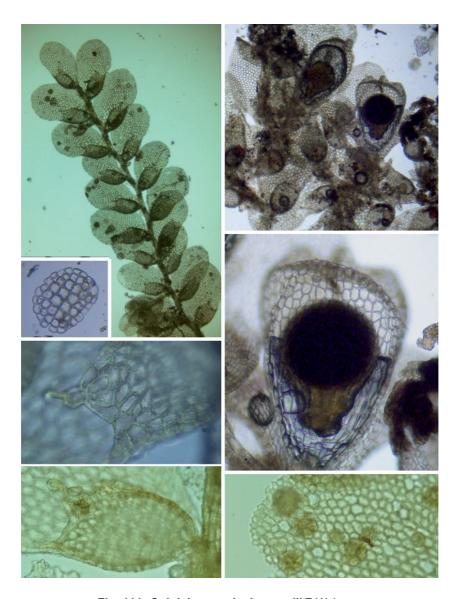


Fig. 111. Cololejeunea duvigneaudii E.W.Jones

Plants robust, shoots 1.2-1.6(-1.8) mm wide. Lobe reniform or ovate, 0.45-0.63(-0.7) x (0.6-) 0.7-0.96 mm, margin finely and irregularly denticulate. Lobule inflated, ovate, 0.1-0.24 x 0.21-0.35(-0.42) mm, sometimes reduced, apical tooth consisting of (1-)2(-3) cells, hyaline papilla at apex or just below apical cell. Gemmae present, star-shaped. Monoicous. Perianth exserted, without keels, rounded, truncate or retuse at apex, 0.3-0.36 x 0.55-0.72 mm. **Habitat:** Montane forest, epiphyllous or corticolous, 1900-2100 m. **Distribution in Rwanda: Nyungwe NP:** Karamba, Kamiranzovu, Uwinka, between Gisakura and Karamba. **Distribution in Africa:** Bioko, Rio Muni, Gabon, DR Congo, Kenya, Tanzania, Malawi, Zimbabwe. Also Comoros, Madagascar, Réunion.

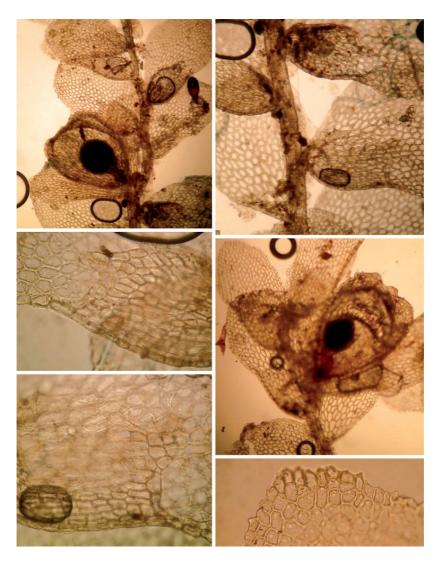


Fig. 112. Cololejeunea fischeri Tixier

Plants medium-sized, up to 1 mm wide. Stems up to 1 cm long, branched. Leaves alternate, distant, with insertion at an angle of 80°. Lobes obovate, apex rounded, 0.35 mm long and 0.35 mm wide. Lobules saccate, inflated, truncate at apex, 250 μm long and 150 μm wide, with 2 teeth, apical tooth unicellular, hardly visible, median tooth 2-cellular, hyaline papilla at median tooth. Asexual reproduction with up to 16-18-celled gemmae. Monoicous. Perianths ovate, apex truncate, with 2 ventral keels and short rostrum, 0.5 mm long and 0.3 mm wide. Habitat: Montane forest, epiphyllous, 2000 m. Distribution in Rwanda: Nyungwe NP: Kamiranzovu. Distribution in Africa: DR Congo. Note: Tixier (1995) cites erroneously "DR Congo, Station Irangi" as type locality, but indicates the correct collection number from the type locality in Rwanda. Geissler (1996) published a correction of the type data.


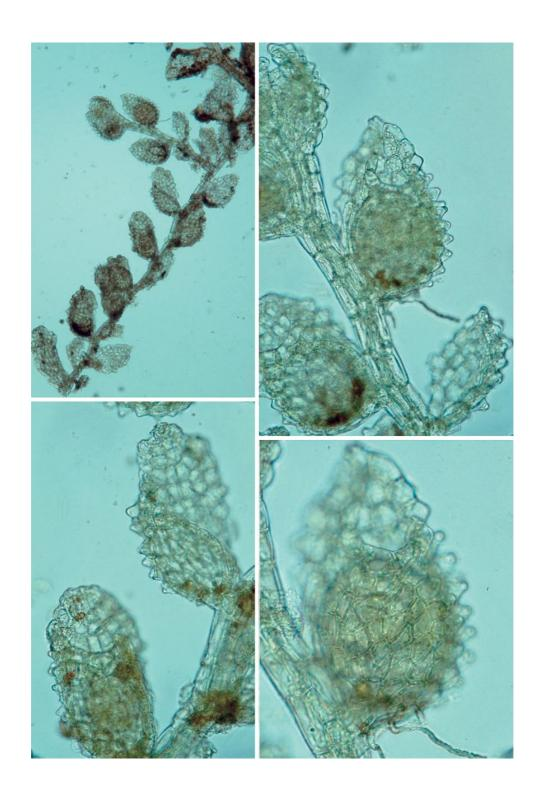


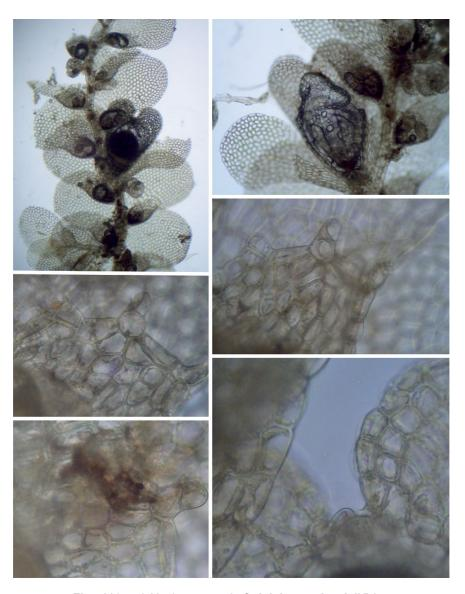
Fig. 113. Cololejeunea frahmii Tixier

Plants small, up to 0.8 mm wide, with papillose cells. Stems up to 0.5 cm long, richly branched. Leaves alternate, distant, with insertion at an angle of 90°. Lobes lanceolate-ovate, apex acuminate, 150 μm long and 180 μm wide. Lobules saccate, inflated, keel rounded, crenulate, 80 μm long and 100 μm wide, truncate towards apex, with unicellular apical tooth, reduced lobules sometimes present. Synoicous. Androecia lateral. Perianths obovate, papillose, apex rounded, with ventral keels and short rostrum, 0.25 mm long and 0.15 mm wide. Habitat: Montane forest, epiphyllous on *Saintpauliopsis lebrunii*, 2100 m. **Distribution in Rwanda: Nyungwe NP:** Uwinka.



Figs 114 and 115 (next page). Cololejeunea grossepapillosa (Horik.) Pócs Synonyms: Cololejeunea capensis S.W. Arnell; Aphanolejeunea capensis (S.W. Arnell) S.W. Arnell; A. mammillata auct. non (Aongstr.) Steph. Plants minute, shoots 0.3-0.45 mm wide, epiphyllous. Lobes ovate to lanceolate, 0.09-0.18(-0.21) × 0.25(-0.3) mm, surface papillose, margin crenulated with rounded papillae, apex rounded to acuminate. Lobules inflated, 0.1-0.13 × 0.12-0.23 mm, with 1 apical tooth or 2 teeth, the teeth 1-2-celled and often curved, hyaline papilla at inner base of apical tooth. Asexual reproduction by disciform gemmae on leaf-lobe surface. Paroicous. Perianths inflated, 5-keeled, papillose, 0.2-0.28 × 0.3-0.53 mm. Habitat: Montane rainforest, epiphyllous, 1950-2300 m. Distribution in Rwanda: Gishwati Forest: Gikungu. tRwankuba, Uwinka. Distribution in Africa: DR Congo, Burundi, Tanzania, Zimbabwe, Malawi, South Africa.





Figs 116 and 117 (next page). Cololejeunea harrisii Pócs

Plants medium-sized, forming dense mats, shoots (0.9-)1-1.3(-1.6) mm wide. Lobe entire, asymmetrically ovate-reniform, apex rounded, (0.37-)0.4-0.6 x (0.48-)0.6-0.9 mm. Lobule variable, if well developed rather long, 0.14-0.22 x 0.2-0.35 mm, ovate, inflated, apical tooth with 2 cells, hyaline papilla at base of apical tooth, free margin of lobule usually with obtuse tooth, lobule sometimes reduced. Monoicous. Perianth exserted, heart-shaped, compressed, laterally with 2 rounded auricles, 0.4-0.5 x 0.5-0.6 mm, beak conical, with protruding cells. **Habitat:** Montane forest, epiphyllous on *Marattia fraxinea*, 1900-2000 m. **Distribution in Rwanda: Nyungwe NP:** Kamiranzovu, Uwinka. **Distribution in Africa:** Burundi, Tanzania.






Fig. 118. Cololejeunea heterolobula Tixier

Plants small, epiphyllous, densely appressed to substrate, up to 0.8 mm wide. Stems up to 1 cm long, branched. Lobes ovate, apex rounded, 0.5 mm long and 0.3 mm wide, pseudovitta short, at base of lobe. Lobules saccate, inflated, keel straight, 0.2 mm long and 0.15 mm wide, with 2 teeth, apical tooth unicellular, hardly visible, median tooth 2-cellular, reduced lobules sometimes present. Asexual reproduction with up to 20-celled. Monoicous. Perianths ovoid, apex rounded, with ventral keels and short rostrum, 0.35 mm long and 0.2 mm wide. Habitat: Montane forest, epiphyllous, 2000 m. Distribution in Rwanda: Nyungwe NP: Kamiranzovu. Distribution in Africa: DR Congo.

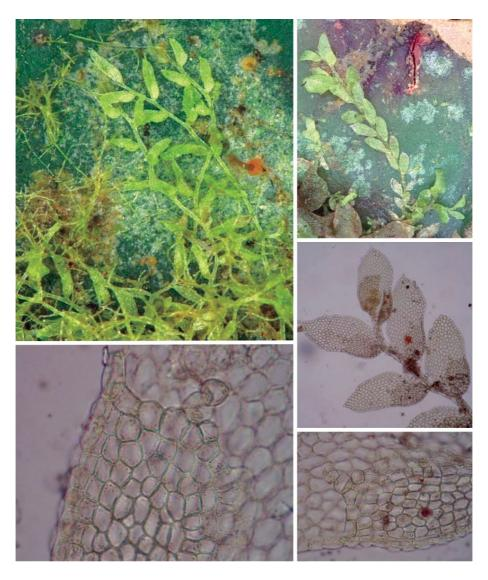


Fig. 119. Cololejeunea hildebrandii (Aust.) Steph.

Synonym: Cololejeunea filicaulis Steph. Plants small. Leaves distant. Lobes narrowly ovate or oblong, 0.3-0.6 x 0.12-0.2 mm, base cuneate, apex tapering to rounded or subacute point, margins entire to crenulate. Lobule about 0.3-0.5 the length of the lobe, sometimes reduced to few cells, inflated, apex flat, truncate, apical tooth of 2-3 cells, inserted in the middle of apex, hyaline papilla at base of apical tooth. Asexual reproduction by gemmae mainly from marginal cells. Autoicous. Perianths 0.5-0.7 x 0.3-0.4 mm, obconical, smooth or slightly mammillose. Habitat: Montane forest, epiphyllous, 1900-2500 m. Distribution in Rwanda: Nyungwe NP: Rwasenkoko, Karamba, Kamiranzovu, Uwinka. Distribution in Africa: Cameroon, DR Congo, Ethiopia, Kenya, Tanzania. Also Comoros, Madagascar, Réunion.

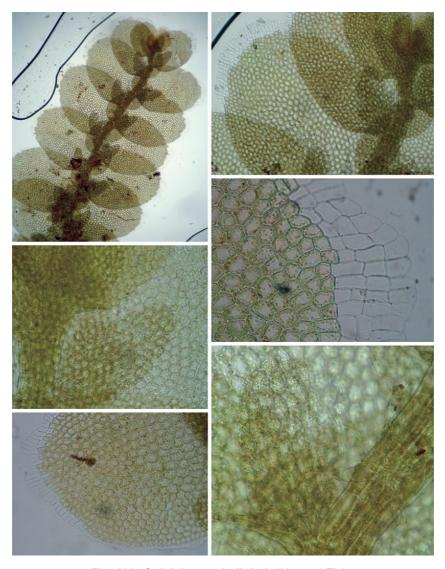


Fig. 120. Cololejeunea latilobula (Herzog) Tixier

Synonym: Cololejeunea himalayensis (Pandé & Misra) R.M.Schust. Plants medium-sized, shoots up to 1-1.6 mm wide. Lobe ovate, broadly rounded at dorsal base, 0.7-1 x 0.6-1 mm, apex broadly rounded, hyaline margin entire, 2-3 cells wide at apex of lobe, merging into a single row along the dorsal margin extending nearly to stem, on ventral margin often abruptly ending. Chlorophyllose cells without papillose cuticle. Lobule narrow, ovate to ovate lanceolate or ovate-triangular, 8-15 cells wide at middle, apex obtuse, hyaline papilla in a notch near apex. Gemmae on lobes. Autoicous. Perianth pyriform, compressed.

Habitat: Montane forest, epiphyllous, 1700 m. Distribution in Rwanda: Nyungwe NP: Cyamudongo Forest. Distribution in Africa: Nigeria, Cameroon, Rio Muni, DR Congo, Burundi, Uganda, Tanzania, Malawi, Zambia. Also Comoros, Seychelles extending to Asia (Himalaya, Japan).

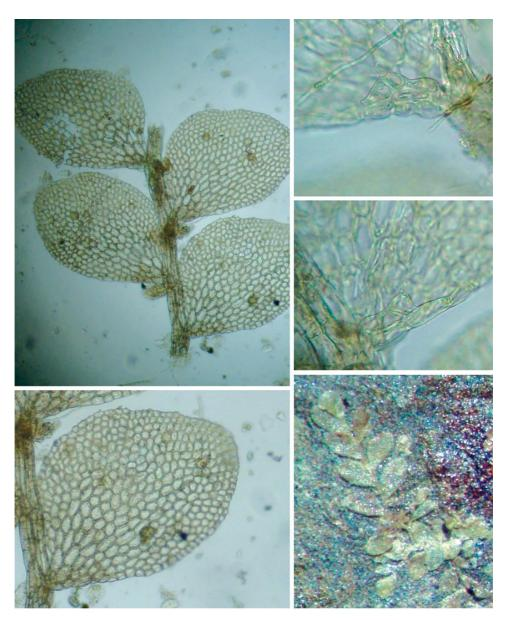




Fig. 121. Cololejeunea lobulilineata Tixier

Plants small, up to 0.7 mm wide. Stems up to 0.5 cm long. Lobes rounded-ovate, apex rounded, 0.4 mm long and 0.35 mm wide, pseudovitta short, at base of lobe. Lobules reduced to an rectangular band of 5 cells length and 2 cells width, with apical tooth hardly visible. Asexual reproduction with up to 16-20-celled gemmae. Monoicous. Perianths ovoid, apex rounded, with ventral keels and short rostrum, 0.3 mm long and 0.2 mm wide. Habitat: Submontane rain forest, epiphyllous, 1950 m. Distribution in Rwanda:

Nyungwe NP: Gisakura. Distribution in Africa: DR Congo.



Figs 122 and 123 (next page). *Cololejeunea magna* (Tixier) Infante & Heras Synonyms: *Cololejeunea harrisii* var. *magna* Tixier; *C. harrisii* sensu Vanden Berghen. Plants medium-sized, forming dense mats, shoots (0.9-)1-1.3(-1.6) mm wide. Lobe entire, asymmetrically ovate-reniform, apex rounded, (0.37-)0.4-0.6 x (0.48-)0.6-0.9 mm. Lobule variable, if well developed rather long, 0.14-0.22 x 0.2-0.35 mm, ovate, inflated, apical tooth with 1-2 cells, hyaline papilla at apex of apical tooth, free margin of lobule usually with obtuse tooth, lobule sometimes reduced to a rectangular-ovate row, 0.09-0.12 x 0.14-0.25 mm, distally prolonged into long apical tooth of 2-3 cells width at base, hyaline papilla at apex. Monoicous. Perianth exserted, heart-shaped, compressed, laterally with 2 rounded auricles, 0.7-0.9 x 0.7-1 mm, beak conical, lacking protruding cells. Habitat: Montane forest, epiphyllous on *Marattia fraxinea*, 1700-2300 m. **Distribution in Rwanda:** Nyungwe NP: Karamba, Kamiranzovu, Uwinka, Rwankuba, km 22 Pindura-Bweyeye, Gisakura.







Fig. 124. Cololejeunea malanjae Steph.

Synonym: Cololejeunea grossidens (Steph.) Steph. ex E.W.Jones. Plants small. Leaves distant. Lobes narrowly ovate or oblong, 0.3-0.6 x 0.12-0.2 mm, base cuneate, apex tapering to rounded or subacute point, margins dentate. Lobule about 0.3-0.5 the length of the lobe, sometimes reduced to few cells, inflated, apex flat, truncate, apical tooth of 2-3 cells, inserted in the middle of apex, hyaline papilla at base of apical tooth. Asexual reproduction by gemmae mainly from marginal cells. Autoicous. Perianths 0.5-0.7 x 0.3-0.4 mm, obconical, smooth or slightly mammillose. Habitat: Montane forest, epiphyllous, 1900-2500 m. Distribution in Rwanda: Nyungwe NP: Rwasenkoko, Karamba, Kamiranzovu, Uwinka. Distribution in Africa: DR Congo, Burundi, Uganda, Kenya, Tanzania, Zimbabwe, Malawi.



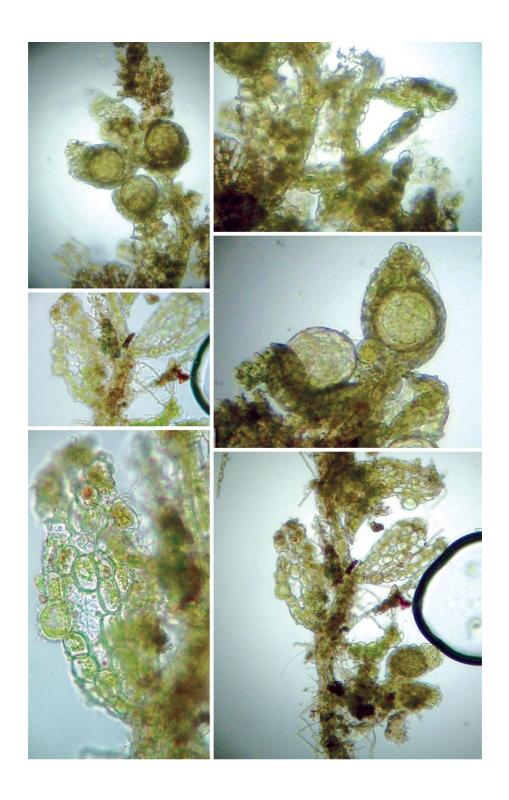
Figs 125 and 126 (next page). Cololejeunea microscopica (Taylor) A.Evans var. africana (Pócs) Pócs & Bernecker

Synonyms: *Aphanolejeunea exigua* A. Evans var. *africana* Pócs; *A.microscopica* var. *exigua* (A.Evans) A.Lücking & Pócs. Plants minute, 0.18-0.35 mm wide, epiphytic or epiphyllous. Lobes of lobulate leaves 0.14-0.24 x 0.09-0.13 mm, ovate to ovatelanceolate, surface smooth, marginal cells of keel and lobe strongly conical, elobulate leaves few. Lobules inflated, as wide as lobe, and 0.65-0.75 the length of the lobe, with 1 apical tooth, 2-celled and strongly curved. Asexual reproduction by disciform gemmae on marginal cells of the lobe. Autoicous. Perianths inflated, broadly pyriform, about 0.25 x 0.25 mm, obscurely 5-keeled. *Habitat*: Ramicolous on ericaceous shrubs, at base of trees or epiphyllous, 2000-2500 m. *Distribution in Rwanda: Nyungwe NP:* Rwasenkoko, Uwinka. *Distribution in Africa:* Ivory Coast, DR Congo, Kenya, Tanzania.





Figs 127 and 128 (next page). Cololejeunea minuscula Pócs
Synonym: Aphanolejeunea minuta R.M.Schust. Plants extremely minute, resembling
a terrestrial alga, 2-5 mm long and 0.13-0.19 mm wide, with remote linear-lingulate to
lanceolate elobulate leaves, epiphyllous. Lobes of lobulate leaves 85-130 x 26-40 μm,
ovate to ovate-lanceolate, surface smooth, marginal cells of keel and lobe strongly conical,
elobulate leaves with lobule reduced to single cell. Lobules usually only on bracts, inflated,
as wide as lobe, and 0.5-0.6 the length of the lobe, with a 1-celled apical tooth. Asexual
reproduction by disciform gemmae on marginal cells of the lobe. Dioicous. Habitat:
Montane forest, usually epiphyllous, 2250-2300 m. Distribution in Rwanda: Nyungwe
NP: Gisakura. Also USA (Florida).



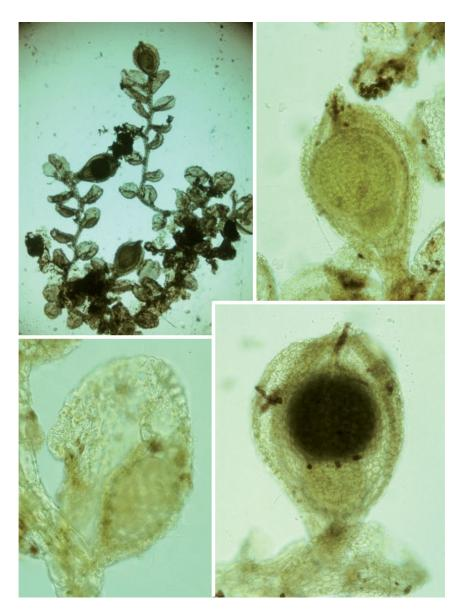


Fig. 129. Cololejeunea minutissima (Sm.) Schiffn. ssp. minutissima

Plants very small, shoots 0.25-0.6 mm wide. Leaves distant to contiguous, complicate.

Lobe 0.2-0.38 x 0.17-0.25 mm, strongly convex, apex rounded. Lobule inflated, 0.8-0.95 of lobe length, apical tooth prominent, long or short, with hyaline papilla at base. Autoicous. Female bracts with well developed lobule. Perianth exserted, pyriform, 0.3 x 0.27 mm.

Habitat: Epiphyte on small twigs in montane rainforest and ericaceous shrub, 2500-2900 m. Distribution in Rwanda: Nyungwe NP: Rwasenkoko. Distribution in Africa: Ivory Coast, DR Congo, Uganda, Kenya, Tanzania, Malawi, Zimbabwe, South Africa. Also Western Europe, North America, Cape Verde, Madagascar, Réunion, Rodriguez.

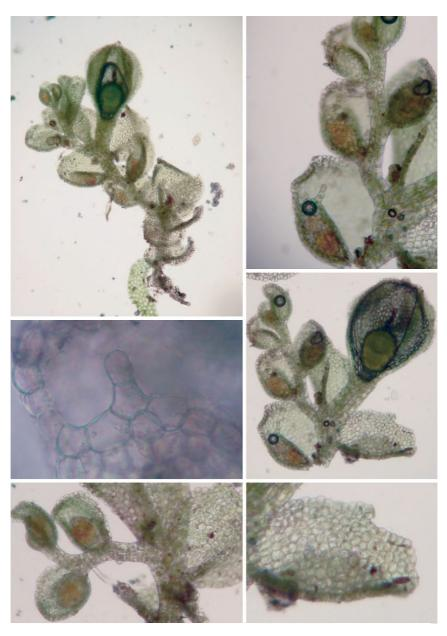


Fig. 130. Cololejeunea minutissima ssp. utriculifera Vanden Berghen Similar to Cololojeunea minutissma ssp. minutissima, but differs in the utriculiferous leaves where the leaf is transformed into a globose utricule with the lobule as large as the lobe, and the stipitate perianth. Habitat: Epiphyte on small twigs in montane rainforest and ericaceous shrub, 2000-2400 m. Distribution in Rwanda: Gishwati Forest: Gikungu. Nyungwe NP: Rwasenkoko. Distribution in Africa: Burundi, Tanzania.




Fig. 131. Cololejeunea mocambiquensis S.W.Arnell

Plants small, shoots 0.3-0.5 mm wide and 2 mm long. Lobe subquadrate, acute at apex, dorsal base truncate, densely denticulate at margin by acute papillose cells, 0.15-0.18 x 0.21-0.25 mm, dorsal cells with straight conical papilla. Lobule irregularly dentate, half the size of the lobe. Cells about 10 μm in diameter, trigones lacking. Dioicous. Male bracts similar to vegetative leaves. **Habitat:** Montane forest, epiphyllous, 1700 m. **Distribution in Rwanda: Nyungwe NP:** Cyamudongo Forest. **Distribution in Africa:** Uganda, Kenya, Tanzania, Malawi, Mozambique, South Africa. Also Madagascar.




Fig. 132. Cololejeunea nigerica (E.W.Jones) R.M.Schust.

Plants medium-sized, shoots 1.4-1.8 mm wide. Lobe ovate, 0.7-1 x 0.45-0.7 mm, base auriculate, apex usually narrowed, hyaline cells in 2-3 rows, usually a sharply demarcated group at lobe apex, ending abruptly at the distal end of the ventral margin, on the dorsal margin either ending abruptly or extending as a single narrow line. Lobule narrow, lingulate, 8-9 cells wide proximally, 2-6 cells wide distally, often narrowed at a tooth near the narrower disal part, thus appearing sometimes bifid, stylus in the form of a papilla. Autoicous. Perianth pyriform, compressed, 0.6-0.75 mm long, without dorsal keels or with a short median keel on dorsal side, ventrally scarcely keeled. Habitat: Montane forest, epiphyllous, 1700 m. Distribution in Rwanda: Nyungwe NP: Cyamudongo Forest. Distribution in Africa: Sierra Leone, Ivory Coast, Ghana, Togo, Nigeria, Cameroon, DR Congo, Uganda, Tanzania.

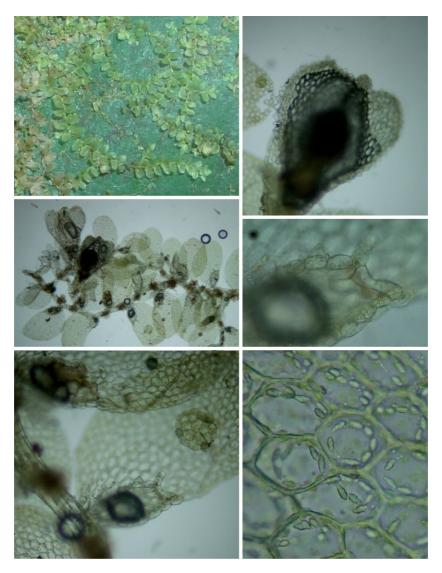





Fig. 133. Cololejeunea obligua (Nees & Mont.) Schiffn.

Plants medium-sized, shoots up to 0.9-1.5(-2) mm wide. Leaves spreading at (45-)60-90° to the stem. Lobes ovate to oblong-ovate, 0.6-1.2 x 0.4-0.7 mm, base rounded or truncate, margin crenulated with papillate cells. Lobule 0.25-0.3 the length of the lobe, apical tooth of 2 short cells, with spherical hyaline papilla at the base or the middle of its proximal side, proximal tooth on free margin of lobule 1-celled, variable. Gemmae on both sides of the leaf. Autoicous. Perianths c. 0.7 x 0.5 mm, obcordate, compressed, ventrally inflated. Habitat: Montane forest, epiphyllous, 1700 m. Distribution in Rwanda: Nyungwe NP: Cyamudongo Forest. Distribution in Africa: Guinea, Sierra Leone, Ivory Coast, Ghana, Togo, Nigeria, São Tomé, Bioko, Rio Muni, Cameroon, DR Congo, Burundi, Uganda, Tanzania, Zambia. Also Comoros, Madagascar, Réunion, Mauritius, Seychelles.

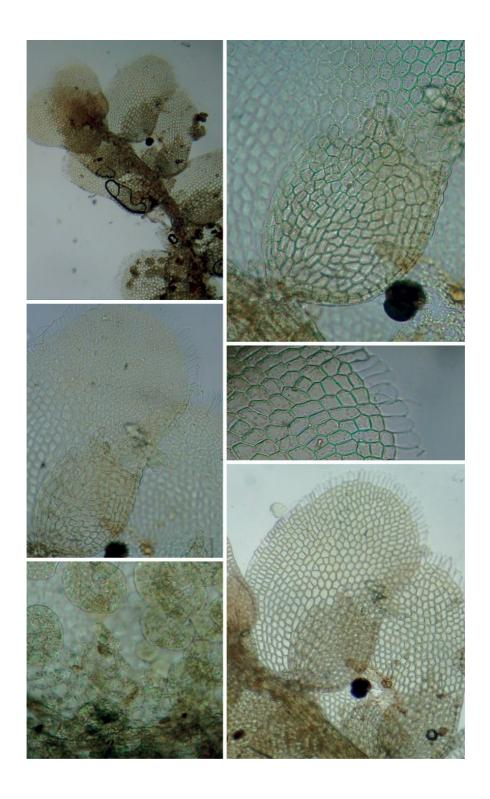


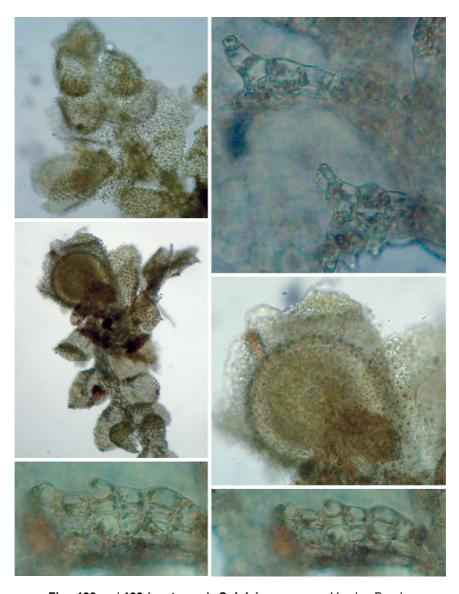
Figs 134 and 135 (next page). Cololejeunea obtusifolia (E.W.Jones) Tixier Synonym: Cololejeunea pusilla var. obtusifolia E.W.Jones. Plants small, shoots 0.5-0.8(-1) mm wide. Leaves approximate, spreading at 50-80° to the stem. Lobe up to 0.4-0.6 mm long, ovate, with broad rounded apex. Lobule reduced to a few (4-8) cells, 36-55 x 22-40 μm. Gemmae on non-marginal lobe cells. Autoicous. Perianth pyriform and terete, 0.4-0.6 x 0.3-0.4 mm, with 5 keels. Habitat: Epiphyllous in submontane and montane forest, 1600-2000 m. Distribution in Rwanda: Nyungwe NP: Cyamudongo Forest, Kamiranzovu, Uwinka, Gisakura. Distribution in Africa: Guinea-Bissau, Guinea, Sierra Leone, Ivory Coast, Ghana, Nigeria, Bioko, Cameroon, Rio Muni, DR Congo, Burundi, Ethiopia, Kenya, Tanzania. Also Madagascar.







Figs 136 and 137 (next page). Cololejeunea occidentalis (E.W.Jones) Vanden Berghen Plants medium-sized to large, shoots (1.5-)1.8-2 mm wide. Lobe ovate-reniform, c. 0.9-1.2 x 0.65-0.85 mm, apex broadly rounded, hyaline margin fimbriate, forming a border 1 row wide around most of the lobe, abruptly ending on ventral margin. Lobule ovate, 0.4-0.55 x 0.25-0.3, distal margin with 2 teeth, the apical tooth with a globose or clubshaped hyaline papilla at the side or base of the apical cell. Chlorophyllose cells with smooth cuticle. Habitat: Montane forest, epiphyllous, 1700 m. Distribution in Rwanda: Nyungwe NP: Cyamudongo Forest. Distribution in Africa: Nigeria, Kenya, Tanzania, Zimbabwe, Malawi, South Africa.






Figs 138 and 139 (next page). Cololejeunea parva Vanden Berghen Plants small, shoots 0.38-0.53 mm wide. Lobe ovate, acute at apex, dorsal base truncate, densely denticulate at margin by acute papillose cells, 0.15-0.185 x 0.21-0.27 mm, dorsal cells with straight conical papilla. Lobule variable, often rather small, forming a few-celled row, 0.036-0.045 x 0.045-0.075 mm, ending in an acute apical tooth, consisting of 1 cell or 2 adjacent cells surmounted by 1 cell, hyaline papilla at apex of apical tooth. Monoicous. Perianth exserted, inflated, clubshaped, rounded or truncate at apex, with 2 ventral keels, papillose, 0.25-0.36 x 0.42-0.55 mm. Habitat: On mosses and epiphyllous in montane forest, 2000-2200 m. Distribution in Rwanda: Gishwati Forest: Gikungu, vallée Bikeneko. Distribution in Africa: Uganda.

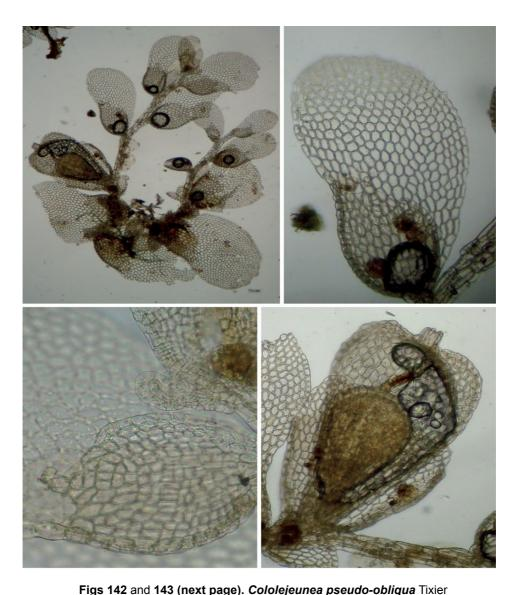




Figs 140 and 141 (next page). Cololejeunea platyneura (Spruce) S.W.Arnell Synonym: Cololejeunea usambarica E.W.Jones. Plants small, shoots 0.4-0.6 mm wide. Lobe convex, decurved, ovate, slightly falcate, 0.25-0.32 x 0.15-0.18 mm. Cells papillose, vitta 3-4 cells long, in 1-2 rows, usually not clearly demarcated, bordered by elongate papillose cells intermediate in size, vitta cells without papilla. Lobule 0.4-0.5 the length of the lobe, inflated, distal cell of free margin projecting as an acute tooth, apical tooth of 2 cells, usually overlapping with distal tooth. Monoicous (?). Perianth pyriform, ventrally inflated, papillose. Habitat: Epiphyllous in submontane forest, 2000 m. Distribution in Rwanda: Nyungwe NP: Kamiranzovu. Distribution in Africa: Guinea, Sierra Leone, Nigeria, DR Congo, Tanzania. Also Madagascar.

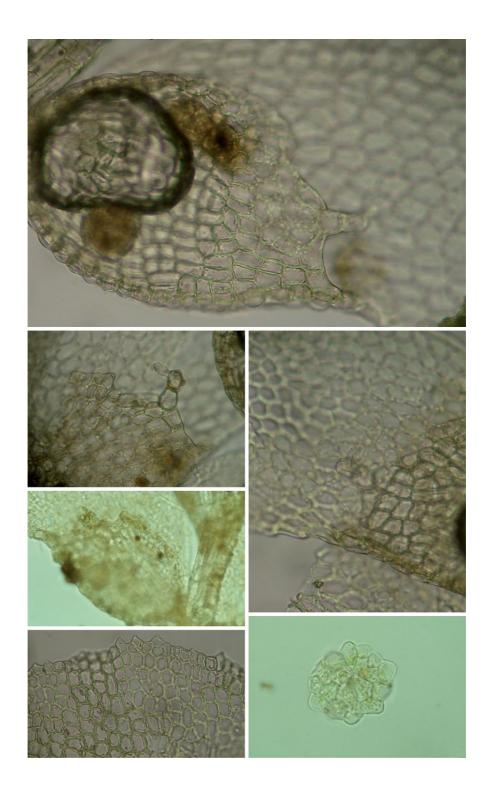






Plants medium-sized, up to 0.8 mm wide. Stems up to 1 cm long. Lobes ovate, apex rounded, 0.5 x 0.3 mm. Lobules saccate, inflated, reaching middle of lobe, with 2 teeth, apical tooth unicellular, hardly visible, median tooth 2-cellular, hyaline papilla at median tooth. Asexual reproduction with up to 24-celled gemmae. Monoicous. Perianths ovoid, apex truncate, without ventral keels, 0.5 x 0.3 mm wide, papillose at apex. Habitat:

Epiphyllous in montane forest, 2000 m. Distribution in Rwanda: Nyungwe NP:
Karamba, Kamiranzovu. Distribution in Africa: DR Congo. Note: Tixier (1995) cites erroneously DR Congo, Kahuzi-Biéga as type locality (misspelled as 'Kahuzi Riega'), 'forêt à Cootea ussambarica' = Ocotea usambarensis), but indicates correctly the collection number of the type locality in Rwanda.



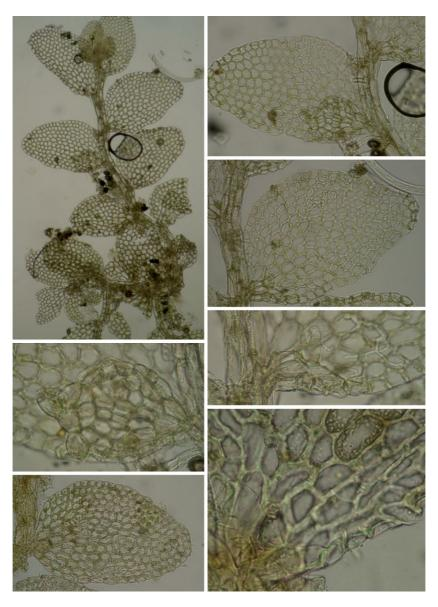


Fig. 144. Cololejeunea pseudo-pusilla Tixier

Plants small, up to 0.7 mm wide. Stems up to 0.5 cm long, up to 60 µm in diameter. Lobes ovate, acuminate at apex, 0.3 mm long and 0.2 mm wide. Lobules saccate, inflated, well developed or reduced, well developed lobule 150 µm long and 100 µm wide, with apical tooth hardly visible, median tooth 2-cellular, hyaline papilla at base of median tooth. Asexual reproduction with up to 22-24-celled gemmae. Monoicous. Perianths ovoid, apex rounded, without ventral keels, 0.4 mm long and 0.2 mm wide. Habitat: Submontane rain forest, 1950 m. Distribution in Rwanda: Nyungwe NP: Gisakura. Distribution in Africa: DR Congo.

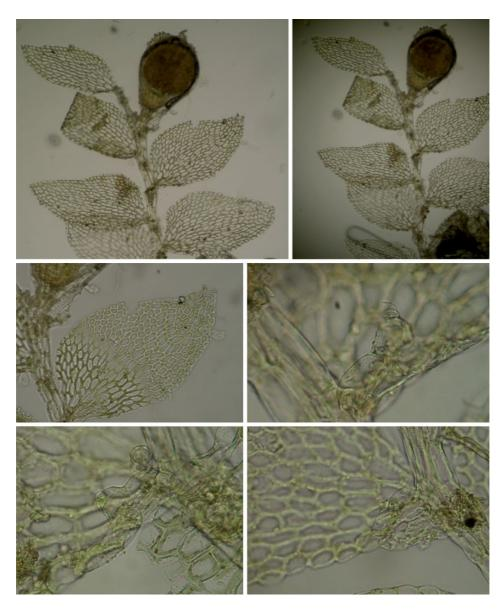
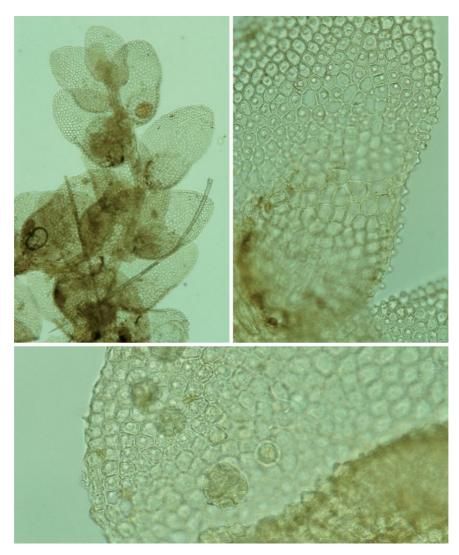


Fig. 145. Cololejeunea pusilla Steph.

Synonym: *Cololejeunea pusilla* Steph. *var. pusilla*. Plants small, shoots 0.5-0.8(-1) mm wide. Leaves approximate, spreading at 50-80° to the stem. Lobe up to 0.4-0.6 mm long, ovate-lanceolate, with acute apex. Lobule reduced to a few (4-8) cells, 36-55 x 22-40 µm. Gemmae on non-marginal lobe cells. Autoicous. Perianth pyriform and terete, 0.4-0.6 x 0.3-0.4 mm, with 5 keels. **Habitat:** Epiphyllous in montane forest, 2000-2100 m. **Distribution in Rwanda: Nyungwe NP:** Karamba, Uwinka. **Distribution in Africa:** Guinea, Ghana, Togo, Nigeria, Bioko, Cameroon, Gabon, Rio Muni.



Figs 146 and 147 (next page). Cololejeunea runssorensis (Steph.) Pócs Synonyms: Cololejeunea leonardii Vanden Berghen; C. elegans auct. non Steph. Plants medium-sized, shoots 0.8-1.2 mm wide. Stem 2-5 mm long. Lobe elliptical, rounded at apex, crenulate at margin by papillose cells, 0.3-0.4(-0.5) x 0.54-0.64 mm. Lobule well developed, c. 1/3-2/5 of lobe length, 0.13-0.18 x 0.2-0.27 mm, sometimes inflated in basal part, with 2 teeth, apical tooth consisting of 1-3 cells, proximal tooth of 1 cell, sometimes lobule reduced to a few cells and then only 1 tooth developed. Cells of lobe each with papilla on dorsal side. Monoicous. Perianth exserted, compressed, obovate, 0.375 x 0.6 mm, lateral keels slightly auriculate, ventral keel obtuse, cells papillose. Habitat: Epiphyllous in montane forest, 1900-2500 m. Distribution in Rwanda: Nyungwe NP: Rwasenkoko, Karamba, Kamiranzovu, Rwankuba, Uwinka, Gisakura. Distribution in Africa: DR Congo, Burundi, Uganda, Kenya, Malawi.







Fig. 148. Cololejeunea sphaerocarpa Tixier


Plants small, up to 0.5 mm wide. Stems up to 1 cm long, branched, up to 60 µm in diameter. Lobes rounded-ovate, apex rounded, pseudovitta short, at base of lobe. Lobules usually reduced, triangular, keel straight, with apical tooth unicellular, well developed lobules sometimes present. Asexual reproduction with up to 24-celled gemmae. Monoicous. Perianths spherical, apex rounded, with indistinct ventral keels and short rostrum, 0.25 mm long and 0.2 mm wide. Habitat: Epiphyllous in montane forest, 2100 m. Distribution in Rwanda: Nyungwe NP: Uwinka. Distribution in Africa: DR Congo.



Figs 149 and 150 (next page). Cololejeunea tenuiparietata Tixier

Plants medium-sized, up to 1.7 mm wide. Stems up to 1 cm long. Lobes elongate, slightly rectangular, apex rounded, 1 mm long and 0.6 mm wide, pseudovitta short, at base of lobe. Lobules saccate, about 1/5 of lobe length, keel straight, 0.2 mm long and 0.15 mm wide, with 2 teeth, apical tooth unicellular, hardly visible, median tooth 3-cellular, with 2 basal and 1 apical cell. Asexual reproduction with up to 20-22-celled gemmae. Monoicous. Perianths compressed, with wide and rounded wings, with ventral keels and short rostrum, 0.7 mm long and 0.35 mm wide. Habitat: Epiphyllous in montane forest on Marattia fraxinea, 2000-2100 m. Distribution in Rwanda: Nyungwe NP: Uwinka, Gisakura.

Distribution in Africa: DR Congo.






Fig. 151. Cololejeunea zenkeri (Steph.) E.W.Jones

Plants medium-sized, shoots up to 1-1.4 mm wide. Leaves approximate, in an angle of c. 60° to the stem. Lobe 0.55-0.8 x 0.4-0.55 mm, ovate, apex obtuse, margin irregularly serrate with conically protuberant cells. Lobule c. 0.35-0.5 the length of the lobe, sometimes reduced to a few cells, apical tooth with 2 short cells, hyaline papilla spherical, at base of apical tooth. Gemmae present. Autoicous. Perianth pyriform, strongly inflated, lateral keels narrow, at papillose apex. Habitat: Epiphyllous or epiphytic in montane rainforest, 2000-2300 m. Distribution in Rwanda: Gishwati Forest: Gikungu. Nyungwe NP: Karamba, Kamiranzovu, Uwinka. Distribution in Africa: Sierra Leone, Principe, Bioko, Cameroon, Rio Muni, DR Congo, Burundi, Uganda, Tanzania. Also Madagascar, Réunion.



Figs 152 and 153 (next page). Colura berghenii Jovet-Ast

Plants pale green, resembling *C. calyptrifolia*. Leaves distichous, ascending to erect, 0.7-1.4 mm long, all possessing a claviform sac, dorsal lobe smaller than ventral lobe, ovate to orbicular, overlapping stem and decurved, ventral lobe ovoid, sac-like, abruptly narrowed into a beak of 1/4 to 1/3 of total leaf length. Cells of lobe 16-24 x 20 μm, each cell distinctly papillose, walls with large nodular trigones. Autoicous. Perianth densely papillose, narrowly pyriform with five spreading 0.15 mm long horns, 1.5 mm long and 0.5 mm wide. **Habitat:** Epiphyllous (?) or on small dead twigs of ericaceous shrub in montane forest, 2000-2950 m. **Distribution in Rwanda: Nyungwe NP:** Gisakura, Mt. Bigugu, Rwasenkoko. **Distribution in Africa:** Ethiopia (Bale Mts.),Tanzania (Kilimanjaro, Rungwe). **Note:** First recorded by Tixier (1995) based on a depauperate and doubtful specimen from rather low altitude. On Mt. Bigugu at 2950 m and in Rwasenkoko Swamp at 2450 m the plant is well developed and fertile.







Fig. 154. Colura calyptrifolia (Hook.) Dumort.

Plants epiphytic on twigs of ericaceous shrubs or epiphyllous, pale green. Stems up to 4 mm long. Leaves distichous, ascending to erect, 0.7-1.4 mm long, all possessing a claviform sac, dorsal lobe smaller than ventral lobe, ovate to orbicular, overlapping stem and decurved, ventral lobe ovoid, sac-like, abruptly narrowed into a beak of 1/4 to 1/3 of total leaf length. Cells of lobe 16-24 x 20 µm, walls without nodular trigones Valve movable, ovate, bordered by c. 16-18 hyaline cells, the central tissue of c. 10-12 cells with uniformly thickened walls. Underleaves bilobed, about 0.5 mm long, with subulate lobes up to 2 cells wide at base. Autoicous. Perianth lateral on the main axis, narrowly pyriform with five weak papillose spreading 0.15 mm long horns, 1.5 mm long and 0.5 mm wide, rostrum short, 1-celled. Habitat: Epiphyllous or epiphytic on dead twigs of ericaceous shrubs in montane forest, 2000-2450 m. Distribution in Rwanda: Nyungwe NP: Gisakura, Rwasenkoko. Distribution in Africa: DR Congo, Burundi, Tanzania, Malawi, Zimbabwe, South Africa. Also Central and South America, Western Europe, Azores, Madeira, Canary Islands, Mauritius, Réunion.



Figs 155 and 156. (next page) Colura digitalis (Mitt.) Steph.


Plants epiphyllous, pale green. Stems up to 6 mm long. Leaves distichous, 1.1-1.8 mm long, lobe c. 0.65 the length of the leaf, 0.35-0.75 mm wide, sac about 0.3 the length of the leaf, apex rounded. Cells of lobe 20-30 x 35-40 μm, walls with nodular trigones and intermediate thickenings. Valve ovate, bordered by 15-18 hyaline cells, the central tissue of 16-18 cells with uniformly thickened walls. Underleaves bilobed, about 0.8 mm long, with acute lobes, 5-8 cells wide at base. Autoicous. Perianth 1.3 mm long and 0.8 mm wide, 3-winged distally. Habitat: Epiphyllous in montane forest, 1950-2000 m. Distribution in Rwanda: Nyungwe NP: Karamba, Gisakura, Rwankuba, Kamiranzovu. Distribution in Africa: Guinea, Sierra Leone, Ghana, Nigeria, Principe, Annobon, São Tomé, Bioko, Cameroon, Gabon, Rio Muni, Central African Republic, Congo-Brazzaville, DR Congo, Burundi, Uganda, Tanzania. Also Comoros, Madagascar, Mauritius, Réunion, Seychelles.

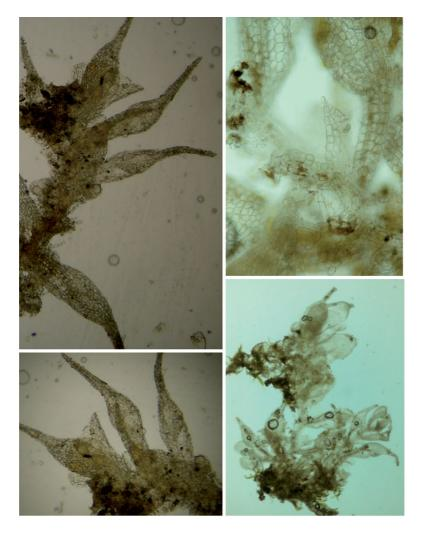




Figs 157 and 158 (next page). Colura saroltae Pócs

Plants epiphytic on twigs of ericaceous shrubs, pale green, in patches of 1.5-3 cm wide. Stems up to 15 mm long. Leaves distichous, 1.6-2 mm long, all possessing a claviform sac, free part 0.1 mm long and wide, with rounded apex. Lobe 0.6-1 mm wide, margin plane, crenulated towards apex. Cells of lobe 5 x 30 µm, walls with nodular trigones and intermediate thickenings. Valve not detachable, ligulate, up to 200 µm long and 150 µm wide, bordered by 27-30 hyaline cells, the central tissue of 64-73 cells with uniformly thickened walls. Underleaves bilobed, about 1 mm long, with acute lobes 10-12 cells wide at base. Dioicous. Perianth lateral on the main axis, narrowly pyriform with five weak keels, 1.5 mm long and 0.8 mm wide, rostrum lacking. Habitat: Ericaceous shrubs in swamp vegetation of montane forest, on small branches, 2000-2950 m. Distribution in Rwanda: Nyungwe NP: Rwasenkoko, Mt. Bigugu. Distribution in Africa: Tanzania (Kilimanjaro).






Figs 159 and 160 (next page). Colura tenuicornis (A.Evans) Steph.


Plants pale green. Stems up to 4 mm long. Leaves distichous, ascending to erect, 0.7-1.4 mm long, all possessing a claviform sac, dorsal lobe smaller than ventral lobe, ovate to orbicular, overlapping stem and decurved, ventral lobe ovoid, sac-like, abruptly narrowed into a beak of c. 1/2 of total leaf length. Cells of lobe 16-24 x 20 μm, walls without nodular trigones Valve movable, ovate, bordered by c. 12-15 hyaline cells, the central tissue of c. 8-11 cells with uniformly thickened walls. Underleaves bilobed, about 0.5 mm long, with subulate lobes up to 2 cells wide at base. Autoicous. Perianth lateral on the main axis, narrowly pyriform with 5 narrow acute papillose spreading 0.2-0.25 mm long horns, 1.5 mm long and 0.8 mm wide, rostrum short, 1-celled. Habitat: Epiphyllous or epiphytic on twigs of ericaceous shrubs in montane forest, 2000-2500 m. Distribution in Rwanda: Nyungwe NP: Rwasenkoko, Karamba, Uwinka, Kamiranzovu. Distribution in Africa: Sierra Leone, São Tomé, Cameroon, Gabon, DR Congo, Burundi, Kenya, Tanzania, South Africa. Also Comoros, Madagascar, Mauritius, Réunion, Seychelles.






Figs 161 and 162 (next page). *Cylindrocolea atroviridis* (Sim) Váňa Synonym: *Cephaloziella atroviridis* (Sim) E.W.Jones. Plants pale green to brown or reddish. Stems irregularly branched, 60-105 μm in diameter, 6-7 cells thick in section, cells thin-walled. Leaves obcuneate with narrow base to triangular-ovate, bilobed to 1/3-1/2, 250-380 × 200-320 μm, obliquely to nearly transversely inserted, insertion not reaching the dorsal midline of the stem, lobes with acute to somewhat obtuse apices. Cells thin-walled, without trigones, 15-18 × 20 μm. Underleaves lacking. Autoicous. Perianths conical to conical-cylindrical, with mouth wide, truncate. *Habitat:* On rotten wood in montane forest, 2500 m. *Distribution in Rwanda: Nyungwe NP:* Uwinka. *Distribution in Africa:* Sierra Leone, Ghana, Nigeria, Cameroon, Central African Republic, DR Congo, Zimbabwe, Mozambique, Lesotho, South Africa. Also Madagascar.





Figs 163 and 164 (next page). *Cylindrocolea gittinsii* (E.W.Jones) R.M.Schust. Plants terrestrial, vivid green. Stems irregularly branched, 70-85 μm in diameter, 4-8 mm long. Leaves distant, subrectangular, bilobed to 1/3-2/5,  $80-120 \times 90-160$  μm, obliquely to nearly transversely inserted, insertion not reaching the dorsal midline of the stem, lobes with acute to somewhat obtuse apices. Cells thin-walled, without trigones,  $10-12 \times 10-14$  μm. Underleaves lacking. Monoicous. Perianths conical to conical-cylindrical, with mouth narrowed at apex. Habitat: On earth in *Eucalyptus* plantations and rock fissures in dry forest, 1650-1800 m. **Distribution in Rwanda: Central Rwanda:** Huye (Butare). **Akagera:** Nyarubuye. **Distribution in Africa:** Cameroon, Uganda, Kenya.



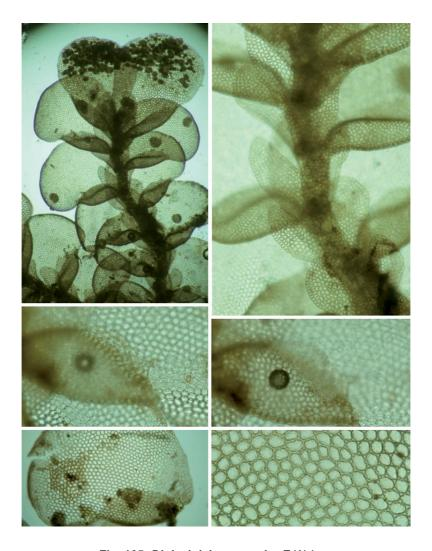


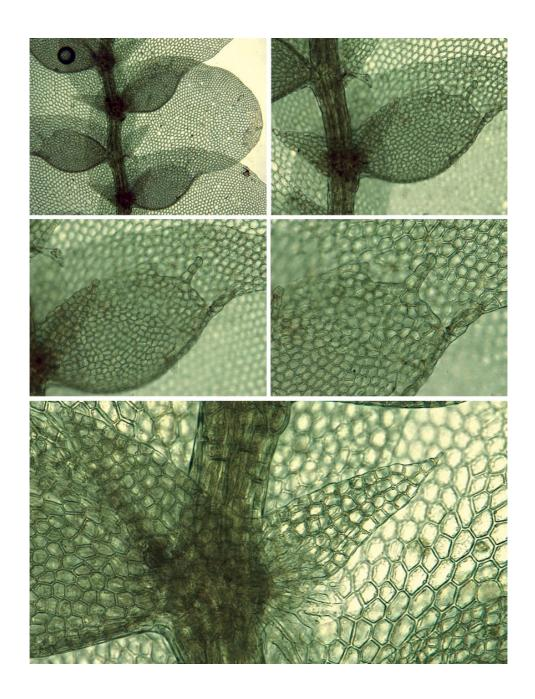
Fig. 165. Diplasiolejeunea aulae E.W.Jones

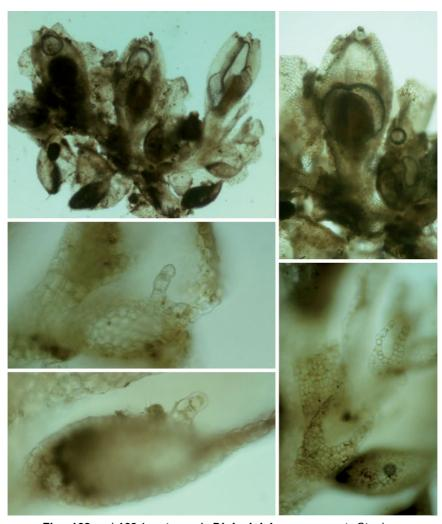
Plants medium-sized, 1.3-1.5 mm wide. Sterile leaves imbricate, alternate. Lobes ovate to obovate, rounded at apex, 0.9 x 0.6-0.7 mm, dorsal margin convex, ventral margin forming a wide but distinct angle with the weakly arched keel. Lobules inflated proximally and along the keel, ovate, c. 0.5 the length of the lobe, apical tooth 2-4 cells long, partly or entirely of 2 ranks of cells, proximal tooth of 1-2 cells on the angle, often incurved, usually also a small tooth at the base of the apex of the lobule close to its junction with the lobe. Underleaves bifid, 4-5 x wider than stem, lobes 0.3-0.35 μm long, 8-10 cells wide at base, apex obtusely pointed or rounded. Gemmiferous leaves of a shoot, 1.3-1.6 x 0.6 mm, dorsal and ventral margin usually deflexed, lobule long, narrow, fusiform. Habitat: Epiphyllous or epiphytic on small branches in montane forest, 2000 m. Distribution in Rwanda: Nyungwe Forest: Gisakura. Distribution in Africa: Ghana, Uganda. Also Madagascar.



Figs 166 and 167 (next page). Diplasiolejeunea cavifolia Steph.

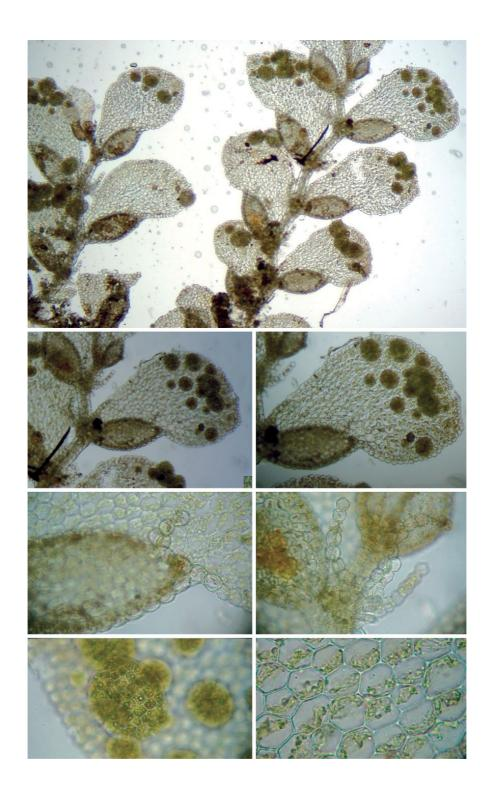
Synonym: *Diplasiolejeunea brachyclada* A.Evans. Plants epiphyllous, medium-sized, 2-2.5 mm wide, pale green. Leaves slightly imbricate, alternate. Lobes entire, ovate to subelliptic, rounded at apex, 0.85-1.25 x 1.2-1.6 mm, dorsal margin distinctly convex, ventral margin slightly convex. Lobules only slightly inflated, ovate, 0.28-0.4 x 0.45-0.68 mm, apical tooth terminated by one or two cells, median tooth 40-60 µm long, consisting of one cell or 2 cells in a row, bearing 1 larger cell (rarely 2-3) forming the letter T. Cells with small trigones, ocelli numerous, dispersed and isolated. Underleaves bifid, 4-5 x wider than stem, lobes 0.3-0.35 µm long, 9-10 cells wide at base, terminated by 1 or 2-3 adjacent cells. Dioicous (?). Perianths longly exserted, subcylindrical, with 5 keels, 0.7-0.12 x 0.375-0.6 mm, beak short, 15-30 µm long. **Habitat:** Epiphyllous or epiphytic in montane forest, 2500 m. **Distribution in Rwanda: Nyungwe NP:** Rwasenkoko. **Distribution in Africa:** Ghana, Nigeria, São Tomé, Rio Muni, DR Congo, Uganda, Kenya, Tanzania, South Africa. Also Comoros, Madagascar, Mauritius.

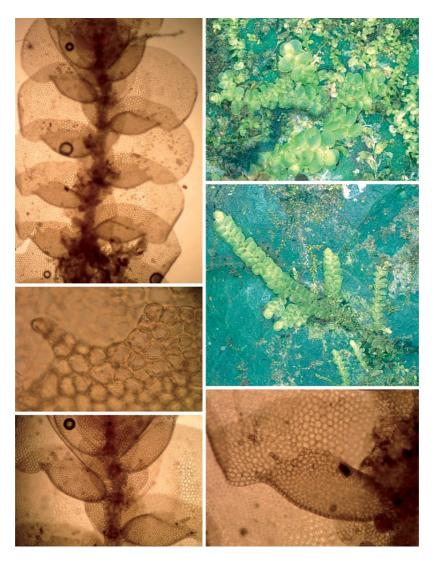




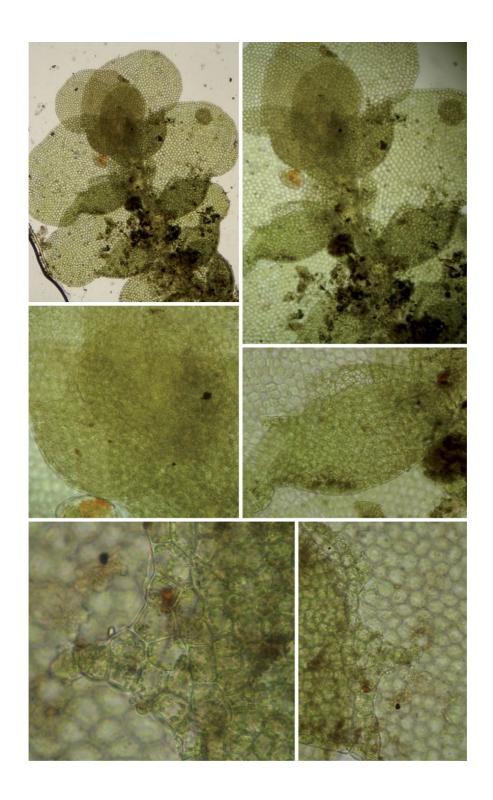
Figs 168 and 169 (next page). Diplasiolejeunea cornuta Steph.


Plants epiphytic or epiphyllous, small, 1.2 mm wide, pale green to pale brown. Leaves distant to slightly imbricate, alternate. Lobes entire, ovate, asymmetrical, rounded or slightly apiculate at apex, 0.55-0.73 x 0.35-0.54 mm. Lobules inflated, fusiform, 0.25-0.33 x 0.1-0.2 mm, generally with 2 teeth, apical tooth with 2 cells, median tooth arched, with 2 cells in a row, 25-50 μm long, hyaline papilla inserted at internal face of lobule. Cells thinwalled, with small trigones, central cells 20-26 x 18-24 μm, ocelli numerous, dispersed and isolated, basal ocelli often present, 40 x 60 μm. Underleaves bifid, 2-3 x wider than stem, lobes acicular, 0.08-0.11 mm long, 2-3 cells large at base, ending with a row of 2-6 cells. Monoicous. Perianths longly exserted, obovate to subcylindrical, 0.675 x 0.375 mm, with 5 keels, prolonged to horns, beak 50 μm long. Habitat: Epiphyllous or epiphytic in montane forest, 2000-2500 m. Distribution in Rwanda: Nyungwe NP: Rwasenkoko, Karamba, Kamiranzovu, Gisakura. Distribution in Africa: Ghana, DR Congo, Kenya, Tanzania, Malawi, Zimbabwe. Also Comoros, Madagascar, Mauritius, Réunion, Seychelles.







Figs 170 and 171 (next page). Diplasiolejeunea cyanguguensis Tixier Plants epiphyllous, medium-sized, pale green to yellowish, up to 1 cm long, up to 1.6 mm large. Leaves densely imbricate, alternate, inserted at angle of 90°. Lobes entire, ovate, rounded at apex, not covering stem, up to 1 mm long and 0.8 mm large. Lobules large, only slightly inflated, reaching half of lobe length, 0.5 mm long and 0.3 mm wide, truncate at apex, with 2 teeth, apical tooth hardly visible, median tooth elongated, doubled at apex, both half-teeth 3-4 cells long, submedian tooth more or less arched, long or short, hyaline papilla not observed. Cells thin-walled, ocelli absent, marginal cells 15 μm in diameter, basal cells 40 x 15 μm. Underleaves at each lateral leaf, bifid, each lobe 0.3 mm long, obtuse at apex, up to 10 cells large at base and 3 cells large at apex. Habitat: Epiphyllous in montane forest, 1900-2000 m. Distribution in Rwanda: Nyungwe NP: Gisakura.



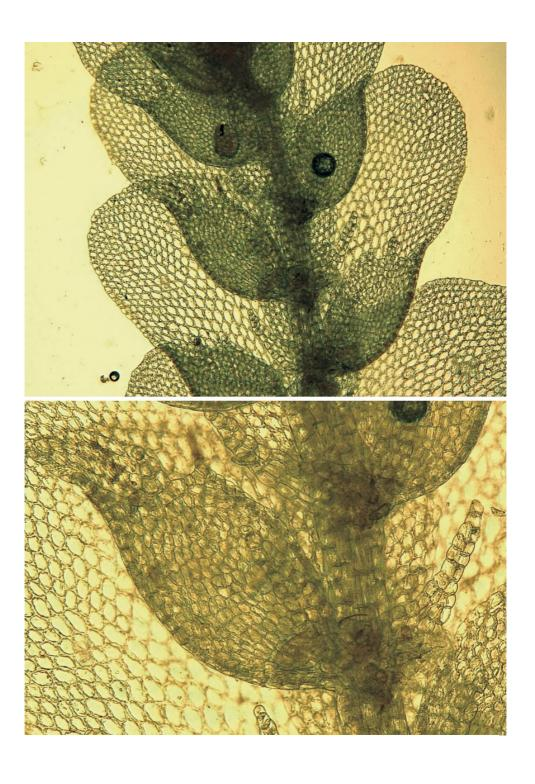



Figs 172 and 173 (next page). *Diplasiolejeunea deslooveri* Vanden Berghen Plants epiphyllous, shoots 1.2-1.8 mm wide. Leaves distant or contiguous. Lobe ovate, apex rounded or subtruncate, 0.35-0.55 x 0.65-0.9 mm. One basal ocellus and (2-)3-6(-10) single ocelli present. Lobule large, 0.18-0.24 x 0.3-0.42 mm, inflated, free margin arched, with obtuse tooth, apical tooth triangular, with 2-4 rows of cells, rows at base with 2-4 cells, the two ultimate rows usually unicellular, tooth sometimes ending with a cell bearing 2 joined cells at apex. Underleaves distant, 3-4 x as wide as the stem, 0.18-0.22 0.25-0.42 mm, sinus rounded, lobes 0.15 mm long, at base 6-8 cells wide, ending in 1-2 cells, obtuse. Monoicous. Perianth subcylindric, with truncate apex and 5 kells dilated to auricles, 0.4-0.6 x 0.9-1 mm. Habitat: Epiphyllous in montane forest, 1950-1970 m. Distribution in Rwanda: Nyungwe NP: Rwankuba, Kamiranzovu. Distribution in Africa: Tanzania. Also Madagascar, Mauritius.






Figs 174 and 175 (next page). *Diplasiolejeunea kraussiana* (Lindenb.) Steph. Plants epiphytic or epiphyllous, small, 1.2 mm wide, pale green to pale brown. Leaves distant to slightly imbricate, alternate. Lobes entire, ovate, asymmetrical, rounded or slightly apiculate at apex, 0.55-0.73 x 0.35-0.54 mm. Lobules inflated, fusiform, 0.25-0.33 x 0.1-0.2 mm, generally with 2 teeth, apical tooth with two cells, median tooth arched, with two cells in a row, 25-50 μm long, hyaline papilla inserted at internal face of lobule. Cells thin-walled, with small trigones, central cells 20-26 x 18-24 μm, ocelli numerous, dispersed and isolated, basal ocelli often present, 40 x 60 μm. Underleaves bifid, 2-3 x wider than stem, lobes acicular, 80-110 μm long, 2-3 cells large at base, ending with a row of 2-6 cells. Monoicous. Perianths longly exserted, obovate to subcylindrical, 0.67 x 0.37 mm, with 5 keels, prolonged to horns, beak 50 μm long. Habitat: Epiphyllous or epiphytic in montane forest, 2000 m. Distribution in Rwanda: Nyungwe NP: Karamba, Kamiranzovu. Distribution in Africa: DR Congo, Burundi, Uganda, Tanzania, Malawi, Zimbabwe, South Africa. Also Madagascar.





Figs 176 and 177 (next page). *Diplasiolejeunea runssorensis* Steph. Plants epiphytic or epiphyllous, medium-sized, 1.6-1.8 mm wide, olive green to pale brown. Stems 1-2 cm long. Leaves densely imbricate, alternate. Lobes entire, convex, ovate, rounded and incurved at apex, 0.9-1.4 x 0.8-1.15 mm. Lobules ovate, basal part inflated, fusiform, 0.42-0.5 x 0.25-0.3 mm, apical tooth acute to obtuse, median tooth acute, 40-60 μm long, ending with a row of 2-3 cells, obtuse submedian tooth distinct close to keel, hyaline papilla inserted at internal face of lobule. Cells with thin or uniformly thickened walls with small trigones, central cells 22-29 x 20-26 μm, ocelli absent Underleaves bifid, 3 x as wide as the stem, 0.315-0.5 x 0.3-0.4 mm, lobes rounded at apex, 9-12 cells wide at base, separated by a sinus of 60-100°. Asexual reproduction by gemmae inserted on dorsal face of lobe. Monoicous. Perianths longly exserted, obovate to clavate, 1-1.2x 0.6-0.75 mm, with 5 slightly winged keels, beak 25 μm long. Habitat: Epiphyllous or epiphytic on small twigs in montane forest, 1950-2500 m. Distribution in Rwanda: Nyungwe NP: Rwasenkoko, Karamba, Gisakura, Rwankuba. Distribution in Africa: DR Congo, Burundi, Uganda, Kenya, Tanzania. Also Madagascar.






Figs 178 and 179 (next page). *Diplasiolejeunea symoensii* Vanden Berghen Plants small, 1.2-1.8 mm wide, pale green. Leaves distant to slightly imbricate. Lobes entire, asymmetrical, ovate, rounded to truncate at apex, 0.65-1 x 0.3-0.6 mm. Lobules only slightly inflated, ovate to subrectangular, 0.42-0.45 x 0.27-0.3 mm, apical tooth 50-90 μm long, with two rows of 3-5 cells, ending in an isolated cell or 2 adjacent cells. Cells with small trigones, central cells 17-22 x 23-30 μm, 1-3 ocelli at base of lobe. Underleaves bifid, 3 x wider than stem, lobes 120-180 μm long, 3-5 cells wide at base, terminated by 1 or 2 uniseriate cells. Vegetative propagation by gemmae comprising c. 38 cells. Monoicous (?). Perianths longly exserted, stipitate, clavate, with 5 keels, 750 x 330-345 μm. Habitat: Epiphyllous or epiphytic in montane forest and *Hagenia-Hypericum* forest,1950-3300 m. **Distribution in Rwanda: Volcano NP:** Karisimbi, in the saddle between Bisoke and Karisimbi. **Nyungwe NP:** Karamba, Kamiranzovu, Gisakura, Rwankuba. **Distribution in Africa:** DR Congo, Burundi, Uganda, Kenya, Tanzania, Malawi. Also Comoros, Madagascar.



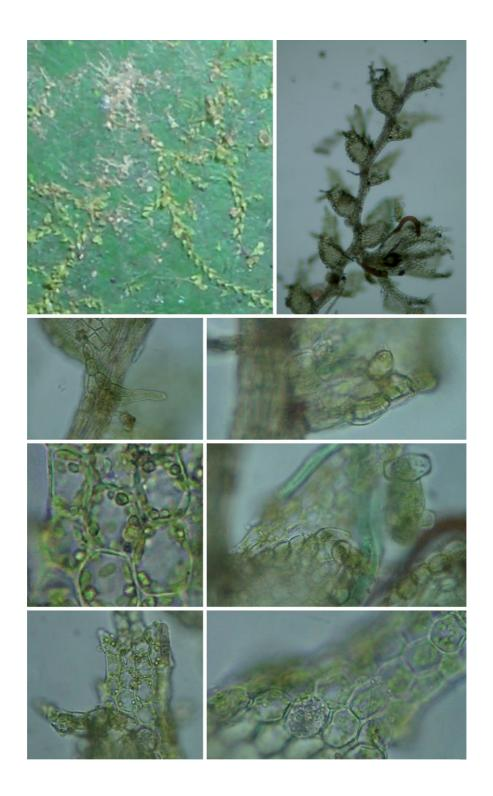


Figs 180 and 181 (next page). *Diplophyllum africanum* S.W.Arnell Plants small, rupicolous, pale green, in losse tufts. Stems prostrate to suberect, usually simple, to 1 cm long. Leaves about 0.39 x 0.84 mm, distant to subimbricate, bilobed, lobes conduplicate, margin slightly denticulate. Lobes of similar shape as ventral lobules, appressed to lobule, about 0.7 of its length, apex rounded except when gemmiferous, acute or obtuse and apiculate, keel curved. Cells isodiametric to slightly elongate in vitta region, 10 x 15 μm Underleaves absent. Asexual reproduction by brown, unicellular gemmae on deformed lobe apices of upper leaves, 25-33 μm long. Habitat: On rocks and moist ground in Paramo from 3500 to 3700 m. Distribution in Rwanda: Volcano NP: Bisoke. Distribution in Africa: Kenya, Tanzania.







Figs 182 and 183 (next page). Drepanolejeunea cultrella (Mitt.) Steph. Plants small, shoots 0.3-0.45 mm wide and several mm long. Leaves distant to contiguous, with short insertion line. Lobe lanceolate, distinctly convex on dorsal side and nearly straight on ventral side, entire on dorsal margin, ventral margin with strong triangular tooth at its base and occasionally some spiniform teeth, asymmetrical, slightly falcate, apex acuminate, 0.12-0.16 x 0.2-0.35 mm. Lobule inflated, fusiform, 0.3-0.5 the length of the lobe, apical tooth 1-celled, curved. 1-3 scattered ocelli present. Underleaves distant, with triangular lobes, 0.06-0.07 mm long, at base 2-3 cells wide, followed by a uniseriate lobe. Autoicous. Perianth obconical, dentate, the lobes acuminate, with 5 keels, 0.2 x 0.45 mm, short and acute horns present. Habitat: Epiphyllous or epiphytic in montane forest, 1900-2000 m. Distribution in Rwanda: Nyungwe NP: Karamba, Gisakura, km 106 Butare-Cyangugu, Kamiranzovu. Distribution in Africa: Guinea, Sierra Leone, Ivory Coast, São Tomé, Cameroon, DR Congo, Burundi, Kenya, Tanzania. Also Comoros, Madagascar.







Figs 184 and 185 (next page). *Drepanolejeunea deslooveri* Vanden Berghen Synonym: *Drepanolejeunea hamatifolia* auct. non (Hook.) Schiffn. Plants small, shoots 0.32-0.52 mm wide. Leaves slightly imbricate. Lobe distinctly concave on ventral side, forming an angle of 10-40° with the stem, entire or sinuate, asymmetrical, subtriangular-lanceolate, slightly falcate, apex acuminate, 0.09-0.13 x 0.27-0.36 mm. Lobule inflated, fusiform, apical tooth 1-celled, hyaline papilla subglobose, 0.05-0.085 x 0.1-0.15 mm. 1-2 ocelli present. Underleaves distant, with subulate lobes, 0.05-0.07 mm long, at base 2 cells wide. Monoicous. Perianth turbinate, with 5 keels, 0.3-0.36 x 0.45-0.52 mm, horns absent. Habitat: Epiphyllous or epiphytic in montane forest, 2500 m. Distribution in Rwanda: Nyungwe NP: Rwasenkoko. Distribution in Africa: DR Congo, Zimbabwe, Mozambique, South Africa.






Figs 186 and 187 (next page). *Drepanolejeunea physaefolia* (Gottsche) Steph. Synonyms: *Drepanolejeunea friesii* Vanden Berghen; *D. vesiculosa* auct. non (Mitt.) Steph. Plants yellowish to light-brownish green, 4-5.5(-7) mm long and 0.35-0.45 mm wide. Leaves mostly imbricate, (0.25-)0.28-0.29 x 0.22-0.25 mm, with strongly decurved acute pointed apex. Basal ocelli present in most leaves, 2 in a row, containing one large oil body. Lobules ± ovate in shape, 0.14-0.160 x 0.08-0.09 mm, 0.5 the length of the lobe, apical tooth 1-celled, curved towards lower margin of lobe. Underleaves 1.2-2 x as wide as the stem, 0.070-0.088 x (0.06-) 0.07-1 mm, with widely diverging, small triangular lobes ending in a one-celled apex. Perianths 0.5-0.55(-0.7) x 0.25-0.28 mm, obovoid with five long deep equal keels and a strong rostrum. Habitat: Epiphytic or epiphyllous in montane forest, 1900-2500 m. Distribution in Rwanda: Nyungwe NP: Rwasenkoko, Karamba, Kamiranzovu, Gisakura, Uwinka. Distribution in Africa: Guinea, Ivory Coast, Principe, Bioko, São Tomé, Cameroon, Rio Muni, DR Congo, Uganda, Kenya, Tanzania, Zimbabwe, Malawi, Mozambique, South Africa. Also Comoros, Madagascar, Mauritius, Réunion, Seychelles.





Figs 188 and 189 (next page). *Drepanolejeunea ruandensis* Vanden Berghen Plants small, shoots 0.3-0.4 mm wide and several mm long. Leaves distant to contiguous, with short insertion line. Lobe lanceolate, distinctly convex on dorsal side and nearly straight on ventral side, irregularly dentate, asymmetrical, slightly falcate, apex acuminate, 0.1-0.15 x 0.2-0.37 mm. Lobule inflated, fusiform, 0.07-0.09 x 0.13-0.17 mm, apical tooth 1-celled, arched, keel convex and mamillate. 1-3 scattered ocelli present. Underleaves distant, with triangular lobes, 0.06-0.07 mm long, at base 2-3 cells wide. Monoicous. Perianth turbinate, with 5 keels, 0.3-0.37 x 0.5-0.6 mm, short horns present. Habitat: Epiphyllous or epiphytic in montane forest, 2000 m. Distribution in Rwanda: Nyungwe NP: Karamba, Kamiranzovu. Distribution in Africa: DR Congo.





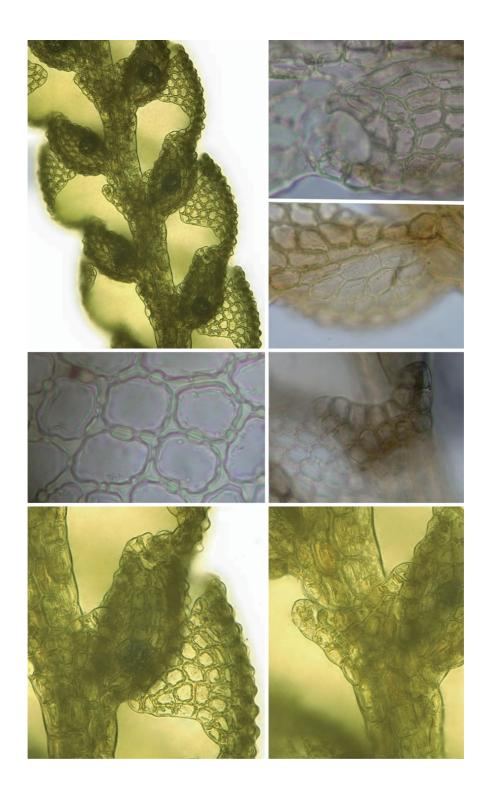
Figs 190 and 191 (next page). *Drepanolejeunea symoensii* (Vanden Berghen) Grolle Synonym: *Leptolejeunea symoensii* Vanden Berghen. Plants small, shoots 0.32-0.52 mm wide and 2-4 mm long. Leaves distant or contiguous. Lobe lanceolate-rhombical, subsymmetrical, margin entire or with few teeth, apex acuminate, 0.16-0.26 x 0.45-0.67 mm. Lobule subquadrangular, 0.06-0.13 x 0.15-0.27 mm, apical tooth 1-2-celled, hyaline papilla subglobose. 1-3 scattered ocelli present. Underleaves distant, with basilar disc, and subulate lobes, 0.08-0.16 mm long, at base 2 cells wide, followed by a row of 1-5 cells. Dioicous. Perianth turbinate, with 5 keels, 0.45 x 0.75 mm, horns absent. Habitat: Epiphyllous in montane forest, 1950-2000 m. **Distribution in Rwanda: Nyungwe NP:** Gisakura, Rwankuba, Kamiranzovu. **Distribution in Africa:** DR Congo, Burundi, Uganda.





Figs 192 and 193 (next page). Drepanolejeunea vandenberghenii Buchbender & Eb.Fisch.

Plants yellowish to light-brownish green, up to 14 mm long and 0.45-0.6 mm wide. Leaves mostly imbricate, (0.37-)0.4-0.45 x 0.37-0.4(-0.42) mm, with strongly decurved rounded to acute but rather widely pointed apex. Lobules ± ovate in shape with the upper border being more straight than the lower, 0.16-0.175(-0.188) x 0.087-0.1 mm, 1/2 of the length of the lobe, with apical tooth curved towards lower margin of lobe. Underleaves 1.5-2 x as wide as the stem, 0.087-0.1 x (0.112-)0.125-0.138 mm, obtrapeziform with widely diverging, small triangular lobes ending mostly in a two-celled apex, separated by a shallow to rectangulate sinus. Perianth 0.7(-0.9) x 0.35(-0.4) mm, obovoid with 5 long deep equal keels and a strong rostrum. **Habitat:** Quartzitic rocks with *Sphagnum* and *Breutelia* in montane forest, also epiphytic on small twigs of *Symphonia globulifera* in the canopy, 1900-2020 m. **Distribution in Rwanda: Nyungwe NP:** Karamba, along old road to Ntendezi, between Gisakura and Karamba, E Karamba. **Distribution in Africa:** Malawi.





Figs 194 and 195 (next page). Frullania angulata Mitt.

Plants dark brown, laxly pinnate, forming pendent fronds up to 10-20 cm long. Leaf lobes 1-1.3(-2) x 0.7-0.9(-1.5) mm, spreading when moist, rolled around stem when dry, mucronate or apiculate at apex, auriculate at base. Lobules 0.2-0.35 mm long, 2.5-4 x as long as wide, mouth not projecting beyond lobe margin. Underleaves 2-3(-4) x as wide as the stem, bilobed for 0.3-0.4 of their length, lobes acute, margins revolute, auricled at base. Dioicous. Perianths claviform-cylindrical, trigonous, smooth. Habitat: Epiphyte on small branches in montane forest, 2000-2500 m. Distribution in Rwanda: Nyungwe NP: Rwasenkoko, Uwinka, Gisakura, Kamiranzovu, Ntendezi. Distribution in Africa: Nigeria, Annobón, São Tomé, Bioko, Cameroon, DR Congo, Burundi, Ethiopia, Uganda, Kenya, Tanzania, Angola, Malawi, Zimbabwe, Mozambique. Also Comoros, Madagascar, Mauritius, Réunion.






Fig 196. Frullania apicalis Mitt.

Plants dark brown to black, irregularly pinnate. Leaves distant to almost imbricate. Leaf lobes 0.5-0.8(-1) x 0.4-0.65(-0.75) mm, rounded at apex, truncate to weakly rounded at base. Lobules 0.2-0.3 mm long, 1.6-2.5 x as long as wide, mouth projecting beyond lobe margin. Underleaves 2-3 x as wide as the stem, bilobed for 0.25-0.35 of their length. Dioicous. Perianths claviform or fusiform, trigonous in upper part, terete below, smooth. Habitat: Epiphyte, rarely on rocks, 2020-2650 m. Distribution in Rwanda: Volcano NP: Sabinyo. Nyungwe NP: Karamba, Uwinka. Distribution in Africa: Guinea, Liberia, Sierra Leone, Ivory Coast, Ghana, Nigeria, Annobón, São Tomé, Bioko, Rio Muni, DR Congo, Burundi, Ethiopia, Uganda, Kenya, Tanzania, Zimbabwe, Mozambique. Also Comoros, Madagascar, Mauritius, Réunion, Rodriguez, Seychelles.

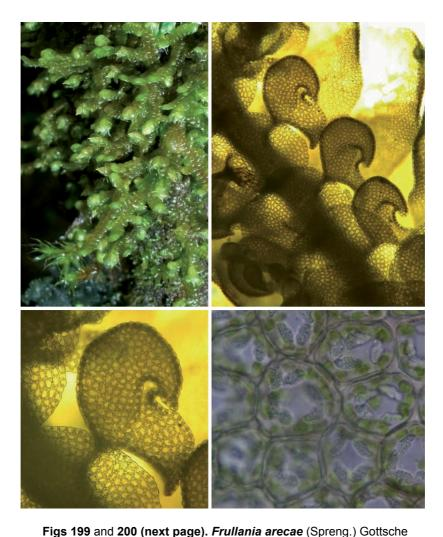


Figs 197 and 198 (next page). Frullania apiculata (Reinw., Blume & Nees.) Dumort. Plants dark brown to reddish, regularly pinnate-bipinnate, main axes forming fronds up to 2-5 cm long. Leaves imbricate. Leaf lobes oval, 0.5-0.8(-1) x 0.35-0.65(-0.8) mm, rounded and mucronate at apex, truncate at base. Lobules 0.18-0.25 mm long, 2-2.6 x as long as wide, on a stalk equalling or exceeding in length the diameter of the lobule, parallel to the stem, mouth projecting beyond lobe margin. Underleaves 2-3 x as wide as the stem, bilobed for 0.25-0.35 of their length. Autoicous. Perianths claviform, trigonous, smooth. Habitat: Epiphytic in montane forest, 2000 m. Distribution in Rwanda:

Nyungwe NP: Karamba, Kamiranzovu, Uwinka. Distribution in Africa: Guinea, Ghana, Cameroon, Gabon, Rio Muni, DR Congo. Also Comoros, Madagascar, Mauritius, Réunion, Seychelles.







Plants olive-green to reddish- or purplish brown, irregularly pinnate, main axes forming fronds up to 10 cm long. Leaves imbricate. Leaf lobes broadly ovate, 1-1.6 x 1.4-1.8 mm, convex, with basal auricle, rounded at apex, extending across stem. Lobules 0.55-1.5 x 0.2-0.5 mm, parallel to the stem, saccate portion helmet-shaped, rostrum large or small, decurrent, sometimes laminal portion longer than saccate part or lobule entirely laminal. Underleaves orbicular, 4-5 x as wide as the stem, bilobed for 0.1 of their length, base cordate or auriculate. Autoicous. Perianths cylindrical, with 8-10 long and smooth keels. Habitat: Epiphyte, e.g. on *Sinarundinaria*, *Erica* and *Dendrosenecio erici-rosenii*, occasionally on ground or roadcuts, 2330-3600 m. **Distribution in Rwanda: Volcano** NP: Karisimbi, in the saddle between Bisoke and Karisimbi, on the E-slopes along trail to summit. Nyungwe NP: Rwasenkoko, along road from Butare to Cyangugu at border of Rusizi District. **Distribution in Africa:** Sierra Leone, Ghana, Nigeria, São Tomé, Bioko, Cameroon, DR Congo, Burundi, Ethiopia, Uganda, Kenya, Tanzania, Malawi, Zimbabwe, Mozambique, South Africa. Also Madagascar, Mauritius, Réunion.






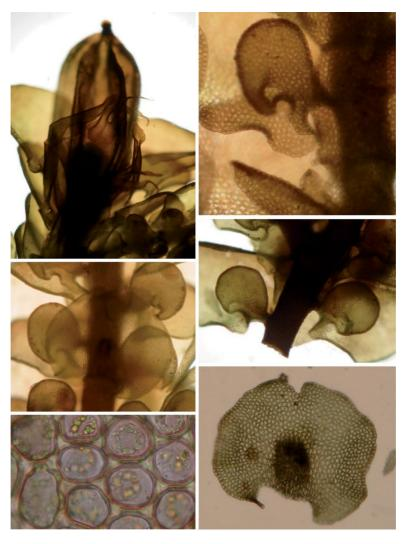
Fig. 201. Frullania caffraria Steph.

Plants olive-green to reddish- or purplish brown, large, irregularly pinnate, main axes forming lax mats. Leaves imbricate. Leaf lobes circular, 1-1.6(-2) x 1-1.25(-1.6) mm, convex, with basal auricle, rounded at apex. Lobules 0.4-0.65 mm long, helmet-shaped to widely bell-shaped, always with a curved apiculus. Underleaves suborbicular, 3-5 x as wide as the stem, very shortly bilobed. Dioicous. Perianths trigonous, claviform, smooth or with narrow verrucose keels. **Habitat:** Epiphytic in montane forest, also on planted trees. **Distribution in Rwanda:** Central Rwanda: Huye (Butare). **Distribution in Africa:** Nigeria, Bioko, Cameroon, Rio Muni, Eritrea, Ethiopia, Djibouti, Uganda, Kenya, Tanzania, Angola, Malawi, Zambia, Zimbabwe, South Africa. Also Madagascar, Mauritius, Réunion.



Figs 202 and 203 (next page). Frullania capensis Gottsche
Plants dark reddish- or purplish brown to black, regularly pinnately branched. Leaves
distant to slightly imbricate. Leaf lobes concave, ovate-reniform, 0.4-0.6 x 0.6-0.75(0.8) mm, rounded at apex. Lobules clavate, attenuate at base, parallel to stem or, in
branches, with apex directed to stem, 0.1-0.3 x 0.18-0.22 mm. Underleaves 1.2-2 x as
wide as the stem, bilobed for 1/4-1/3 of their length, base cuneate. Monoicous. Perianths
clavate, trigonous. Habitat: On quartzitic rocks in montane forest, 2000 m. Distribution
in Rwanda: Nyungwe NP: Karamba. Distribution in Africa: Tanzania, Zimbabwe,
Mozambique, South Africa. Also Madagascar, Réunion.







Figs 204 and 205 (next page). Frullania depressa Mitt.


Plants brown to nearly purple-black, irregularly pinnate, main axes forming mats. Leaves imbricate. Leaf lobes oval or ovate, 0.8-1.4(-1.8) x 0.6-1(-1.25) mm, with basal auricle, rounded at apex. Lobules (0.35-)0.6-0.7(-0.8) x 0.3-0.4(-0.6) mm, diverging obliquely from the stem, inflated around apex, forming a rostrum on distal side, compressed towards mouth. Underleaves suborbicular, 3-5 x as wide as the stem, bilobed for 0.1-0.2 of their length, base rounded to cordate. Autoicous. Perianths subcylindrical, compressed, with 2 lateral and 2 ventral keels, dorsal face plane or with 1-3 low keels. **Habitat:** Epiphyte, e.g. on bark of *Erica* between 2330 and 2500 m. **Distribution in Rwanda: Nyungwe NP:** Rwasenkoko, Uwinka, along road from Butare to Cyangugu at border of Rusizi District. **Distribution in Africa:** Sierra Leone, Nigeria, Bioko, Cameroon, DR Congo, Burundi, Ethiopia, Uganda, Kenya, Tanzania, Malawi, Zimbabwe, Lesotho, South Africa. Also Comoros, Madagascar.





Figs 206, 207 and 208 (next pages). Frullania ericoides (Nees) Mont. Plants dull green to dark brown, irregularly pinnate. Leaves laxly imbricate when dry, curved upwards and squarrose when moist. Leaf lobes oval to round, 0.9-1.1 x 0.6-0.7(-0.95) mm, with basal auricle, rounded at apex, extending across stem. Lobules 0.2-0.38 mm long, very variable in size, well developed about as long as wide, sometimes lobule entirely laminal. Underleaves 2-4 x as wide as the stem, longer than wide, bilobed for 0.15-0.35 of their length, base cuneate. Dioicous. Perianths claviform or cylindrical, trigonous, sometimes with 1-2 weak supplementary keels, upper part with short processes. Habitat: On rocks and on bark of trees in montane forest, savanna and cultivated landscape, 1300-2500 m. Distribution in Rwanda: Gishwati Forest: W of Gakarara. Nyungwe NP: Rwasenkoko. Central Rwanda: Butare, Rubona, Songa. Akagera: Lake Ihema, Lake Mpanga region. Distribution in Africa: One of the most widespread species. Guinea, Sierra Leone, Ghana, Togo, Nigeria, Annobon, Bioko, Cameroon, Congo-Brazzaville, Central African Republic, Gabon, DR Congo, Burundi, Ethiopia, Uganda, Kenya, Tanzania, Angola, Zambia, Zimbabwe, Malawi, Mozambique, South Africa. Also Canaries, Cape Verde.








Fig. 209. Frullania imerinensis Steph.

Plants brown, regularly pinnate or bipinnate. Shoots 2-4(-6) cm long and 0.9-1.1(-1.5) mm wide. Leaves imbricate. Leaf lobes 0.75-1 x 0.58-0.75 mm, rounded at apex, concave, ovate to reniform, obtuse to rounded at base, incurved at apex. Lobules clavate, 0.25-0.45 mm long, 2-2.5 x as long as wide, arranged parallel to the stem, mouth attenuate. Underleaves 2.5-3 x as wide as the stem, bilobed for 0.25-0.35 of their length. Dioicous. Perianths claviform or fusiform, trigonous, smooth, 2-2.1 x 0.6-0.8 mm. Habitat: Epiphytic in montane forest. Distribution in Rwanda: Nyungwe NP: Recorded by De Sloover without precise locality. Distribution in Africa: Madagascar, Seychelles.


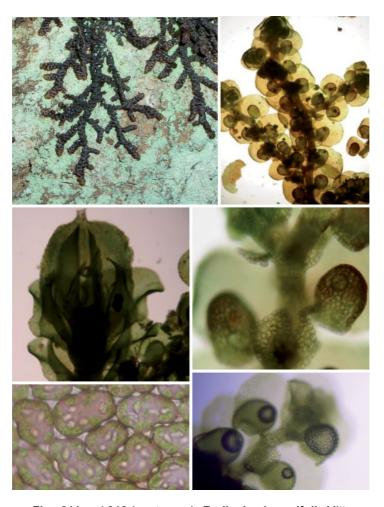


Fig. 210. Frullania lindenbergii Lehm.

Plants pale-green, yellow-brown to carmin-brown, regularly bipinnate. Leaves imbricate, squarrose when moist. Leaf lobes ovate, 0.6-0.9(-1.2) x 0.9-0.1.2(-1.5) mm, rounded to obtuse at apex. Lobules with distinct peduncle, cylindrical-clavate, attenuate at base, forming an angle of (20-)30-45° with stem, up to 90° in young branches, 0.1-0.2 x 0.24-0.45 mm. Underleaves (2-)3-5 x as wide as the stem, bilobed for 1/4-1/3 of their length, lobes acute, usually with 1-2 teeth at lateral side. Monoicous. Perianths clavate, trigonous. Habitat: Epiphytic in montane forest, 2000 m. Distribution in Rwanda: Nyungwe NP: Gisakura. Distribution in Africa: Tanzania, Zimbabwe, Mozambique, South Africa. Also Réunion.



Figs 211 and 212 (next page). Frullania obscurifolia Mitt.

Plants dark reddish- or purplish brown to black, irregularly branched. Leaves distant to slightly imbricate, squarrose when moist, sometimes caducous. Leaf lobes ovate, 0.3-0.6 x 0.28-0.45 mm, with basal auricle, rounded at apex. Lobules large relative to lobe, often 0.5 or more of lobe length, 0.2-0.3 x 0.12-0.2 mm. Underleaves 1.2-2 x as wide as the stem, bilobed for 0.5-0.75 of their length, base cuneate. Dioicous or autoicous. Perianths ovoid, with 5 principal keels. Habitat: Epiphytic, rarely rupicolous in montane forest, savanna, gallery forest and cultivated landscape, 1300-2500 m. Distribution in Rwanda: Lake Kivu: Rubavu (Gisenyi). Gishwati Forest: W of Gakarara. Nyungwe NP: Rwasenkoko. Central Rwanda: Lac Bulera. Akagera: Bugesera, Lake Ihema, Lake Mpanga region. Distribution in Africa: Sierra Leone, Ghana, Nigeria, Annobón, Cameroon, Congo-Brazzaville, DR Congo, Burundi, Ethiopia, Djibouti, Uganda, Kenya, Tanzania, Angola, Malawi, Zambia, Zimbabwe, Mozambique, Lesotho, Swaziland, South Africa. Also Comoros, Madagascar, Mauritius, Réunion, Rodriguez, Seychelles. Note: De Sloover 13548, cited by Vana et al. (1979) from Rwanda as F. variegata has numerous propagules and thus represents typical F. obscurifolia.



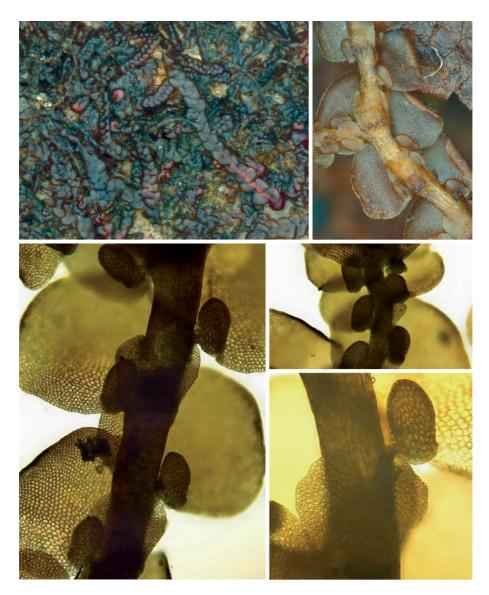




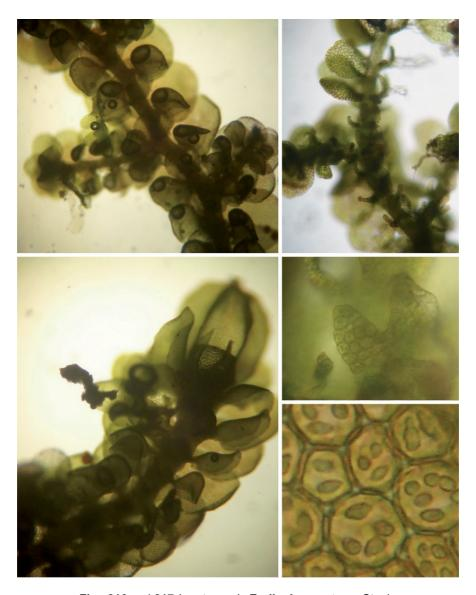
Fig. 213. Frullania schimperi Nees in Gottsche, Lindenb. & Nees Plants brown to nearly black, regularly or irregularly pinnate to bipinnate, 4-6 cm long. Leaves imbricate. Leaf lobes concave, ovate-reniform, 0.8-1 x 0.6-0.9(-1) mm, rounded or apiculate at apex. Lobules 0.2-0.3 mm long, 2 x as long as wide, claviform, nearly parallel to stem, narrowed at base. Underleaves suborbicular to oval, 3-5 x as wide as the stem, bilobed for 0.25 of their length. Dioicous. Perianths claviform or fusiform, trigonous. Habitat: Epiphytic on roadside trees, probably also in montane forest, 1400 m. Distribution in Rwanda: Lake Kivu: Rubavu (Gisenyi). Distribution in Africa: Cameroon, Burundi, Ethiopia, Kenya, Tanzania. Also Madagascar.



Figs 214 and 215 (next page). Frullania serrata Gottsche


Synonym: *Frullania mildbraedii* Steph. Plants olive-green to dark brown, pinnate-bipinnate, fronds 5-10 cm long in loose tufts. Leaves imbricate. Leaf lobes concave, oval, 1-1.2 x 0.75-0.85(-1.2) mm, rounded and obtuse at apex, usually apiculate, auriculate at base. Lobules claviform-cylindrical, 0.24-0.36 mm long, 2.5-3.5 x as long as wide, often hidden by underleaves. Underleaves 4-5 x as wide as the stem, bilobed for 0.3 of their length. Autoicous. Perianths fusiform, trigonous, smooth. *Habitat:* Epiphyte on truncs of trees, on branches and occasionally on rocks, in montane forest and cultivated landscape, 2000-2700 m. *Distribution in Rwanda: Lake Kivu:* Rubavu (Gisenyi). *Nyungwe NP:* Rwasenkoko, waterfall c. 3 km E of Pindura, Karamba, along abandoned road to Burundi. *Distribution in Africa:* São Tomé, Cameroon, DR Congo, Ethiopia, Uganda, Kenya, Tanzania, Zimbabwe, Malawi, Mozambique, South Africa. Also Comoros, Madagascar, Mauritius, Réunion.





Figs 216 and 217 (next page). Frullania socotrana Steph.

Plants small, greenish-brown, irregularly branched, main axes forming fronds up to 10 cm long. Leaves contiguous to imbricate. Leaf lobes ovate, 0.4-0.65(-0.75) x 0.3-0.5(-0.65) mm, flat or concave, rounded at apex. Lobules large relative to lobe, 0.17-0.3(-0.4) mm long, usually contracted towards mouth, 1-1.4 x as long as wide. Underleaves small, 0.12-0.22 mm long, 1.5 x as wide as the stem, bilobed for 0.4 of their length. Autoicous. Perianths ovoid, with 2-3(-5) ventral keels, 2 lateral keels and 0-3 obscure dorsal keels. Habitat: Epiphytic on exotic trees, probably also in montane forest, 1750 m. Distribution in Rwanda: Central Rwanda: Huye (Butare). Distribution in Africa: Cameroon, Kenya, Tanzania. Also Cape Verde, Socotra, Madagascar.






Fig. 218. Frullania spongiosa Steph.

Plants green to light red-brown, complanate. Leaves imbricate, not squarrose when moist. Leaf lobes ovate, 0.9-1.2 x 0.7-0.9 mm, flat or weakly convex, with basal auricle, rounded at apex. Lobules 0.35-0.55 mm long, about as wide as long, with a strong rostrum that projects beyond ventral margin of lobe. Underleaves orbicular, 3-6 x as wide as the stem, wider than long, bilobed for 0.1-0.2 of their length. Dioicous. Perianths claviform, trigonous. Habitat: Epiphytic on exotic trees, probably also in montane forest, 1750 m. Distribution in Rwanda: Central Rwanda: Huye (Butare). Distribution in Africa: Ivory Coast, Cameroon, Rio Muni, Gabon, scattered in East Africa (Tanzania). Also Cape Verde, Madagascar.

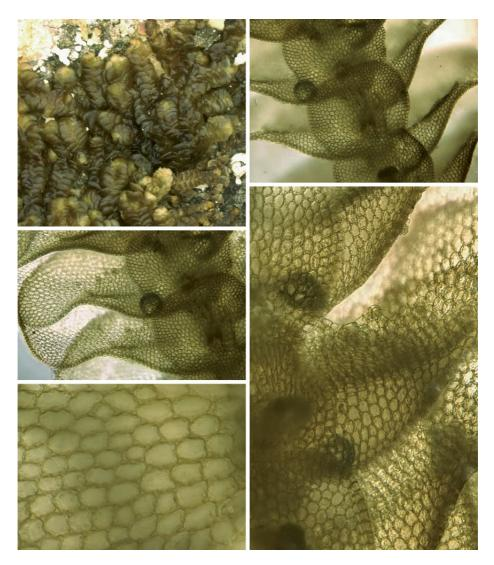


Fig. 219. Frullanoides tristis (Steph.) Slageren

Synonym: *Brachiolejeunea tristis* Steph. Plants robust, blackish green, shoots 1.4-2.5 mm wide. Stem 0.15-0.2 mm in diameter. Leaves densely imbricate, 0.95-1.4 × 0.6-0.9 mm. Lobes ovate, entire, base arching across the stem, apex rounded to acute, ventral margin nearly straight. Lobules large, keel extending 0.5 the distance to lobe apex, apex and free margin arched, with 3-6 incurved papilla-like teeth of 2-3 cells. Underleaves imbricate, c. 4 x as wide as the stem, rounded, apex rounded to slightly retuse, base decurrent in narrow wings. Paroicous. Perianths 1.4-2 mm long, cylindrical to claviform, with 10 keels. **Habitat:** Epiphytic in montane forest, 2000-2200 m. **Distribution in Rwanda: Gishwati Forest:** Gikungu. **Nyungwe NP:** Cyamudongo. **Distribution in Africa:** Sierra Leone, Ivory Coast, Nigeria, Cameroon, Central African Republic, DR Congo, Burundi, Ethiopia, Uganda, Kenya, Tanzania, Angola, South Africa. Also Madagascar, Réunion.



Fig. 220. Gongylanthus ericetorum (Raddi) Nees

Plants terrestrial, light-green, up to 3 mm wide. Stems prostrate. Leaves opposite, connate on dorsal side, imbricate, up to 1(-1.5) mm long. Cells thin-walled, 25-30 x 30-45 μm, trigones distinct, with a band of elongate cells 15-25 x 40-90 μm, cuticle slightly papillose, oil bodies granular (*Jungermannia*-type), 2-4 per cell. Underleaves lacking. Asexual reproduction by buds in leaf-axils. **Habitat:** On soil in ericaceous forest, 3400 m. **Distribution in Rwanda: Volcano NP:** Muhavura. **Distribution in Africa:** Sierra Leone, Cameroon, DR Congo, Burundi, Ethiopia, Kenya, Tanzania, Malawi, Zambia, Zimbabwe, Lesotho, South Africa. Also Western Europe, Azores, Madeira, Canaries, Madagascar, Réunion.



Fig. 221. Gymnomitrium laceratum (Steph.) Horik.

Plants greyish-green, whitish-green to glaucous, in dense tufts, 4-10 mm high and 0.2-0.4 mm wide. Stems ascending or erect. Leaves loosely imbricate-squarrose, with decolorate margin, ovate to oblong-ovate, bilobed to 0.3-0.45 of their length. Cells thick-walled, 15-22 x 12-16 µm, without trigones. **Habitat:** On rocks in the paramo, 3600-4300 m. **Distribution in Rwanda: Volcano NP:** Karisimbi, Bisoke. **Distribution in Africa:** DR Congo (Ruwenzori, Virunga), Uganda (Ruwenzori), Kenya, Tanzania, South Africa. Also North, Central and South America, Russia, Nepal, Japan, Borneo.



Fig. 222. Haplomitrium blumei (Nees) R.M.Schust.

Plants grass-green. Stems erect, more or less radially symmetrical, arising from horizontal rhizome lacking rhizoids. Leaves in 3 similar ranks, subrotund to obovate, up to 5 x 5 mm. Cells thin-walled, without trigones, 50-125 x 40-80 µm. **Habitat:** *Lobelia mildbraedii-Cyperus denudatus* bogs in montane forest, 2200-2300 m. **Distribution in Rwanda: Gishwati Forest:** Gakeri. **Nyungwe NP:** 1.5 km S of Pindura. **Distribution in Africa:** DR Congo (Kahuzi-Biéga). Also South America (Caribbean, Ecuador, Peru), Asia (Java, Sumatra, Philippines, Papua New Guinea, China).



Figs 223 and 224 (next page). Harpalejeunea fischeri Tixier

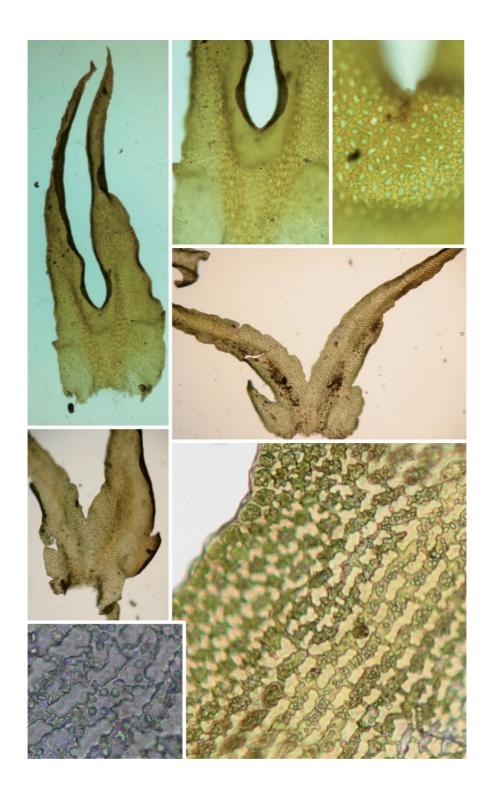
Plants yellowish green, up to 3(-5) mm long and 0.3-0.4 mm wide. Leaves mostly imbricate, entire, (0.3-)0.35-0.4 mm long x (0.25-)0.3(-0.35) mm wide with acute apex. Ocelli present in most leaves, 2 in a single line at the base of the lobe or 3 with 2 adjacent ocelli at apex of line. Lobules ± ovate, 200-250 μm long x 95-100 μm wide, 0.4-0.5 x the length of the lobe, apical tooth 1-celled, curved towards lower margin of lobe. Median cells of lobe 22.5-30 μm x 15-17.5(-22.5) μm, walls thin without thickenings, with indistinct trigones. Underleaves 1.5-2 x as wide as the stem, 112.5-137.5 μm x 100-125 μm, with diverging, rounded-obtuse lobes ending often in a 2-celled apex, separated by a shallow to rounded sinus. Perianths 0.4(-0.5) mm x 0.2(-0.3) mm, obovoid with 5 long deep equal keels and a strong rostrum. **Habitat:** Epiphytic or epiphyllous in the *Hagenia-Hypericum* zone, 3000-3300 m. **Distribution in Rwanda: Volcano NP:** Karisoke. **Distribution in Africa:** DR Congo (Mt. Kahuzi), Uganda side of Mt. Elgon.





Figs 225 and 226 (next page). Herbertus dicranus (Tayl. ex Gottsche, Lindenb. & Nees) Trev.

Synonyms: *Herbertus doggeltianus* (Steph.) Demaret; *H. lobatus* (Steph.) Demaret; *H. stuhlmannii* (Steph.) Demaret. Plants slender to robust, shoots 3-20 cm long and 1-4 mm wide, orange-brown, green, olive or reddish. Leaves 1.5-4(-5) mm long and 0.4-2 mm wide, usually bilobed to 0.6 of total leaf-length. Leaf base 1-2 x longer than wide, lobes 0.75-2(-3) mm long, 2-4 x longer than wide. Vitta bifurcating less than half way up to basal disc and reaching up to 3/4 of the lobes, not excurrent. Lamina cells isodiametric to elongate, 14-40(-46) x 10-25(-27) µm, very thick-walled, with stellate lumina. Vitta cells 19-105 x 14-28 µm. Underleaves similar to lateral leaves but smaller, 1.2-3 x 0.3-1.2 mm. Dioicous. *Habitat*: Epiphytic or on rocks in montane forest and ericaceous forest, 2700-3500 m. *Distribution in Rwanda: Volcano NP*: Bisoke, Sabinyo, Gahinga. *Nyungwe NP*: Mt. Bigugu. *Distribution in Africa*: Liberia, São Tomé, Bioko, Cameroon, DR Congo, Ethiopia, Uganda, Kenya, Tanzania, Malawi, Lesotho, South Africa. Also Comoros, Madagascar, Réunion.



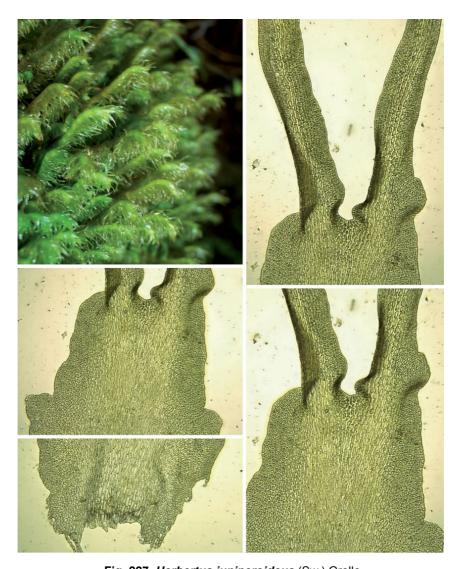




Fig. 227. Herbertus juniperoideus (Sw.) Grolle

Plants medium-sized, robust, shoots up to 15 cm long and 1.5-4 mm wide, ochraceous to orange-brown. Leaves (1.5-)2-4 mm long and 0.7-1.3 mm wide, closely imbricate, distinctly decurrent ventrally and dorsally, usually bilobed to 0.6 of total leaf-length. Leaf base 1-2 x longer than wide, lobes 1.2-2.3 mm long, 3-5 x longer than wide. Vitta bifurcating just below sinus (or a little lower) and reaching up to 3/4 of the lobes, not excurrent. Lamina cells elongate, 20-40 × 10-27 μm, very thick-walled, with stellate lumina. Vitta cells 40-88 × 12-20 μm. Underleaves similar to lateral leaves but smaller, lobes 1.3-2 mm long, 5- x longer than wide. Dioicous. **Habitat:** Epiphytic or on rocks in montane forest and ericaceous forest, 2000-2500 m. **Distribution in Rwanda: Nyungwe NP:** Gisakura, Karamba. **Distribution in Africa:** Cameroon (Mt. Kupe), Tanzania (Uluguru, Usambara). Also Madagascar, Central and South America.




Figs 228 and 229 (next page). *Isotachis aubertii* (Schwaegr.) Steph. Synonyms: *Isotachis conistipula* Steph.; *I. renistipula* Steph.; *I. aspera* Steph. Plants terrestrial, whitish-green to red or brown. Stems with a thick-walled cortex, erect or creeping, 0.3 mm in diameter. Leaves transverse, strongly concave, 1-1.5 x 1-1.5 mm, amplexicaul, bilobed to 0.25-0.35 of their length, the lobe with 1-2-celled incurved apiculi, leaf margin entire except for 1-2 teeth towards base of ventral margin. Cells rectangular, 25-30 x 30-40 μm in mid-leaf, 20 x 60 μm near leaf insertion, thin-walled or slightly thickened, cuticle striate-verruculose. Underleaves similar to leaves, 0.6 x 0.6 mm, bilobed for 0.3-0.5 of their length, lobes acuminate, margins entire except for 1-2 teeth or laciniae. Habitat: on ground and on roadcuts, montane forest, *Cyperus* bogs ("Waldmoor" in Stephani,1914), to the Ericaceous belt, 2000-3500 m. Distribution in Rwanda: Volcano NP: Karisimbi, Bisoke. Nyungwe NP: Rwasenkoko, c. 7 km E of Pindura, Karamba, rocky slopes along abandoned road to Burundi. Distribution in Africa: Cameroon, DR Congo, Burundi, Uganda, Kenya, Tanzania, Malawi, Zimbabwe, South Africa. Also Ascencion, Comoros, Madagascar, Mauritius, Rodriguez, Réunion, Central and South America.





Figs 230 and 231 (next page). *Jamesoniella purpurascens* Steph.


Plants large, reddish brown to purple. Stems prostrate, up to 2.5 cm long. Stolons lacking. Leaves ovate-orbicular, 1.4 x 1.4-1.7 mm, apex broadly rounded, margins entire and usually somewhat incurved, bases decurrent. Cells elongate at the base, purple, usually with large trigones, 24-30 x 24-30 μm, cuticle smooth. Dioicous. Perianths indistinctly 3-4-plicate in upper half. Habitat: Quartzitic rocks in montane forest, 2000 m. Distribution in Rwanda: Nyungwe NP: Karamba. Distribution in Africa: DR Congo, Tanzania, Malawi, Zambia, South Africa. Also Madagascar, Mauritius, Réunion.






Figs 232 and 233 (next page). *Kurzia capillaris* (Sw.) Grolle Synonym: *Kurzia tabularis* (Steph.) Grolle. Plants minute to medium-sized, dull green to brownish. Stems up to 4 cm long, 1-2-pinnate. Leaves asymmetrically quadrate, up to 0.2 mm long, deeply 4-lobed, lobes incurved, at base almost 2 cells wide and with 3-44 cells long uniseriate end, dorsal lobe shorter. Cells thick-walled, without trigones. Underleaves smaller than lateral leaves, 3-4-lobed, 0.08-0.09 mm wide, as wide as the stem. Dioicous. Habitat: Terrestrial or on decaying wood, 2400 m. Distribution in Rwanda: Nyungwe NP: Rugege. Distribution in Africa: Tanzania, Malawi, South Africa. Also Madagascar, Mauritius, Réunion, Seychelles.





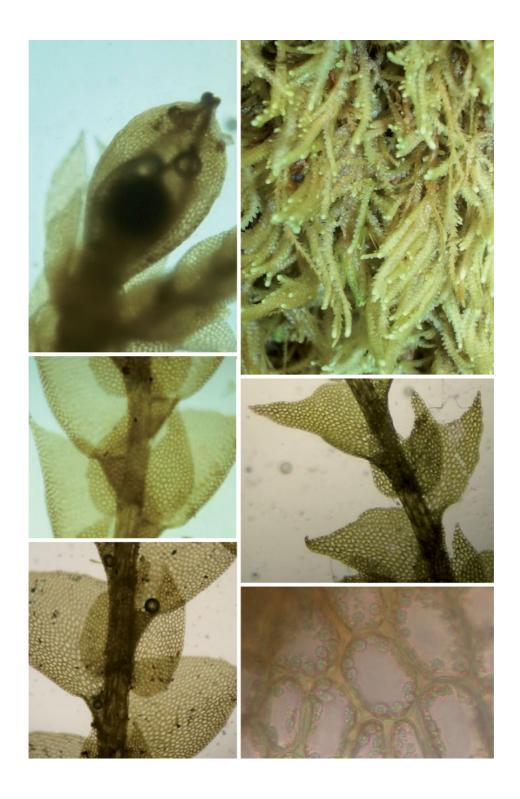
Figs 234 and 235 (next page). *Kurzia irregularis* (Steph.) Grolle Synonym: *Lepidozia irregularis* Steph. Plants minute to medium-sized, dull green to brownish. Stems up to 3-4 cm long, 1-2-pinnate. Leaves asymmetrically quadrate, up to 0.27 x 0.17 mm, deeply 4-lobed, lobes incurved, at base almost 3 cells wide and with long uniseriate end, up to 0.14 mm long and 0.04 mm wide at base, dorsal lobe shorter. Cells thick-walled, without trigones, 17-20 x 16-17 μm. Underleaves smaller than lateral leaves, 3-4-lobed, 0.1 x 0.11 mm, as wide as the stem. *Habitat*: On rocks and dead wood in the paramo, 3500 m. *Distribution in Rwanda: Volcano NP*: Karisimbi. *Distribution in Africa*: DR Congo, Uganda, Kenya, Tanzania, South Africa.





Figs 236 and 237 (next page). Lejeunea acuta Mitt.

Synonyms: Stenolejeunea acuta (Mitt.) Tixier; Hygrolejeunea acuta (Mitt.) Vanden Berghen. Plants variable, up to 2-3 cm long and 1-1.8 mm wide. Leaves approximate or slightly imbricate, ovate, acuminate at apex, deflexed when dry. Lobes 1 x 0.65 mm, lobule when well developed c. 0.25 the length of the lobe, free margin of 4 cells, involute, apical tooth short. Underleaves large, ovate, cordate at base, 0.6 x 0.4 mm, c. 4 x as wide as the stem, bilobed to 0.65 into narrow acuminate lobes with wide sinus. Cells 18-22 x 21-28 µm, walls distinctly thickened, with large nodulose trigones and intermediate thickenings, oil bodies 2-6 per cell. Dioicous. Perianth clavate or fusiform, c. 1 mm long, 5-keeled. Habitat: Epiphytic in montane forest, also on rocky slopes in heath forest, 2000-2200 m. Distribution in Rwanda: Nyungwe NP: Karamba, Kamiranzovu, Gisakura. Distribution in Africa: Annobón, São Tomé, Bioko, Cameroon, Rio Muni, DR Congo, Burundi, Uganda, Kenya, Tanzania.







Fig. 238. Lejeunea amaniensis E.W.Jones

Plants with a glossy metallic sheen, c. 1 mm wide. Leaves imbricate, 0.6-1 x 0.4-0.7 mm, convex, ovate, acuminate, acumen strongly decurved, dorsal base straight near insertion and then arched across stem. Lobules large, 0.4-0.5 the length of the lobe, the keel strongly arched and forming an angle of 90° or more with ventral margin of lobe, strongly inflated, almost globose, apical tooth short, free margin of 6 or more cells. Underleaves broadly ovate, 3-5 x as wide as the stem, wider than long, shallowly 2-lobed to about 0.2 of their length, obtusely pointed or rounded. Cells large, isodiametric, 20-30 µm wide, very thin-walled but often with sharp trigones and intermediate thickenings, oil bodies numerous. Autoicous. Perianth 0.8-0.9 mm long, exserted from bracts to 0.5 of their length, with 5 equal keels. Habitat: Epiphytic in montane forest, 2000 m. Distribution in Rwanda: Nyungwe NP: Gisakura. Distribution in Africa: Cameroon, Kenya (Kakamega), Tanzania. Also Madagascar.



Figs 239 and 240 (next page). Lejeunea caespitosa Lindenb. in Gottsche, Lindenb. & Nees

Plants very variable, shoots 0.5-0.7(-1.2) mm wide. Leaves approximate, ovate to oval, 0.3-0.5 mm long, dorsal base truncate, apex broadly rounded, ventral margins nearly in line with the weakly arched keel. Lobules often reduced or lacking, when well developed 0.25-0.35 the length of the lobe, inflated, free margin inrolled, of 3-4 cells, apical tooth short. Underleaves 2-3 x as wide as the stem, oval, 2-lobed for 0.5-0.65 of their length, lobes narrowly triangular, (2-)4(-5) cells wide at base, acute, diverging, sinus wide, base rounded. Cells nearly isodiametric, (19-)25-27 x 25-30 µm, walls thin, trigones and intermediate thickenings sharp or lacking. Autoicous. Perianths exserted to 0.5 of their length, compressed, obcordate, plane dorsally, with or without weak median keel, lateral keels wide around distal half of perianth, ventrally inflated, with 2 keels. Habitat: Epiphytic in montane forest, 2000-2500 m. Distribution in Rwanda: Nyungwe NP: Rwasenkoko, Karamba, Uwinka. Distribution in Africa: Sierra Leone, Ghana, Nigeria, Annobón, Princípe, São Tomé, Bioko, Cameroon, Rio Muni, Central African Republic, Congo-Brazzaville, DR Congo, Uganda, Kenya, Angola, Malawi, Zimbabwe, South Africa. Also Cape Verde, Comoros, Madagascar, Mauritius, Réunion, Rodriguez, Seychelles.





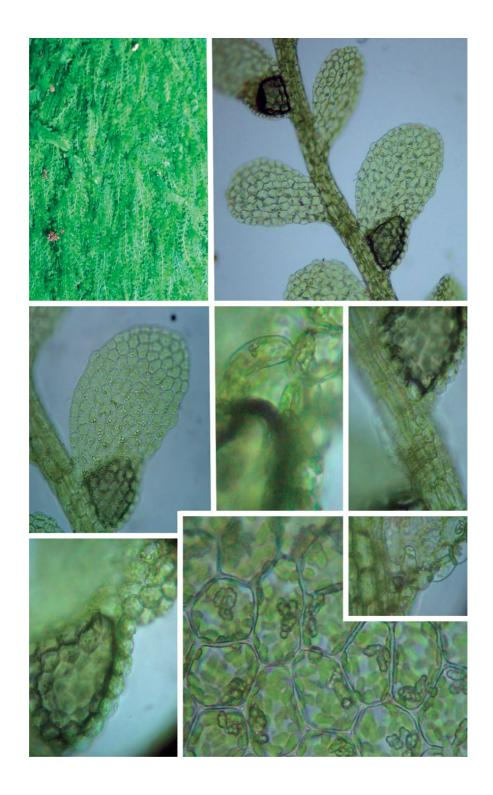



Fig. 241. Lejeunea capensis Gottsche in Gottsche, Lindenb. & Nees. Synonym: Inflatolejeunea capensis (Gottsche) S.W.Arnell. Plants green, densely caespitose. Stems up to 10 mm long, 0.05 mm in diameter, richly and regularly branched. Leaves densely imbricate, orbicular, slightly concave, overlapping and crossing the stem. Lobule medium-sized to small, keel slightly arched, apex with 1-cellular apical tooth. Underleaves small, patent, bilobed to 1/2 of their length, lobes triangular, acute, sinus wide, obtuse to subacute. Cells 24 x 24 µm, walls thin without or with small trigones. Monoicous. Perianth pyriform, inflated, not plicate. Habitat: Epiphytic in montane forest, 2600 m. Distribution in Rwanda: Volcano NP: Sabinyo. Distribution in Africa: DR Congo, Kenya, Tanzania, Malawi, Lesotho, South Africa. Also Madagascar.



Figs 242 and 243 (next page). Lejeunea confusa E.W.Jones

Plants small, shoots 0.4-0.8 mm wide, little branched. Leaves uniform in size, distant to approximate, oval, lobe 0.2-0.25 x 0.13-0.2 mm, convex, hardly changed when dry, dorsal base slightly arched but hardly crossing the stem, apex broadly rounded, ventral margin forming a deep sinus with the ventral margin of the lobule. Lobule, when well developed, inflated, with strongly arched keel, free margin incurved, of 4 cells, apical tooth c. 3 x as long as wide, strongly curved. Underleaves small and delicate, 1-1.5 x as wide as the stem, bilobed to 0.5 or more, lobes 2-4 cells wide. Cells 20-24 x 22-28 μm, walls thin, trigones minute or absent. Dioicous. Perianths rare, 0.4-0.5 x 0.3-0.35 mm, oblong-oval, compressed, laterally with long narrow keels. **Habitat:** Epiphytic or epiphyllous in montane forest, 2000-2100 m. **Distribution in Rwanda: Nyungwe NP:** Kamiranzovu, Uwinka. **Distribution in Africa:** Sierra Leone, Ghana, Nigeria, Bioko, Cameroon, Central African Republic, Gabon, DR Congo, Kenya, Tanzania. Also Comoros, Madagascar, Seychelles.






Figs 244 and 245 (next page). *Lejeunea cyathearum* E.W.Jones Plants small, light green, shoots up to 0.75-1.2 mm wide. Leaves contiguous to imbricate, convex, spreading at right angles to the stem, lobe complanate, oval, 0.55-0.8 x 0.4-0.55 mm, apex broadly rounded, postical margin slightly arched. Lobules often lacking, when well developed with a keel arching through a quadrate and forming an angle of 90° with the postical margin of the lobe, 0.2-0.25(-rarely 0.3) of lobe length, apical tooth slightly incurved. Underleaves large, orbicular, convex, 3-6 x as wide as the stem, 0.3-0.6 mm wide, apex bilobed to 0.6 of the length, sinus V-shaped, lobes acute, base rounded to subcordate. Cells thin-walled, almost without trigones, or with small trigones and intermediate thickenings, 25-33 x 30-45 μm, oil bodies numerous. Monoicous. Perianth exserted for 0.3-0.5 of its length, pyriform, terete, 0.6-0.9 x 0.3-0.5 mm, equally 5-keeled, keels tuberculate or dentate. Habitat: Epiphytic in montane forest, usually on tree ferns (*Cyathea manniana*), 2000-2450 m. Distribution in Rwanda: Nyungwe NP: Rwasenkoko, Uwinka. Distribution in Africa: DR Congo, Tanzania, Malawi. Also Comoros.






Fig. 246. Lejeunea eckloniana Lindenb.

Synonym: *Taxilejeunea heterofolia* Steph. Plants green. Shoots to 8 mm long and 0.8-1.4 mm wide. Leaves laxly imbricate, lobe ovate to orbicular, concave, apex rounded, ventral margin nearly straight, forming a wide angle with the keel or ± in line with it. Lobule variable, 0.2-0.25 as long as the lobe, apex with an obtuse 2-celled tooth. Cells 25-30 x 21-27 μm, walls thin, trigones small but distinct. Underleaves 2.5-3.5(-4) x as wide as the stem, 2-lobed to 0.4-0.5 of their length. Monoicous. Perianth pyriform, 0.5-0.75 mm long. **Habitat:** Epiphytic in montane forest, 2100-2450 m. **Distribution in Rwanda: Nyungwe NP:** Rwasenkoko, Uwinka. **Distribution in Africa:** Guinea, Ghana, Togo, Nigeria, Bioko, Cameroon, Congo-Brazzaville, DR Congo, Djibouti, Uganda, Kenya, Tanzania, Angola, Malawi, Zambia, Zimbabwe, Lesotho, South Africa. Also Canaries, Cape Verde, Madagascar, Mauritius, Réunion.



Figs 247 and 248 (next page). Lejeunea flava (Sw.) Nees

Synonym: Lejeunea flava ssp. flava . Plants similar to L. tabularis, medium-sized, shoots rarely more than 1 mm wide. Leaves 0.5-0.7 mm long, spreading nearly to right angle to the stem. Lobule 0.35 the length of the lobe, with free margin inrolled or incurved, of 4 cells, apical tooth short. Underleaves approximate to distant (not imbricate), ovate, truncate at the base (not cordate), 2.5-3 x as wide as the stem. Perianths pyriform, exserted from the bracts to about 0.35 of their length, keeled in the apical half, dorsal face usually plane with a low keel or without keel, lateral and ventral keels strong, rostrum variable in length. Habitat: Epiphytic in montane forest and ericaceous heath, 2000-2700 m. Distribution in Rwanda: Volcano NP: Sabinyo. Gishwati Forest: Gikungu. Nyungwe NP: Rwasenkoko, Uwinka, Mt. Muzimu. Distribution in Africa: Sierra Leone, Ghana, Togo, Bioko, Congo-Brazzaville, Central African Republic, DR Congo, Uganda, Kenya, Tanzania. Also Cape Verde, Comoros, Madagascar, Réunion, Seychelles.






Fig. 249. Lejeunea flavovirens Ångstr.

Plants yellowish green. Leaves densely imbricate. Lobe 0.5 x 0.3-0.4 mm, apex rounded. Lobule inflated, 0.13-0.15 x 0.08-0.09 mm. Cells with trigones, 22-35 x 19-23 µm. Underleaves nearly round, 4-5 x as wide as the stem, 0.4 x 0.39 mm, sinus 0.14 mm long. Dioicous. Perianths terete, lacking keels. **Habitat:** Epiphytic in montane forest up to *Hagenia-Hypericum* forest and the *Dendrosenecio-Lobelia stuhlmannii* paramo, 2450-3600 m. **Distribution in Rwanda: Volcano NP:** Karisimbi, at park gate, S-slope of Bisoke, in the saddle between Bisoke and Karisimbi, on the E-slopes along trail to summit. **Nyungwe NP:** Rwasenkoko. **Distribution in Africa:** Sierra Leone, DR Congo, Uganda, Tanzania. Also Comoros, Madagascar, Mauritius, Réunion.


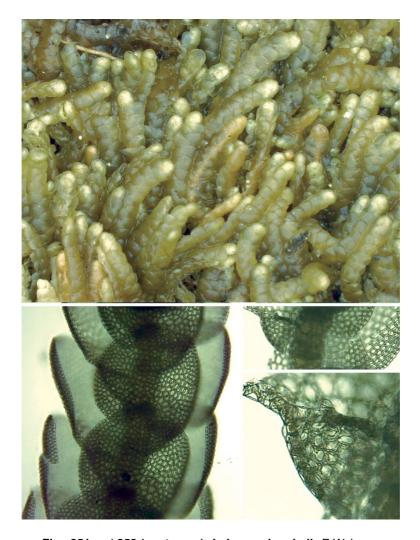



Fig. 250. Lejeunea helenae Pears.

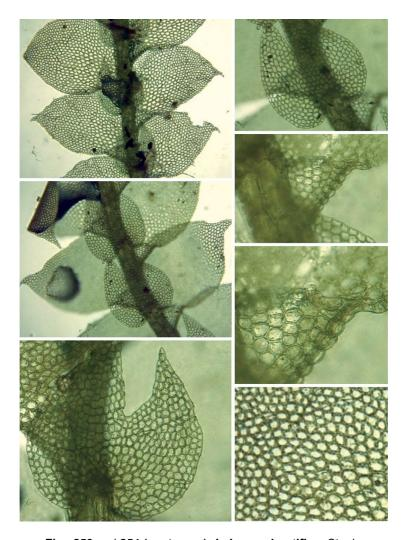
Plants green, minute. Shoots to 8 mm long and 0.5-0.65 mm wide, subjulaceous. Leaves distant to approximate, erecto-patent, lobe slightly concave, 0.35 x 0.24 mm, asymmetrical, base rounded, covering the stem, apex obtuse and rounded, antical base arched, postical margin arched, forming a well defined sinus with the keel. Lobule often reduced to lacking, when well developed inflated, the keel extending c. 1/3 the distance from insertion to lobe apex, keel arching almost a quadrate, apical tooth curved, 2 x as long as wide. Underleaves oval, 2.5 x as wide as the stem, 0.1-0.12 x 0.17-0.2 mm, mostly longer than wide, 2-lobed to 0.5 of their length, lobes narrow triangular, acute, sinus acute. Dioicous. Perianth ovate to oblong, 5-keeled in upper half, rostrum short. Habitat: Epiphytic in montane forest, 2300-2450 m. Distribution in Rwanda: Nyungwe NP: Rwasenkoko, Uwinka. Distribution in Africa: DR Congo, Ethiopia, Uganda, Kenya, Tanzania, Angola, Malawi, Zimbabwe, South Africa.



Figs 251 and 252 (next page). Lejeunea isophylla E.W.Jones

Plants green. Shoots elongate, up to 4 cm long and 0.8-0.9 mm wide, shortly and irregularly pinnately branched. Leaves distant to slightly imbricate, 0.5-0.7 x 0.35-0.5 mm, forming an angle of c. 50° with the stem, convex, inrolled when dry, ovate, antical base broadly rounded, crossing the stem, apex rounded, postical margin arched forming a well defined sinus with the keel. Underleaves orbicular, imbricate, very large, nearly equalling the leaves in size, their length exceeding the width of the adjacent leaves, 4-5 x as wide as the stem, base deeply cordate with rounded auricles. Cells 18-21 x 20-25 µm, wall with large trigones and confluent intermediate thickenings. Dioicous. Perianth inflated, pyriform, dorsal surface plane with a weak keel, ventral and lateral keels distinct. Habitat: Epiphytic in montane forest, 2000-2700 m. Distribution in Rwanda: Nyungwe NP: Rwasenkoko, Karamba, Kamiranzovu, Uwinka, Mt. Muzimu. Distribution in Africa: Ivory Coast, DR Congo, Burundi, Kenya, Tanzania, Malawi, Zimbabwe, Mozambique, South Africa. Also Comoros, Madagascar, Mauritius, Réunion, Seychelles.





Figs 253 and 254 (next page). Lejeunea lyratiflora Steph.

Synonym: *Taxilejeunea lyratiflora* (Steph.) Tixier. Plants with shoots up to 1-2 mm wide. Leaves approximate, directed upwards and forwards when moist, spreading from stem at an angle of c. 50°, lobes asymmetrically ovate, 0.5-0.7(-0.8) x 0.5 mm, base and dorsal margin strongly arched, apex narrow, obtuse to pointed or shortly apiculate, ventral margin incurved or nearly straight. Lobules often reduced, when well developed 0.25 x the length of the lobe, keel nearly straight, apex flat, apical tooth short, free margin of c. 8 cells. Underleaves rounded, 0.2-0.35 mm wide, 2.5-3.5 x as wide as the stem, bilobed to 0.5 of their length. Cells 24-30 x 24-33 µm, thin-walled with small but distinct trigones and intermediate thickenings. Autoicous. Perianth exserted, 0.75-1 mm long, half 5-keeled, keels abruptly expanded into spreading and inflated wings. **Habitat:** Epiphyllous or epiphytic in montane forest, 1900-2000 m. **Distribution in Rwanda: Nyungwe NP:** Karamba, Kamiranzovu, Rwankuba, km106 Butare-Cyangugu. **Distribution in Africa:** Cameroon, Burundi, Uganda, Tanzania.








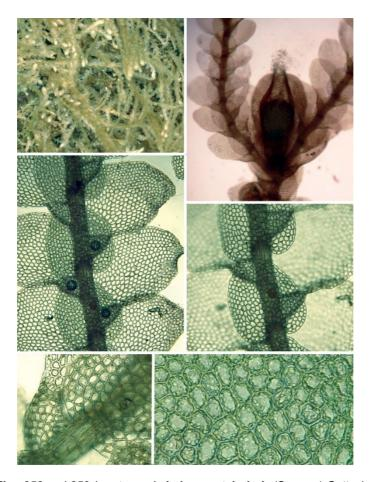
Fig. 255. Lejeunea ramosissima Steph.

Plants light green, pinnately branched. Shoots 0.8-1.2 mm wide. Leaves approximate, concave, decurved, broadly elliptic, lobe 0.6-0.7 x 0.4-0.5 mm, antical base broadly rounded, crossing the stem. Lobule when well developed 0.2 of lobe length, keel arched, forming a sinus of 90-100° with the lobe. Underleaves orbicular, 0.6 mm wide and 0.55 mm long, 4-5 x as wide as the stem, bilobed for half of their length, sinus narrow, lobes acute. Cells 18-24 x 20-26 μm, walls thick, trigones medium, intermediate thickenings frequent but weakly defined, usually confluent with the trigones. Dioicous. Perianth longly exserted, clavate, completely without keels, with short cylindrical rostrum. **Habitat:** Epiphytic in montane forest, 2000 m. **Distribution in Rwanda: Nyungwe NP:** Gisakura. **Distribution in Africa:** Guinea, Sierra Leone, Togo, Annobon, Principe, São Tomé, Bioko, Cameroon, Congo-Brazzaville, DR Congo, Uganda, Tanzania. Also Seychelles. **Note:** Similar to *L. tabularis* but underleaves generally larger and round rather than ovate, 4-5 x as wide as the stem, strongly cordate at base.




Figs 256 and 257 (next page). Lejeunea rhodesiae (Sim) R.M.Schust. Synonyms: Rectolejeunea rhodesiae (Sim) S.W.Arnell; Lejeunea letabaensis S.W.Arnell. Plants pale green. Stem up to 12 mm long, shoots 0.6-0.8 mm wide. Leaves laxly imbricate, caducuous, lobe 0.4-0.5 x 0.25-0.35 mm, flat, nearly complanate, apex rounded, base 10-12 cells wide, lobe margins crenulate by protruding cells. Lobule variable in size, well developed lobules inflated with strongly arched keel, 2/5-1/2 x as wide as lobe, making a wide sinus with the arched postical lobe margin, apical tooth short, up to 2 x as long as wide, sometimes lobule reduced to 1-2 rows of cells. Cells without trigones or intermediate thickenings, 16-20 x 16-24 µm, oil bodies 2-8 per cell. Underleaves usually wider than long, 1.5-2 x as wide as the stem, bilobed to 1/2, sinus wide. Dioicous. Perianth compressed, cordate, nearly equally 5-keeled, 0.5-0.7 x 0.3-0.46 mm. Habitat: Epiphytic savanna and gallery forest, also in cultivated landscape, 1300-1700 m. Distribution in Rwanda: Central Rwanda: Huye (Butare). Akagera: Lake Ihema, Lake Mpanga region. Distribution in Africa: Central African Republic, Congo-Brazzaville, DR Congo, Uganda, Tanzania, Angola, Malawi, Zambia, Zimbabwe, South Africa. Also Socotra, Rodriguez, Seychelles.





Figs 258 and 259 (next page). Lejeunea tabularis (Spreng.) Gottsche Synonyms: Lejeunea flava ssp. tabularis (Spreng.) S.W.Arnell; L. grossecristata (Steph.) E.W.Jones. Plants yellowish-green to pale yellow or yellowish-brown. Stem up to 2 cm long. Leaves imbricate, spreading in about 45-55°, lobe concave, 0.45-0.65(-0.75) mm long, overlapping and crossing the stem, apex rounded. Lobule variable in size, usually large, convex, free margin incurved, 1/2 x as wide in the apex as in the base, triangular, with an unicellular tooth at apex, keel slightly arched, in about 45° to the stem. Underleaves large, cordate to almost circular, 3-4 x as wide as the stem, longer than wide, base deeply cordate, bilobed to 1/2, sinus narrow, obtuse, Cells 16 x 20 µm, walls thin with small intermediate thickenings, trigones small to large. Monoicous. Perianth longly pyriform, 5-plicate, rostrum 40 x 50 µm. Habitat: Epiphytic in montane forest up to Hagenia-Hypericum forest, 2000-3300 m. Distribution in Rwanda: Volcano NP: Karisimbi, in the saddle between Bisoke and Karisimbi, Sabinyo. Gishwati Forest: Gikungu. Lake Kivu: Tea plantation near Cyongoroka. Nyungwe NP: Rwasenkoko, Karamba, Kamiranzovu, Uwinka, Gisakura, Mt. Muzimu. Central Rwanda: Lake Bulera Distribution in Africa: Guinea, Ivory Coast, Nigeria, Princípe, Bioko, Cameroon, Central African Republic, Congo-Brazzaville, DR Congo, Burundi, Uganda, Kenya, Tanzania, Malawi, Mozambique, South Africa. Also Comoros, Madagascar, Mauritius, Réunion.







Fig. 260. Lejeunea villaumei (Steph.) Grolle

Synonyms: *Ciliolejeunea capensis* S.W.Arnell; *Lejeunea arnelliana* R.M.Schust. Plants yellowish green to dark bluish-green, up to 10 mm long. Leaves imbricate. Lobe 0.29 x 0.25 mm, apex rounded. Lobule 0.1 x 0.08 mm. Cells without distinct trigones, 27 x 24 µm. Underleaves small, 0.11-0.13 x 0.15 mm, lobes spreading, sinus 0.05 mm long. Ventral margin of leaf forming deep sinus (-90°) with strongly arched keel. Autoicous. Perianth tuberculate or irregularly dentate, sometimes with 2-3-celled processes, 0.48 x 0.31 mm. **Habitat:** Epiphytic in montane forest, 2000-2100 m. **Distribution in Rwanda: Nyungwe NP:** Gisakura. **Distribution in Africa:** Uganda, Kenya, Tanzania, Malawi, South Africa. Also Madagascar, Réunion, Seychelles.



Figs 261 and 262 (next page). Lepidozia cupressina (Sw.) Lindenb. in Gottsche, Lindenb. & Nees

Synonym: *Lepidozia truncatella* Nees. Plants forming mats and cushions to large swelling tufts. Shoots to 3-4 cm, procumbent, pinnately or occasionally bipinnately branched, branches sometimes becoming attenuate. Leaves closely imbricate, incubous, overlapping and concealing stem, markedly asymmetrical, very convex, insertion oblique, 0.48-0.84 x 0.5-0.88 mm, (2-)3-4-lobed to 1/4-1/3 of their length, lobes triangular, acute (4-)7-12 cells wide at base, ending in 1-4 uniseriate cells. Underleaves erect, concave, 0.28-0.48 x 0.3-0.56 mm, 4-lobed to 1/3. Dioicous. *Habitat:* Epiphytic in montane forest, 2100-3200 m. *Distribution in Rwanda: Volcano NP:* Sabinyo. *Nyungwe NP:* Rwasenkoko, Uwinka, Mt. Bigugu. *Distribution in Africa:* Bioko, DR Congo, Uganda, Kenya, Tanzania, Lesotho, South Africa. Also Europe (Scotland, Ireland, France, Germany, Spain, SW Norway), Atlantic Islands (Azores, Madeira, Canaries), Jamaica, Yunnan. *Note: Lepidozia cupressina* ssp. *quinquefida* (Steph.) Pócs differs mainly in the leaves with 4-5 lobes. It is known from Ruwenzori and Kilimanjaro.






Fig. 263. Lepidozia pearsonii Spruce

Synonym: *Lepidozia hyalina* Steph. Plants pale or yellowish green. Shoots up to 6 cm long, stems procumbent, pinnate, branches usually becoming attenuate. Stem leaves usually distant, spreading to erecto-patent, not overlapping stem, plane to convex, asymmetrical, insertion oblique, 0.32-0.59 x 0.18-0.48 mm, (2-)3-lobed to 1/2-2/3 of their length, lobes narrowly triangular, acute, (2-)4-7 cells wide at base, ending in 1-2 uniseriate cells, branch leaves smaller, distant, mostly 3-lobed. Underleaves slightly concave, 0.2-0.4 x 0.26-0.4 mm. Dioicous. **Habitat:** Epiphytic in Paramo, 3800-4200 m. **Distribution in Rwanda: Volcano NP:** Karisimbi. **Distribution in Africa:** DR Congo, Uganda, Malawi, South Africa. Also Europe (England, SW Norway).



Figs 264 and 265 (next page). Lepidozia reptans (L.) Dumort.

Plants small, dull dark green. Shoots up to 3 cm long, procumbent, stems pinnately branched, small-leaved flagelliform branches often arising from ventral side of stem. Stem leaves distant to imbricate, not overlapping stem, insertion oblique, 0.24-0.56 x 0.18-0.48 mm, 3-4-lobed to 1/4-1/3 of their length, lobes triangular, acute to obtuse, 4-7 cells wide at base, ending in 1-2 uniseriate cells, branch leaves smaller, imbricate, mostly 3-lobed. Underleaves somewhat concave, 0.2-0.4 x 0.26-0.4 mm. Autoicous. Perianths narrowly ellipsoid or fusiform, plicate above, mouth small, denticulate. Habitat: Epiphytic in montane forest, 2800 m. Distribution in Rwanda: Nyungwe NP: Mt. Bigugu. Distribution in Africa: DR Congo (Mt. Kahuzi). Widespread in the Northern Hemisphere (Europe, Asia - China and Taiwan, N America).






Figs 266 and 267 (next page). Lepidozia stuhlmannii Steph.

Synonyms: Lepidozia stuhlmannii var. abyssinica (S.W.Arnell) Pócs; L. abyssinica S.W.Arnell; L. lacerata Steph. Plants forming loose mats. Shoots regularly pinnate or weakly bipinnate, usually 1-2 cm long, lateral branches distant, attenuate or flagelliform. Leaves approximate, 0.3-0.4 mm long, mostly 3-4-lobed, the lobes less than 0.5 of the leaf length, narrowly triangular, decurved or inflexed so that the whole leaf is convex, lobes 4-5 cells wide at base, with 1-2 uniseriate cells at apex, dorsal lobe often wider (7 cells), ventral lobe often narrower (3 cells). Underleaves usually narrower or only slightly wider than stem, 3-4-lobed. Autoicous. Habitat: Epiphytic in montane forest up to Hagenia-Hypericum forest and Erica forest, 2000-3300 m. Distribution in Rwanda: Volcano NP: Karisimbi, in the saddle between Bisoke and Karisimbi, Bisoke, Sabinyo. Nyungwe NP: Rwasenkoko, Gisakura, Rwasenkoko, Kamiranzovu. Distribution in Africa: Bioko, Cameroon, DR Congo, Ethiopia, Uganda, Kenya, Tanzania, Malawi, South Africa.





Figs 268 and 269 (next page). Lepidozia succida Mitt.

Synonym: *Sprucella succida* (Mitt.) Steph. Plants deep green, often forming cushions, stems pinnate or bipinnate. Main stems 2-3 cm long, sometimes stoloniform, branches regularly spaced, complanate or ascending and secund. Stem leaves 3-lobed to 0.25 of their length, distant to approximate, 0.5-0.6 mm long, not much longer than wide, branch leaves 2-lobed to 0.25 of their length, oblong, much longer than stem leaves, 0.5-1 mm long, 1.5-2 x as long as wide, approximate, nearly longitudinally inserted, dorsal margin forming an angle of 45°-80° with the stem. Underleaves mostly 4-lobed, lobed to 0.5 of their length. Dioicous. *Habitat:* Forest floor in dense montane forest, 1800-2000 m. *Distribution in Rwanda: Nyungwe NP:* Gisakura. *Distribution in Africa:* Guinea, Sierra Leone, Ivory Coast, Ghana, Nigeria, São Tomé, Bioko, Cameroon, Gabon, Rio Muni, Central African Republic, Congo-Brazzaville, DR Congo, Uganda, Angola. Also Madagascar.






Plants greenish to brownish, shoots 50 mm long and up to 4 mm wide. Leaves opposite to alternate, patent, convex, rounded or oblong, 1.3-1.8 mm long, ventral margin arched, dorsal margin less arched, shortly decurrent, margin entire. Underleaves free from the leaves or narrowly connate on one or both sides, deeply 2-lobed, the lobes longly


the leaves or narrowly connate on one or both sides, deeply 2-lobed, the lobes longly acuminate, sinus V-shaped, with 2-4(-rarely 6) teeth or spines on each side. Cells hexagonal, 35-40 µm wide, walls thin, oil bodies 2-3 per cell. Dioicous. Perianths 3 x 2 mm, inflated at base, mouth bilaterally compressed, truncate. **Habitat:** Forest floor in dense montane forest, 2000 m. **Distribution in Rwanda: Gishwati Forest:** Gikungu. **Distribution in Africa:** DR Congo, Kenya, Malawi, Zimbabwe, Lesotho, South Africa. Also Madagascar.



Figs 271 and 272 (next page). Leptoscyphus hedbergi (S.W.Arnell) R.M.Schust. Plants greenish to brownish, shoots 50 mm long and up to 4 mm wide. Leaves opposite to alternate, patent, convex, rounded or oblong, 1.3-1.8 mm long, ventral margin arched, dorsal margin less arched, shortly decurrent, margin entire. Underleaves free from the leaves or narrowly connate on one or both sides, deeply 2-lobed, the lobes longly acuminate, sinus V-shaped, with 6-8 spines on each side. Cells hexagonal, (25-)35-40(-50) μm wide, walls thin, oil bodies 2-3 per cell. Dioicous. Perianths 3 x 2 mm, inflated at base, mouth bilaterally compressed, truncate. Habitat: Hagenia-Hypericum forest, ericaceous belt and Dendrosenecio-Paramo, 2700-3400 m. Distribution in Rwanda: Volcano NP: Sabinyo, Karisimbi, Bisoke. Distribution in Africa: DR Congo (Mt. Kahuzi, Ruwenzori), Uganda (Ruwenzori and Virunga Volcanoes), Kenya (Mt. Kenya), Tanzania (Kilimanjaro).







Figs 273 and 274 (next page). Leptoscyphus infuscatus (Mitt.) E.W.Jones Plants brownish, shoots 2.5-3.5 mm wide. Leaves opposite to alternate, patent, convex, rounded or oblong, 1.3-1.8 mm long, ventral margin arched, dorsal margin less arched, shortly decurrent, apex with 1-3(-4) distant spiniform teeth, each tooth of 2-6 elongate cells. Underleaves free from the leaves or narrowly connate on one or both sides, deeply 2-lobed, the lobes longly acuminate, sinus V-shaped, with 1-4(-6) spinose teeth, short cilia or laciniae on each side. Cells hexagonal, 30-45 μm wide, walls thin, oil bodies 2-3 per cell. Dioicous. Perianths 3 x 1.5-2 mm, strongly inflated at base, mouth bilaterally compressed, truncate, shortly laciniate. Habitat: Epiphytic, on litter or on ground, 2500-3200 m. Distribution in Rwanda: Volcano NP: Bisoke. Nyungwe NP: Rwasenkoko, Mt. Bigugu. Distribution in Africa: Bioko, Cameroon, DR Congo, Ethiopia, Uganda, Tanzania, Malawi, Zimbabwe. Also Madagascar, Réunion.





Figs 275 and 276 (next page). Lethocolea congesta (Lehm.) S.W.Arnell Plants green, sometimes with purple margins. Stems 5-10 mm long, basally with leafless stolons. Leaves lingulate-ellipsoid, larger towards apex of the shoot, alternate, hardly decurrent on dorsal face. Underleaves only present in top below female organs, entire to slightly dentate. Marginal cells in a distinct row, 16-22 x 30-40 μm, cells in the centre rounded. Paroicous. Habitat: On soil with poor vegetation cover, in swamps, on rocks, cliffs or roadcuts, from montane forest to Hagenia-Hypericum forest and Dendrosenecio-Lobelia stuhlmannii paramo, 2000-3700 m. Distribution in Rwanda: Volcano NP: Karisimbi, in the saddle between Bisoke and Karisimbi, Karisimbi, on the E-slopes along trail to summit. Nyungwe NP: Rwasenkoko, Karamba, along abandoned road to Burundi. Distribution in Africa: DR Congo, Uganda, Kenya, Tanzania, Lesotho, South Africa. Also Comoros, Réunion.








Fig. 277. Lopholejeunea eulopha (Tayl.) Schiffn.

Plants dark brown-olive to nearly black, shoots 2-3(-5) cm long and 1.4-2(-2.8) mm wide. Leaves imbricate. Lobe concave at ventral face, obovate-elliptic, rounded and often involute at apex, dorsal base truncate to rounded, (0.6-)0.7-0.9(-1.2) x (0.7-)1-1.3(-1.6) mm, lobule with arched keel forming an obtuse angle with the ventral margin of lobe, 0.15-0.27 x 0.2-0.375 mm, lobule sometimes reduced. Underleaves imbricate to contiguous, large, 5-8 x as wide as the stem, reniform, wider than high, (0.4-)0.5-0.8 x 0.9-1.2(-1.4) mm. Cells hexagonal, wall with non-nodulose trigones and nodulose-elongated intermediate thickenings, (22-)25-30(-35) x (28-)30-36(-45) μm. Monoicous. Perianth covered by female bracteoles or weakly exserted, obovate, rounded or subcordate at apex, 2 lateral and 2 ventral keels present, winged and with laciniae, 1.1-1.6 x 0.8-1 mm. Habitat: Epiphytic or epiphyllous in montane forest, 2000 m. Distribution in Rwanda: Nyungwe NP: Karamba, Kamiranzovu. Distribution in Africa: Tanzania. Also Comoros, Madagascar, Mauritius, Réunion, Seychelles.



Fig. 278. Lopholejeunea nigricans (Lindenb.) Schiffn.

Synonym: Lopholejeunea abortiva (Mitt.) Steph. var. fragilis (Steph.) Vanden Berghen. Plants brown to dark brown-green, shoots 1-3 cm long and 0.9-1.4(-1.6) mm wide. Leaves contiguous or imbricate. Lobe elliptic, subsymmetrical, entire, rounded, obtuse or apiculate at apex, plane or weakly concave, 0.4-0.6(-0.75) x 0.5-0.8(-1) mm, lobule well developed, large, 1/4-1/2 as long as the lobe, proximal part inflated, keel very convex forming an obtuse angle with the margin of the lobe, 0.13-0.15(-0.22) x 0.18-0.25(-0.38) mm, sometimes reduced. Underleaves distant to imbricate, (2-)3-4 x as wide as the stem, reniform to suborbicular, entire, 0.27-0.4(-0.6) x 0.3-0.6(-0.75) mm. Cells with small trigones and nodulose-elongated intermediate thickenings, 18-26(-30) x 20-30(-40) µm. Perianth shortly to longly exserted, compressed, obovate to obcordate, rounded, retuse or emarginate at apex, with 2 lateral and 2 ventral keels. Habitat: Epiphytic or epiphyllous in montane forest, 2000 m. Distribution in Rwanda: Nyungwe NP: Karamba. Distribution in Africa: Guinea, Sierra Leone, Ivory Coast, Ghana, Togo, Nigeria, Bioko, Cameroon, Rio Muni, Gabon, Central African Republic, Congo-Brazzaville, DR Congo, Burundi, Ethiopia, Tanzania, Malawi, Zambia, Zimbabwe, Mozambique, South Africa. Also Madagascar, Mauritius, Réunion, Rodriguez, Seychelles.




Fig. 279. Lopholejeunea subfusca (Nees) Schiffn.

Plants dark brown, shoots 1-3 cm long and (0.8-)1-1.3(-1.75) mm wide, sometimes microphyllous shoots present. Leaves weakly imbricate. Lobe subelliptic, falcate, subsymmetrical, rounded at apex, plane, 0.4-0.6(-0.75) x 0.5-0.8(-1) mm, lobule well developed, ovate, proximal part inflated, 0.15-0.2 x 0.2-0.26 mm. Underleaves distant to imbricate, 3-5 x as wide as the stem, reniform to elliptic, entire, 0.3-0.5 x (0.28-)0.45-0.6(-0.7) mm. Cells with small trigones and nodulose-elongated intermediate thickenings, 20-23 x (20-)23-27(-30) μm. Monoicous. Perianth often nearly entirely covered by female bracteoles, sometimes exserted to 1/5 of its length, compressed, obovate to obcordate, rounded to subtruncate at apex, with 2 lateral and 2 ventral keels bearing irregularly triangular laciniae. **Habitat:** Epiphytic or epiphyllous in montane forest, 2000 m. **Distribution in Rwanda: Nyungwe NP:** Kamiranzovu. **Distribution in Africa:** Guinea, Sierra Leone, Ivory Coast, Ghana, Togo, Nigeria, Annobon, Bioko, Cameroon, Rio Muni, Gabon, Central African Republic, DR Congo, Kenya, Tanzania, Angola, South Africa. Also Comoros, Madagascar, Mauritius, Réunion, Seychelles



Fig. 280. Lophozia jamesonii (Mont.) R.M.Schust.

Synonyms: *Andrewsianthus jamesonii* (Mont.) Váňa; *A. kilimanjaricus* (S.W.Arnell) Grolle & Váňa. Plants pale green to brownish, stems 0.4-1.5 cm long, prostrate to ascending. Leaves distant to imbricate, erect-spreading, oblong, subequally 2-lobed, rarely 3-lobed. Underleaves subulate to reduced to 1-2 cells or absent. Cells thin-walled, with trigones, 25-30 x 30-45 µm. **Habitat:** Epiphyte on ericaceous shrubs, 3100-3400 m. **Distribution in Rwanda: Volcano NP:** Sabinyo. **Distribution in Africa:** DR Congo, Uganda, Kenya, Tanzania.



Figs 281 and 282 (next page). *Marchesinia deslooveri* Vanden Berghen Plants large, epiphytic, deep green to brown. Stems up to 3-4 cm long. Leaves alternate, imbricate, wide-spreading. Lobes concave, elliptic, 1.2-1.6 mm long, apex acuminate, margin entire. Lobules 0.4-0.52 x 0.58-0.6 mm, usually flat, apical tooth with 1-3 cells, free margin usually plane, with 2-4 small teeth. Cells with trigones 26-31 x 30-35 μm. Underleaves 3-5 times as large as stem, 0.9-1.3 x 0.98-1.5 μm. Monoicous. Perianths obcordate, truncate, flat and compressed, plane on both surfaces or with obscure keel on ventral surface, margins entire, 2-2.2 x 3.4-3.6 mm. Habitat: Epiphytic in montane bamboo forest, 2350 m. Distribution in Rwanda: Nyungwe NP: Rugera. Distribution in Africa: Tanzania.



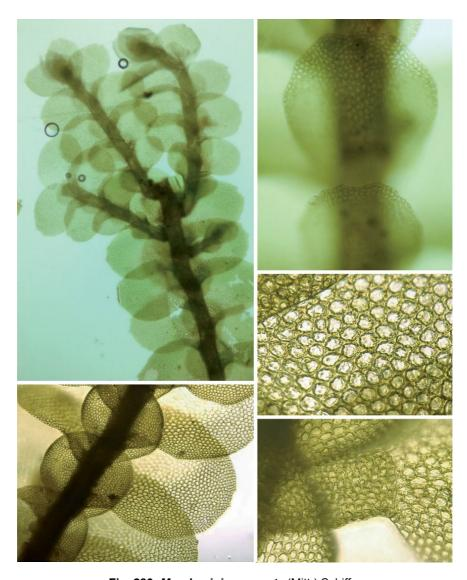


Fig. 283. Marchesinia excavata (Mitt.) Schiffn.

Plants large, epiphytic, deep green to brown. Stems up to 4.5 cm long. Leaves alternate, imbricate, wide-spreading. Lobes concave, elliptic, 0.8-0.9 x 0.45-0.6 mm, apex rounded but usually with a sharp apiculus and also with few minute teeth. Lobules 0.4-0.52 x 0.58-0.6 mm, usually flat, with only 1 apical tooth consisting of 1-2 cells. Cells with trigones 20-25 x 20-30 μm. Underleaves 3-5 x as large as stem, 0.9-1.3 x 0.9-1.2 μm. Dioicous. Perianths obcordate, truncate, flat and compressed, keeled laterally but not winged, 1.6 x 0.9 mm. Habitat: Epiphytic in montane forest, 2000-2200 m. Distribution in Rwanda: Nyungwe NP: Gisakura. Distribution in Africa: Guinea, Sierra Leone, Ghana, Togo, Nigeria, Annobón, São Tomé, Bioko, Cameroon, Gabon, Rio Muni, DR Congo, Uganda, Kenya, Tanzania, Malawi, Zambia. Also Socotra, Madagascar.




Fig. 284. Marsupella emarginata (Ehrh.) Dumort.

Plants green to reddish-brown or brownish, in dense patches, shoots (10-)20-50 mm high and 1.6-2.4 mm wide, erect, simple or with few branches. Leaves contiguous to imbricate, round ate, bilobed to 0.2-0.3 of their length, lobes obtusely pointed to subacute. Cells with thin walls and large trigones, 17-30 µm in diameter. Dioicous. Perianth short, tubular, irregularly lobed, nearly ridde within bracts. **Habitat:** On rocks in *Dendrosenecio* paramo and in *Alchemilla* mats interrupted by boulders, 4200-4400 m. **Distribution in Rwanda: Volcano NP:** Karisimbi, on the E slope in the alpine belt. **Distribution in Africa:** DR Congo, Uganda, Tanzania. Also in the Northern Hemisphere and in high mountains of Central and South America and South East Asia.



Fig. 285. Marsupella subintegra S.W.Arnell

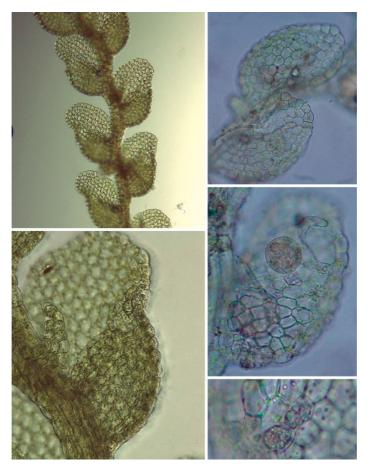
Plants reddish-brown or brownish, in dense patches, shoots 10-15 mm high and 1.2-2 mm wide, erect, simple or with few branches. Leaves contiguous to imbricate, roundate, bilobed to 0.2-0.3 of their length, lobes obtusely pointed to subacute. Cells with thin walls and large trigones, 17-30 µm in diameter. Dioicous. Perianth absent. **Habitat:** On rocks in *Dendrosenecio* paramo, 3700-4500 m. **Distribution in Rwanda: Volcano NP:** Karisimbi. **Distribution in Africa:** Uganda, Malawi. Also Réunion, Nepal, Borneo, Sumatra, Papua New Guinea.



Figs 286 and 287 (next page). *Mastigophora diclados* (Brid. ex Web.) Nees Plants reddish to yellowish-brown. Stems procumbent to ascending or erect, up to 10 cm long, 1-2-pinnate, mature branches with attenuate apices with small leaves. Leaves, 2-3-lobed, 0.5-1.1 mm long, divided for 0.8-0.9 of their length, dorsal lobes large, ventral lobes much smaller, with triangular laciniae at both lobes. Cells with large trigones, walls pigmented, 20-25 x 25-35 µm. Underleaves 2-lobed, similar to lateral leaves. Habitat: Epiphytic in montane forest, 2000-2200 m. Distribution in Rwanda: Nyungwe NP: Rugege, Gisakura, Karamba, Kamiranzovu. Distribution in Africa: Annobón, São Tomé, Bioko, Cameroon, Gabon, Rio Muni, Ethiopia, Uganda, Tanzania. Also Ascension, Comoros, Madagascar, Mauritius, Réunion, Seychelles.





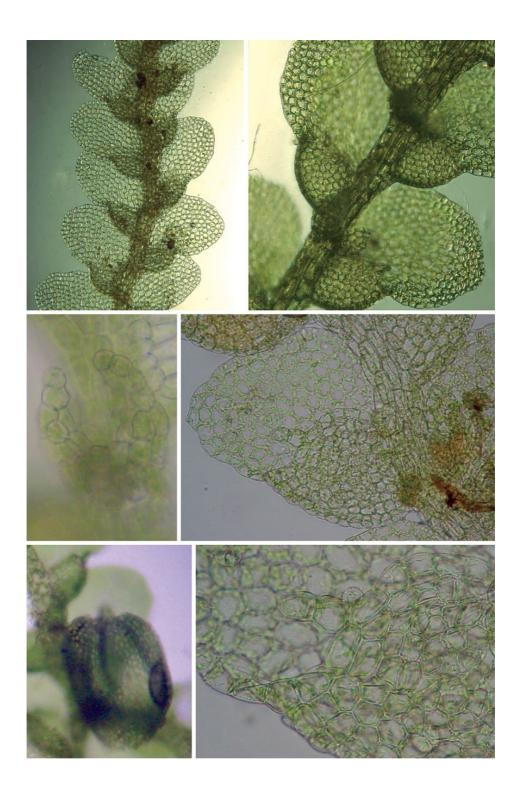


Figs 288 and 289 (next page). Microlejeunea africana Steph. Synonyms: Lejeunea ulicina ssp. africana (Steph.) Vanden Berghen; L. ulicina ssp. ocellifera (S.W.Arnell) R.M.Schust. Plants very small, 2-5 mm long and 0.1-0.2 mm wide, epiphytic or epiphyllous, pale green to pure-green. Leaves dimorphous, distant to contigous, 0.15-0.22 mm long, in sterile shoots the portion of the lobe extending forward from the lobule about equal to the lobule, with ventral margin almost in line with keel. Lobes suberect, apex rounded, margins entire, ocelli 1-3. Lobules inflated, elongate ovate, apical tooth curved, spiniform. Cells thin-walled, 15-18 x 18-20 µm. Underleaves bifid to 1/3-2/5 of their length, longer than wide, 1.5 x stem width. Dioicous, Perianths inflatedpyriform, with 5 slightly crenulate keels. Habitat: Epiphytic or epiphyllous in montane forest up to Dendrosenecio-Lobelia stuhlmannii paramo, 2000-3600 m. Distribution in Rwanda: Volcano NP: Karisimbi, on the E-slopes along trail to summit. Gishwati Forest: Gikungu. Nyungwe NP: Rwasenkoko, Karamba, Kamiranzovu, Gisakura, Uwinka, Mt. Bigugu. Distribution in Africa: Guinea, Guinea-Bissau, Sierra Leone, Ghana, Benin, Togo, Nigeria, Principe, Annobón, São Tomé, Bioko, Cameroon, Central African Republic, Congo-Brazzaville, DR Congo, Burundi, Ethiopia, Uganda, Kenya, Tanzania, Malawi, Zimbabwe, Mozambique, Lesotho, South Africa. Also Socotra, Comoros, Madagascar, Mauritius, Réunion, Rodriguez, Seychelles.





Figs 290 and 291 (next page). Microlejeunea kamerunensis Steph. Synonym: Lejeunea kamerunensis (Steph.) Vanden Berghen. Plants very small, 2-5 mm long and 0.35-0.6 mm wide, epiphytic or epiphyllous, pale green to pure-green. Leaves dimorphous, distant to contigous, 0.15-0.2 x 0.2-0.4 mm. Lobes ovate, asymmetric, spreading at right angle to the stem, leaves of sterile shoots with ventral margin arched. forming a distinct sinus with keel apex rounded, margins entire or crenulated, ocelli (1-)2-6(-8), in an irregular group. Lobules c. 1/2 of the length of the lobe, apical tooth falcate, acute, 40-50 µm long. Cells thin-walled, 15 x 17 µm. Underleaves bifid to 1/2 of their length, longer than wide, 1.5-2 x stem width, 0.06-0.1 x 0.09-0.13 mm. Dioicous. Perianths inflated-pyriform, 0.27-0.3 x 0.5-0.6 mm, conically obovate or narrow pyriform, with 5 slightly crenulate keels. Habitat: Epiphytic or epiphyllous in montane forest up to Hagenia-Hypericum forest and Dendrosenecio-Lobelia stuhlmannii paramo, 1950-3600 m. Distribution in Rwanda: Volcano NP: Karisimbi, in the saddle between Bisoke and Karisimbi, Karisimbi, on E-slopes along trail to summit. Nyungwe NP: Rwasenkoko, Gisakura, Karamba, Kamiranzovu, Rwankuba, Uwinka. Distribution in Africa: Sierra Leone, Ivory Coast, Nigeria, Princípe, São Tomé, Bioko, Cameroon, DR Congo, Burundi, Uganda, Kenya, Tanzania, Zimbabwe, Mozambique. Also Mauritius, Réunion.







Fig. 292. Microlejeunea nyandaruensis Pócs

Plants very small, 2-5 mm long and 0.2-0.3 mm wide, epiphytic or epiphyllous, pale green to pure-green. Leaves dimorphous, distant to contiguous, 300-400 x 250-300 μm. Lobes suberect, apex rounded, margins entire or crenulated, ocelli (1)2-6(-8), in an irregular group. Lobules inflated, elongate ovate, apical tooth falcate, often hidden by the enrolled free margin, hyaline papilla distal. Cells thin-walled, 20 x 20-35 μm. Underleaves bifid to 1/3-2/5 of their length, longer than wide, 1.2-2.0 x stem width, 200 x 150 μm. Autoicous. Perianths inflated-pyriform, 350-700 μm long, conically obovate or narrow pyriform, with 5 slightly crenulate keels. **Habitat:** Epiphytic in *Dendrosenecio-Lobelia stuhlmannii* paramo, 3600 m. **Distribution in Rwanda: Volcano NP:** Karisimbi, on E-slopes along trail to summit. **Distribution in Africa:** Kenya.



Figs 293 and 294 (next page). *Mnioloma fusca* (Lehm.) R.M.Schust. Synonym: *Calypogeia fusca* (Lehm.) Steph. Plants usually terrestric, small to mediumsized, pale-brown to dark-brown, 1-2 mm wide. Stems prostrate to ascending, 0.1-0.2 mm wide. Leaves imbricate, alternate, oblong-ovate to broadly ovate, 0.5-1.0 x 0.4-0.8 mm, apex rounded or slightly emarginate, ventral base decurrent. Cells thin-walled, with small nodulose trigones, subapical cells 20-30 x 30-40 μm, mid-leaf cells 25-30 x 34-50 μm, cuticle verrucose, oil bodies compound, finely granular (*Jungermannia*-type), colourless, 2-6 per cell. Underleaves 1.5-2 x as wide as the stem, rounded, apex minutely emarginate to rounded, base not decurrent, margin dentate or entire. *Habitat*: On soil, rotten wood and on roadcuts 1950-2100 m. *Distribution in Rwanda*: *Nyungwe NP*: Gisakura, Uwinka. *Distribution in Africa*: Bioko, Cameroon, DR Congo, Ethiopia, Uganda, Tanzania, Lesotho, Swaziland, South Africa. Also Azores, St. Helena, Mauritius, Réunion, Seychelles.









Fig. 295. Notoscyphus lutescens (Lehm. & Lindenb.) Mitt.

Synonym: Notoscyphus belangerianus (Lehm. & Lindenb.) Mitt. Plants terrestrial, green to red, shoots 1-2 mm wide. Leaves alternate to subopposite, ovate-oblong, 0.4-1 x 0.3-0.6 mm, apex rounded or truncate. Cells usually with large trigones, rectangular, 20-35 x 25-45 μm. Underleaves small, narrower than stem, divided into 2 subulate lobes. Dioicous.

Habitat: Quartzitic rocks in montane forest, 2000 m. Distribution in Rwanda: Nyungwe NP: Karamba. Distribution in Africa: Cameroon, DR Congo, Burundi, Malawi, South Africa. Also Comoros, Madagascar, Mauritius, Réunion.



Figs 296 and 297 (next page). Odontolejeunea lunulata (Web.) Schiffn.

Plants large, forming dense mats of several cm², shoots (1.8-)2.5-3.2 mm wide. Lobe ovate, rounded and sometimes dentate at apex, 0.18-0.3 x (0.27-)0.3-0.45 mm.

Lobule inflated, ovate, c. 0.22 x 0.32 mm, keel convex. Underleaves with disc-like paramphigastria for adhesion on leaf surfaces. Monoicous. Perianth compressed, obovate to oblong, dorsal face smooth, ventral face with obtuse keel, lateral keels dentate, 0.7-1 x 1-1.4 mm. Habitat: Epiphyllous in montane forest, 1970-2000 m. Distribution in Rwanda: Nyungwe NP: Gisakura, Karamba, Kamiranzovu. Distribution in Africa:

Guinea, Sierra Leone, Ivory Coast, Nigeria, Bioko, São Tomé, Cameroon, Rio Muni, Congo-Brazzaville, DR Congo, Ethiopia, Uganda, Kenya, Tanzania, Mozambique. Also Comoros, Madagascar, Mauritius, Réunion.





Figs 298 and 299 (next page). *Omphalanthus roccatii* (Gola) R.M.Schust. Synonyms: *Evansiolejeunea roccatii* (Gola) Vanden Berghen; *Acrolejeunea convexa* Steph.; *Omphalanthus renistipulus* Steph. Plants robust, epiphytic, yellowish-green to brownish, shoots up to 3 cm long. Lobe ovate, rounded and obtuse at apex, decurved, 0.8 x 1 mm. Lobules subquadrangular, their free margins not incurved, apical tooth 1-celled. Cells thick-walled, trigones prominent and bulging, 18 x 27 μm. Underleaves entire, rounded, inserted on four or more rows of stem cells, insertion arched. Dioicous. Androecia not observed. Gynoecia without innovations beneath, immersed in the cucullate bracts. Perianths emerging from surrounding bracts, pyriform-cylindrical, inflated, with 5-6 acute keels (2 ventral keels, 2 lateral keels, 1-2 dorsal keels). Habitat: Epiphytic in ericaceous forest, 2900-3100 m. Distribution in Rwanda: Volcano NP: Sabinyo. Nyungwe NP: Mt. Bigugu. Distribution in Africa: DR Congo (Uvira, Kahuzi, Biéga, Ruwenzori), Uganda (Ruwenzori).






Fig. 300. Plagiochila barteri Mitt.


Plants up to 2-6(-10) cm long, shoots up to (2.4-)3-5(-7) mm wide, with intercalary ramifications. Leaves contiguous to imbricate, subtriangular-ovate, (0.8-)1.6-2.4 x 2-3.2 mm, ventral appendix well developed, convex, 0.8-1.2 mm high, dentate or entire-serrate at margin, ventral margin slightly convex, with 10-20 long involute, and acute teeth, dorsal margin involute, entire or dentate, prolonged by a wing. Cells with large trigones, 25-30 x 30-35 μm. Dioicous. Perianth ovate-oblong, 2.6-3 x 4.4-5 mm, dorsal keel not winged, apex dentate at mouth. **Habitat:** Epiphyte in montane forest, 2000-2500 m. **Distribution in Rwanda: Nyungwe NP:** Rwasenkoko, Karamba, Kamiranzovu, Uwinka, W edge of forest near Gisakura. **Distribution in Africa:** Sierra Leone, Togo, São Tomé, Princípe, Bioko, Cameroon, Gabon, DR Congo, Ethiopia, Kenya, Tanzania, Malawi, Zimbabwe. Also Comoros, Madagascar, Mauritius, Réunion.



Figs 301 and 302 (next page). Plagiochila colorans Steph.

Synonym: *Plagiochila barteri* ssp. *colorans* (Steph.) Pócs. Plants up 15-30 cm long, shoots up to 7-9 mm wide, with few or without ramifications. Leaves broadly triangular, 4.4 x 3 mm, postical base widely ampliate, shortly decurrent in a broad erose wing, antical base longly decurrent, auriculate at base, the insertions meeting at mid-line, stem completely concealed from above and below, leaf narrowed to the rounded apex, with small spiniform teeth. Cells with large trigones, 15-22 x 20-30 µm. Dioicous. Perianth ovate-oblong, 2.6-3 x 4-5 mm, dorsal keel not winged, apex dentate at mouth. *Habitat*: Epiphyte in *Hagenia-Hypericum* forest, *Erica* forest, *Dendrosenecio-Lobelia stuhlmannii* paramo 2900-3900 m. *Distribution in Rwanda: Volcano NP:* Karisimbi, SW of Susa River, in the saddle between Mt. Bisoke and Mt. Karisimbi, on the E-slopes along trail to summit. *Nyungwe NP:* Mt. Bigugu. *Distribution in Africa:* DR Congo (Kahuzi-Biéga, Ruwenzori), Ethiopia (Bale), Uganda (Virunga Volcanoes, Ruwenzori), Kenya (Mt. Kenya), Tanzania (Mt. Meru, Kilimanjaro).






Figs 303 and 304 (next page). Plagiochila ericicola Steph.

Synonym: *Plagiochila hedbergii* S.W.Arnell. Plants up to 30 cm long, green, shoots up to 5 mm wide, with regularly pinnate to bipinnate branching. Leaves distant, ovate except for the longly decurrent tapering antical base, antical margin not strongly inrolled, nearly straight at about 50° to the stem, postical base narrow, longly decurrent, postical half of leaf strongly deflexed to lie at right angles to the stem, apex, postical margin and distal part of postical base regularly ciliate-dentate, teeth straight, of 1-3 cells. Cells with large nodular trigones, 21-27 x 25-30 µm. *Habitat:* Epiphyte in *Hagenia-Hypericum* forest, *Erica* forest, *Dendrosenecio-Lobelia stuhlmannii* paramo, 3000-3900 m. *Distribution in Rwanda: Volcano NP:* Karisimbi, Bisoke, Sabinyo, Muhabura. *Distribution in Africa:* DR





Figs 305 and 306 (next page). Plagiochila exigua (Taylor) Taylor Plants up to 1-2 cm long, shoots up to 0.8-1.8 mm wide, with intercalary ramifications, microphyllous flagellae abundant. Leaves distant to contiguous, caducous, convex, distinctly narrowed at insertion, 0.5-1.2 x 0.3-6 mm, margin not or only slightly decurrent, bilobed to c. 1/3, lobes acuminate, spreading and thus V-shaped, dorsal margin entire or rarely with 1 tooth, ventral margin with 0-1(-2) teeth with 2-3 cells in a row. Cells with small trigones, 20-25 x 20-28 μm. Vegetative reproduction with caducous leaves. Habitat: Epiphyte in Erica forest, 3300-3500 m. Distribution in Rwanda: Volcano NP: Gahinga, Muhabura. Distribution in Africa: DR Congo, Ethiopia, Uganda, Kenya, Tanzania, Malawi, Lesotho, South Africa. Also atlantic Europe (Scotland, England, Ireland, SW Norway, NW France, N Spain, Switzerland, Italy), Azores, Madeira, Canaries, Réunion, North America, Caribbean, South America, Asia (Bhutan, Japan).






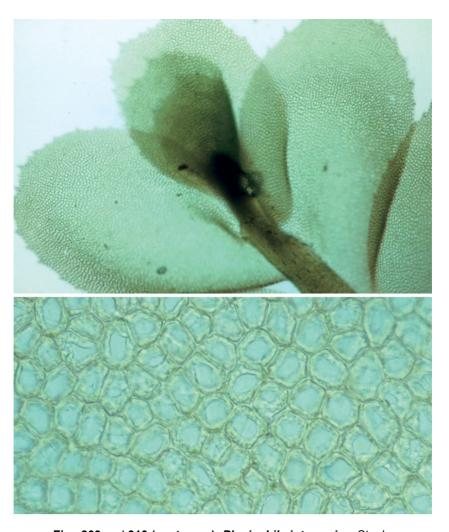
Fig. 307. Plagiochila fusifera Tayl.

Plants forming lax tufts, fronds 1-3 cm tall, arising from basal stolons, shoots 3-4.5 mm wide, dichotomously branched distally. Leaves approximate to somewhat imbricate, 1.4-1.7 mm long, ovate to oblong-triangular, dorsal margin nearly straight or weakly concave, shortly decurrent, insertion shorter than width of leaf, ventral base shortly and narrowly decurrent, leaf apex variable, rounded or truncate, leaf margin dentate around the whole of apex and ventral margin with ± triangular teeth, often with some teeth on ventral base. Cells isodiametric, 20-25 x 20-30 μm, trigones distinct, small or medium-sized. Habitat: Epiphyte in montane rainforest, 2500 m. Distribution in Rwanda: Gishwati Forest: N end of Gishwati, W of Gakarara. Nyungwe NP: Uwinka. Distribution in Africa: Senegal, Guinea, Sierra Leone, Ivory Coast, Togo, Ghana, Nigeria, São Tomé, Princípe, Bioko, Cameroon, Gabon, Central African Republic, DR Congo, Ethiopia, Somalia, Uganda, Kenya, Tanzania, Malawi, Zambia.



Fig. 308. Plagiochila heterostipa Steph.

Plants with fronds up to 5 cm long, distantly pinnate to bipinnate, 3-4.5 mm wide. Leaves (1.2-) 1.5-2(-2.5) mm long, contiguous or distant, ovate to oblong, dorsal base moderately to longly decurrent in a narrow wing, obliquely inserted, leaving the dorsal side of the stem well exposed, dorsal margin arching outwards at an angle of 45°-70°(-80°), ventral base shortly decurrent, leaf apex truncate, leaf margin coarsely and irregularly dentate with 3-4(-5) teeth at apex, and 2-4 teeth on ventral margin, dentition generally coarser and shorter than in *P. terebrans* (see below). Cells 17-20 x 20-23 µm, trigones medium-sized, sharply defined. Dioicoius. Perianth widely triangular, slightly longer than wide. **Habitat:** Epiphyte in submontane to montane rainforest, 2000-2500 m. **Distribution in Rwanda: Nyungwe NP:** Uwinka. **Distribution in Africa:** Ivory Coast, Gabon, DR Congo, Burundi, Uganda, Kenya, Tanzania, Angola, Malawi, Zimbabwe, Swaziland, South Africa.



Figs 309 and 310 (next page). Plagiochila integerrima Steph.


Synonym: *Plagiochila blanda* Steph. Plants forming dense mats up to 1-3 cm tall, shoots 0.5-2 cm long and 3-4.8(-6) mm wide with exclusively intercalary ramifications Leaves distant to contiguous or slightly imbricate, obovate-oblong, cuneate at base, (1-)1.2-2 x 1.8-3.4 mm, ventral margin shortly decurrent on stem, sinuate, with 1-6 small teeth in distal part towards apex, apex rounded or truncate, subentire or irregularly dentate, with 3-8 acute teeth. Cells without trigones or with small nodulose trigones, 24-30 x 30-40 µm. **Habitat:** Lithophytic or terrestric, occasionally epiphytic in montane rainforest, often near streams or rivers, 1900-2400 m. **Distribution in Rwanda: Nyungwe NP:** Nyungwe, c. 7 km E of Pindura, Kamiranzovu, Uwinka. **Distribution in Africa:** Guinea, Sierra Leone, Ivory Coast, Togo, Ghana, Nigeria, São Tomé, Bioko, Cameroon, Gabon, Rio Muni, Central African Republic, Congo-Brazzaville, DR Congo, Burundi, Ethiopia, Somalia, Uganda, Kenya, Tanzania, Malawi, Zimbabwe. Also Madagascar, Mauritius, Réunion, Seychelles.







Figs 311 and 312 (next page). *Plagiochila kiaerii* Gottsche Synonym: *Plagiochila divergens* Steph. Plants similar to *Plagiochila fusifera*, differing mainly in being much larger and more richly branched, fronds pinnately or bipinnately branched, 4-8 cm tall, shoots 4-6 mm wide. Leaves 2-3.5 mm long, dentition variable, usually dentate near apex and in the distal part of the ventral margin, entire proximally, involute leaf margin prolonged by an obliquely inserted wing on stem. Cells with large nodulose trigones, 18-22 x 20-26 μm. Dioicous. Perianth subtriangular, 1.4-1.6 x 1.5-2 mm, mouth ciliate. *Habitat:* Epiphyte in montane rainforest, 2000 m. *Distribution in Rwanda:* Nyungwe NP: Rugege. *Distribution in Africa:* DR Congo, Burundi, Uganda, Kenya, Tanzania, Angola, Malawi, South Africa. Also Madagascar, Seychelles.







Fig. 313. Plagiochila lastii Mitt.

Plants up to 6-8 cm long, shoots up to 3-5 mm wide, often pendulous, laxly pinnate or bipinnate. Leaves distant to contiguous, triangular, postical margin on main axis at 90°, postical bases forming a low but well-marked crest, longly decurrent in a narrow and undulate wing, postical margin at apex coarsely and irregularly dentate or biserrate with 2-4 principal teeth. Cells with distinct trigones and intermediate thickenings, 15-24 x 20-40 µm. Underleaves often conspicuous, bifid, deeply laciniate. Dioicous. Perianth ovate or elliptic, 2 x as long as wide, apex closely and shortly laciniate. **Habitat:** Montane rainforest, 2450 m. **Distribution in Rwanda: Nyungwe NP:** Uwinka. **Distribution in Africa:** DR Congo, Ethiopia, Uganda, Kenya, Tanzania, Malawi, Zimbabwe, South Africa.



Figs 314 and 315 (next page). *Plagiochila pectinata* (Willd. ex Web.) Lindenb. Plants up to 2-6 cm long, shoots up to (2.8-)4-6(-7) mm wide, with intercalary ramifications Leaves distant to contiguous, slightly imbricate, slightly falcate, cuneate at base and convex dorsally, usually 2 x long as wide, (0.8-)1-2 x (1.8-)2.3-3.8 mm, ventral margin convex, slightly decurrent at stem, forming an angle of 45° with the stem, in distal part 2-4(-7) triangular teeth, apex acute, rarely truncate, in proximal part (1-)2-6(-8) triangular teeth. Cells with distinct trigones, 23-30 x 32-45 μm. Dioicous. Androecium 2.4-4.5 mm long, bracts imbricate. Perianth ovate or elliptic, 1.1-1.7 x 1.7-3.4 mm, not winged, apex with 10-16 cilia on each side of mouth. *Habitat*: Epiphyte in montane rainforest and ericaceous forest, 2450-3000 m. *Distribution in Rwanda: Nyungwe NP:* Uwinka. *Volcano NP:* Muhabura. *Distribution in Africa:* Sierra Leone, Ghana, São Tomé, Bioko, Cameroon, Gabon, Rio Muni, DR Congo, Uganda, Kenya, Malawi. Also Madagascar, Mauritius, Seychelles.

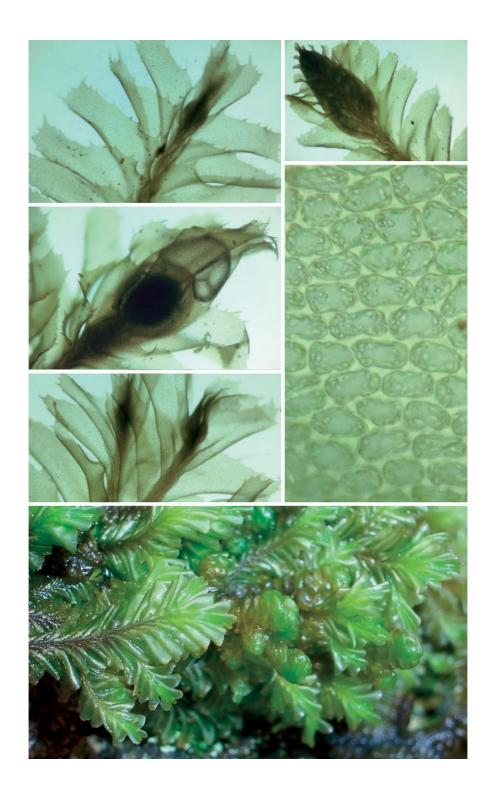






Figs 316 and 317 (next page). Plagiochila squamulosa var. sinuosa (Mitt.) Vanden Berghen


Synonym: *Plagiochila sinuosa* Mitt. Close to *P. squamulosa* var. *squamulosa* but differing in shorter teeth that are triangular rather than spiniform, plants usually more closely and regularly pinnate or bipinnate. *Habitat*: Epiphyte in *Lobelia mildbraedii-Cyperus denudatus* bog, ericaceous heath with *Andropogon shirensis* and montane forest, 2400-2500 m. *Distribution in Rwanda: Gishwati Forest*: W of Gakarara. *Nyungwe NP*: Rwasenkoko. *Distribution in Africa*: Cameroon, DR Congo, Burundi, Ethiopia, Uganda, Kenya, Tanzania, Angola, Malawi, Zambia, Zimbabwe. Also Madagascar, Mauritius.





Synonym: *Plagiochila pseudoattenuata* S.W.Arnell. Plants up to 1-2 cm tall, shoots up to 1.5-2 mm wide, with intercalary ramifications, microphyllous flagellae abundant. Leaves distant to contiguous, obovate or suborbicular, 0.58-0.82 x 0.72-1 mm, ventral margin convex, nearly hemicircular, apex rounded, ventral margin and apex with (4-)6-9(-10) teeth with 2-3 cells in a row. Cells with large trigones, 19-25 x 23-26 µm. Vegetative reproduction with caducous leaves. **Habitat:** Epiphyte in *Dendrosenecio-Lobelia stuhlmannii* paramo, 3600-3900 m. **Distribution in Rwanda: Volcano NP:** Karisimbi, on the E-slopes along trail to summit. **Distribution in Africa:** DR Congo, Uganda, Kenya, Tanzania, Malawi, Lesotho. Also Madagascar.






Figs 320 and 321 (next page). Plagiochila terebrans Lindenb. ex Nees & Mont.
Plants in dark green tufts, shoots up to 3-5(-10) cm long and 2-5(-7) mm wide, irregularly pinnate-bipinnate. Leaves distant to contiguous, sometimes slightly imbricate, 0.7-1.5 x 1.5-3.2 mm, slightly falcate, ventral appendix lacking, ventral margin convex, slightly decurrent at stem, in distal part with 4-10 unequal and broadly triangular teeth, dorsal margin concave, with 0-3 small teeth. Cells with distinct non-nodulose trigones, 15-20 x 22-35 μm. Dioicous. Perianth ovate or oblong, 1.2-1.8(-2.4) x 1.6 x 2.4 mm, dorsal keel with wing, apex with long and fimbriate cilia on each side of mouth. Habitat: Epiphyte in montane rainforest, Hagenia-Hypericum forest, ericaceous shrub and Dendrosenecio-Lobelia stuhlmannii paramo, 2000-3900 m. Distribution in Rwanda: Volcano NP: Karisimbi, in the saddle between Mt. Bisoke and Mt. Karisimbi, on the E-slopes along trail to summit, Erica forest SW of Susa river. Nyungwe NP: Rwasenkoko, Karamba, Kamiranzovu, Uwinka, Gisakura. Distribution in Africa: Ivory Coast, Annobón, São Tomé, Bioko, Cameroon, Rio Muni, DR Congo, Burundi, Ethiopia, Uganda, Kenya, Tanzania, Angola, Malawi. Also Comoros, Madagascar, Mauritius, Réunion.






Fig. 322. Plicanthus giganteus (Steph.) R.M.Schust.

Synonyms: Chandonanthus hirtellus ssp. giganteus (Steph.) Vanden Berghen; C. giganteus Steph. Plants epiphytic or rupicolous, large, robust, yellowish-green to brown. Stems suberect to erect, up to 10-12 cm long, with paraphyllia. Leaves imbricate, transversely inserted, asymmetrically 3-lobed, to 3 mm long, margins long-ciliate near base, with 15-20 cilia on each margin, cilia about 180 μm long. Cells with large, bulging trigones, 15-25 μm in diameter towards apex, basal leaf cells elongate, 30-40 x 15-20 μm. Underleaves as large as leaves, deeply 2-lobed, margin long-ciliate. Habitat: Hagenia-Hypericum forest (with mossballs on branches) and Erica forest, 3000 - 3500 m. Distribution in Rwanda: Volcano NP: Sabinyo, Karisimbi, in the saddle between Mt. Bisoke and Mt. Karisimbi, Karisimbi, SW of Susa river. Distribution in Africa: DR Congo, Ethiopia, Uganda, Kenya, Tanzania.



Figs 323 and 324 (next page). *Plicanthus hirtellus* (F.Weber) R.M.Schust. Synonym: *Chandonanthus hirtellus* (F.Weber) Mitt. Plants epiphytic or rupicolous, small, brownish. Stems suberect to erect, about 2-4 cm long, paraphyllia absent. Leaves laxly imbricate, transversely inserted, asymmetrically 3-lobed almost to base, to 3 mm long, margins long-ciliate, up to 5-7 ciliae on each margin, cilia about 150 μm long. Cells with large, bulging trigones, 18 μm in diameter towards apex, mid leaf cells 15-20 x 10-15 μm. Underleaves smaller than leaves, deeply 2-lobed, margin long-ciliate. *Habitat*: montane forest, rocky slopes in heath forest, 2000-2500 m, *Carapa grandiflora-Syzygium* swamp forest. *Distribution in Rwanda: Nyungwe NP:* Rwasenkoko, Karamba, along abandoned road to Burundi, Kamiranzovu, Gisakura. *Distribution in Africa:* Sierra Leone, São Tomé, Cameroon, DR Congo, Ethiopia, Uganda, Kenya, Tanzania, Zimbabwe, Malawi, South Africa. Also Comoros, Madagascar, Mauritius, Réunion, Seychelles.







Fig. 325. Porella abyssinica (Nees) Trev.

Plants robust, olive-green to brown, prostrate or pendent, 3.6-4 mm wide. Stems pinnate to bipinnate, 5-6 cm long. Lobes convex, ovate to oblong, dorsally decurrent on stem, 1-1.4 x1.8-2.5 mm, entire, rounded or truncate at apex, margins entire. Lobules oblong, wider than stem, 0.6-0.75 x 0.7-1.2 mm, auriculate and crispate to laciniate at base, apex entire. Cells with trigones, 20-25(-28) x 24-30(-35) µm. Underleaves 2-2.5 x the width of the stem large, longer than wide, undivided, 0.8-1.2 x 1-1.4 mm. Dioicous. Perianths bluntly 3-keeled, mouth with large unequal teeth, 1.8-2 x 2.8-3 mm. Habitat: Epiphyte in montane forest, 2300 m. Distribution in Rwanda: Gishwati Forest: Gikungu. Distribution in Africa: DR Congo, Ethiopia, Kenya, Tanzania.



Plants robust, olive-green to brown, prostrate or pendent, 3-3.6 mm wide. Stems bipinnate, 3-8 cm long. Lobes convex, subtriangular to oblong, dorsally and ventrally decurrent on stem, 1-1.6 x 2-2.6 mm, entire, rounded or truncate at apex, margins entire. Lobules oblong, wider than stem, 0.6-0.75 x 0.7-1.2 mm, auriculate and crispate to laciniate at base, apex irregularly dentate. Cells with trigones, 20-25(-28) x 24-30(-35) µm. Underleaves 1-1.6 x the width of the stem, large, longer than wide, undivided, 0.8-1.2 x 1-1.4 mm, margin irregularly dentate. Dioicous. Perianths bluntly 3-keeled, mouth with large unequal teeth, 1.8-2 x 2.8-3 mm. **Habitat**: A variable species growing in rain forests or gallery forests preferably as epiphyte or on rocks, 1400–1700 m. **Distribution in Rwanda: Volcano NP:** Ibuhanga. **Akagera:** Akagera near Kagitumba. **Distribution in Africa:** Guinea, Ivory Coast, Ghana, Togo, Nigeria, Princípe, São Tomé, Cameroon, Gabon, Central African Republic, Ethiopia, Uganda, Kenya, Tanzania, Angola, Malawi,


7imbabwe.





Figs 328 and 329 (next page). *Prionolejeunea grata* (Gottsche) Schiffn. Synonym: *Prionolejeunea serrula* (Mitt.) Steph. Plants epiphytic to epiphyllous, palegreen to yellowish-green, 0.6-0.8 mm wide. Leaves alternate, 0.3-0.35 x 0.22-0.27 mm, dorsal base straight proximally, then arched across the stem, apex acute to acuminate, margins crenulate-denticulate with conically projecting cells, thickened by a papilla at apex. Lobules about 1/3 of lobe length, ovate-inflated, with a 1-celled tooth, hyaline papilla proximal, keel strongly arched. Cells with trigones and intermediate thickenings, 14-22 x 17-26 µm. Underleaves small, 1.5-2 x stem width, deeply bifid with a broad sinus. Autoicous. Perianths flattened-pyriform, somewhat inflated ventrally, with 2 broad lateral keels, usually expanded above into short auricles, 0.6-0.8 x 0.4-0.5 mm. Habitat: Epiphytic or epiphyllous in montane forest, 1900-2000 m. Distribution in Rwanda: Nyungwe NP: Kamiranzovu, Gisakura. Distribution in Africa: Ivory Coast, Ghana, Nigeria, Annobon, Princípe, São Tomé, Cameroon, Gabon, Rio Muni, DR Congo, tTanzania, Malawi, Zimbabwe. Also Comoros, Madagascar, Mauritius, Seychelles.







Figs 330 and 331 (next page). Ptychanthus africanus Steph.

Synonym: *Ptychanthus striatus* auct. non (Lehm. & Lindenb.) Nees. Plants dull green to brownish-green, robust, usually pendent or spreading-erect and ressembling *Porella* or *Plagiochila*. Stems regularly pinnate or bipinnate, up to 18 cm long. Leaves alternate. Lobes usually coarsely dentate, acuminate, 1.7 x 1 mm. Lobules inflated, very small, only with one apical tooth. Cells with thickened walls, 20-24 x 25-30 µm. Underleaves coarsely dentate, sometimes emarginate at apex, 2-4 x as wide as the stem. Autoicous. Perianths claviform-cylindric, inflated, striate with about 10 longitudinal keels, 1.2-1.7 x 0.6-0.8 mm. Habitat: Epiphytic or epiphyllous in montane forest, 1900-2100 m. Distribution in Rwanda: Gishwati Forest: Gishwati. Nyungwe NP: Cyamudongo Forest, Gisakura. Distribution in Africa: Guinea, Sierra Leone, Bioko, Cameroon, DR Congo, Burundi, Ethiopia, Uganda, Kenya, Tanzania, Malawi, Zambia, Zimbabwe, Mozambique, South Africa. Also Madagascar.






Fig 332. Radula ankefinensis Gottsche ex Steph.

Synonym: *Radula holstiana* Steph. Plants small, light green, usually not more than 2 cm long, regularly pinnate, robust shoots 1.5-2.5 mm wide. Leaves approximate or slightly imbricate, ovate, base rounded and extending towards other side of stem but not crossing it, 0.9-1.2 x 0.6-0.9 mm, often caducous. Lobules small, occupying 0.35-0.45 the width of the shoot, keel nearly straight, usually slightly concave, forming an angle of 45-80° with the stem, slightly wider than long, apex rectangular or extended slightly into a blunt beak. Cells with thin walls and usually with minute trigones. Monoicous. Perianth narrowly conical, 0.7-0.8 x 2-3 mm, compressed in upper third. **Habitat:** Montane forest, 2000-2500 m. **Distribution in Rwanda: Nyungwe NP:** Rwasenkoko, Karamba. **Distribution in Africa:** Bioko, Cameroon, Burundi, Ethiopia, Uganda, Kenya, Tanzania, Malawi, Swaziland, South Africa. Also Madagascar, Mauritius, Réunion.



Figs 333 and 334 (next page). Radula boryana (Web.) Nees ex Mont. Plants dark olive-green or brown, with glossy dark brown stems, up to 10 cm long, bipinnate, shoots 2.5-3 mm wide. Leaves approximate or distant, base of the lobe usually crossing the stem. Lobule relatively small, the base occupying 1/5 to 1/3 the width of the shoot, in robust forms extending across the stem into a large volute auricle, keel very short, straight or concave, forming an angle of 60-90° with the stem. Cells with nodular trigones. Dioicous. Perianth second, broadly oblong-conical, compressed, up to 2.5-2.8 mm long. Habitat: Montane Carapa grandiflora-Syzygium swamp forest, 2000 m. Distribution in Rwanda: Nyungwe NP: Karamba, Kamiranzovu, Gisakura. Distribution in Africa: Ghana, Togo, Annobón, São Tomé, Princípe, Bioko, Cameroon, Rio Muni, DR Congo, Uganda, Kenya, Tanzania, Malawi, Zimbabwe, South Africa. Also Comoros, Madagascar, Mauritius, Réunion.

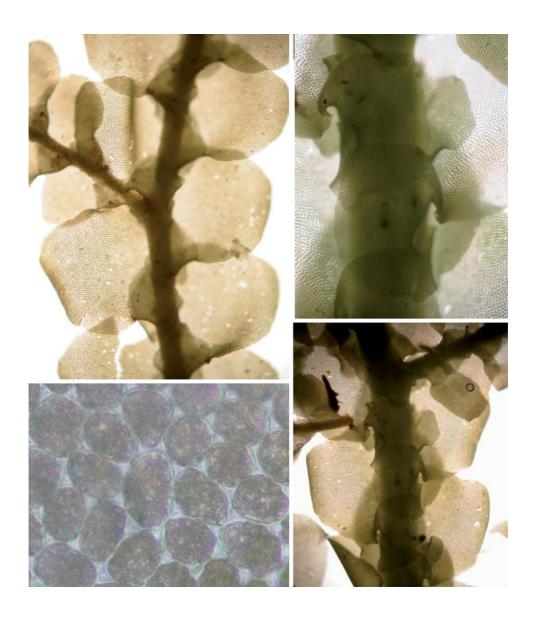




Fig. 335. Radula comorensis Steph.

Plants light green, sparsely branched, shoots 1.5-1.8 mm wide. Leaves ovate, distant approximate or moderately imbricate, not or only slightly crossing the stem, 0.9 x 0.64 mm, keel concave or straight, forming an angle of 45-60°. Lobule rather small, the base occupying 1/3 to 2/5 of the width of the shoot, slightly ampliate but rarely reaching the other side of the stem, apex rectangular to acute. Cells without trigones or minute trigones present. Dioicous. Perianth narrowly conical, up to 2.5-3 mm long. Habitat: Montane rainforest, 2300 m. Distribution in Rwanda: Nyungwe NP: Uwinka.Distribution in Africa: DR Congo, Socotra, Uganda, Malawi, Lesotho. Also Comoros, Madagascar, Mauritius, Réunion.

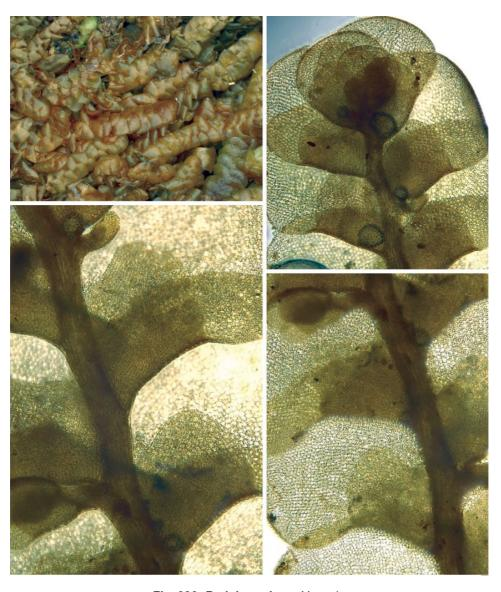
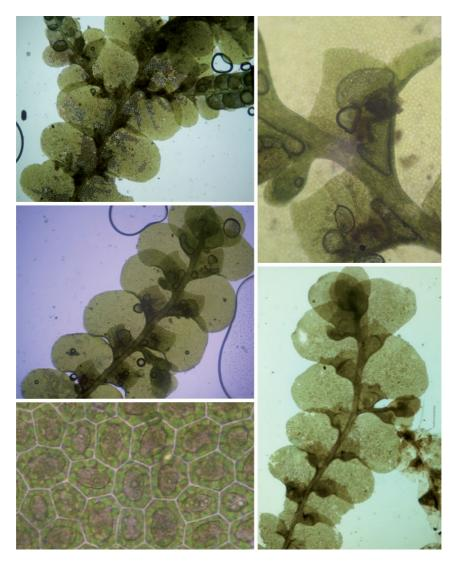



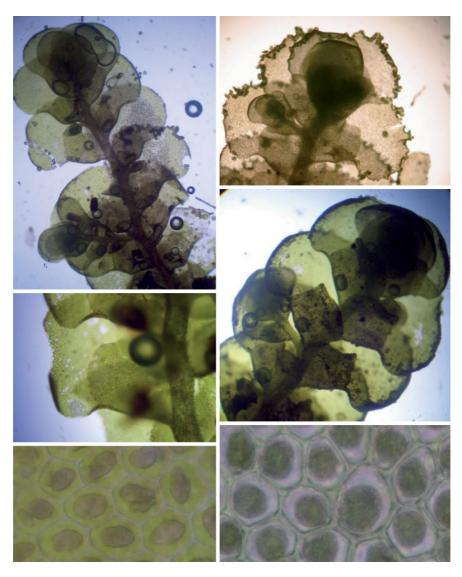
Fig. 336. Radula evelynae Yamada

Plants brownish-green, irregularly pinnately branched, shoots 1.5-2 mm wide. Leaves complanate, approximate or moderately imbricate, 0.86-1.15 x 0.64-0.8 mm. Lobule a little longer than wide, with a long insertion, the base occupying 1/3 of the width, not or only slightly ampliate and not or only slightly crossing the midline of stem, keel nearly straight, forming an angle of 40-60°. Cells without trigones or minute trigones present. Dioicous. Perianth compressed, up to 3 mm long. Habitat: Epiphyte in montane rainforest, 2400 m. Distribution in Rwanda: Nyungwe NP: Uwinka. Distribution in Africa: DR Congo, Kenya, Tanzania. Also Réunion.



Figs 337 and 338 (next page). Radula flaccida Lindenb. & Gottsche Plants green, regularly pinnate or bipinnate, closely appressed to the substrate, shoots 1.5-1.9 mm wide. Leaves flat, approximate or moderately imbricate, bearing reniform stipitate gemmae on the antical margin, the base crossing the stem. Lobule occupying 1/3 the width of the shoot, apex prolonged into a blunt liguliform beak, directed forwards parallel to the stem, keel nearly straight or concave, decurrent, forming an angle of 40-45° with the stem and a wide sinus with the lobe. Cells without trigones. Dioicous. Perianth erect, narrowly conical, up to 2.8 mm long. Habitat: Foliicolous in montane forest, 2000-2500 m. Distribution in Rwanda: Nyungwe NP: Rwasenkoko, Karamba, Kamiranzovu, Uwinka. Distribution in Africa: Guinea, Sierra Leone, Ivory Coast, Ghana, Nigeria, São Tomé, Princípe, Bioko, Cameroon, Rio Muni, DR Congo, Uganda, Kenya, Tanzania, Angola. Also Comoros.





Figs 339 and 340 (next page). Radula quadrata Gottsche

Synonym: *Radula recurvifolia* Steph. Plants green, irregularly pinnately branched, shoots 1.8-2.5 mm wide. Leaves convex, imbricate, 1-1.5 x 0.68-1.2 mm, always with gemmae on margin. Lobule a little longer than wide, with a long insertion, the base occupying more than 1/2 of the width of the shoot, the keel usually nearly straight, making an angle of 50-80° with the stem, the base extending far across the stem but not auriculate. Cells with small trigones, 18-20 μm in diameter. Dioicous. Perianth compressed, 1-2.7 x 1.5-3.5 mm, the mouth truncate. *Habitat:* Epiphyte in ericaceous heath with *Andropogon shirensis*, 2500 m. *Distribution in Rwanda: Nyungwe NP:* Rwasenkoko. *Distribution in Africa:* Bioko, Cameroon, DR Congo, Socotra, Eritrea, Ethiopia, Uganda, Kenya, Tanzania, Malawi, South Africa. Also Comoros, Madagascar, Mauritius, South America.




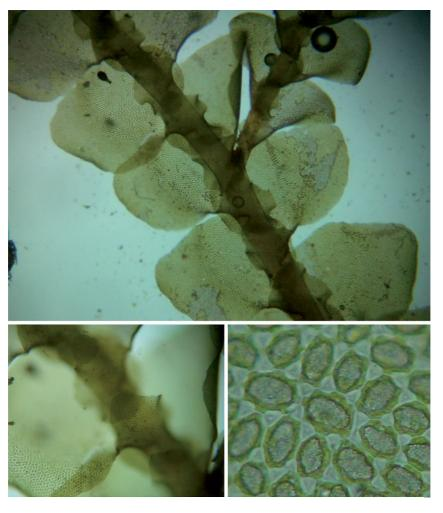


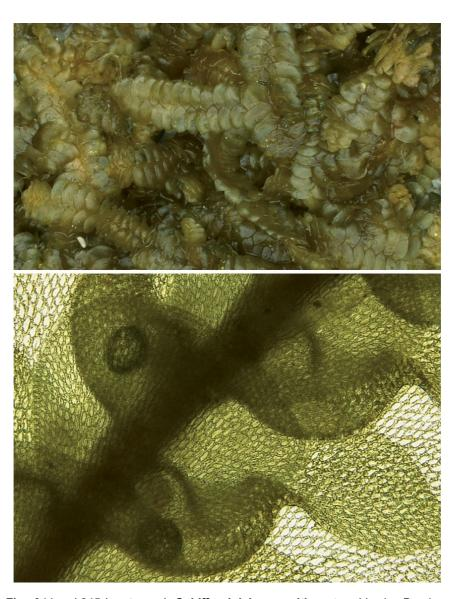
Fig. 341. Radula stenocalyx Mont.

Plants green, pinnately branched, shoots 1-1.8 mm wide. Leaves ovate, approximate, 1-1.5 x 0.68 -0.8 mm, bearing discoid gemmae. Lobule a little longer than wide, with a long insertion, the keel extending rather less than 1/2 the distance from insertion to leaf apex, very strongly convex, making an angle of 90° with the postical margin of the lobe, the base narrow. Cells without or with minute trigones, 15-25 µm in diameter. Dioicous. Perianth compressed, 0.5 x 2.5 mm, the mouth compressed, slightly and irregularly lobed. **Habitat:** Epiphyllous in montane forest, 1950-1970 m. **Distribution in Rwanda: Nyungwe NP:** Gisakura. **Distribution in Africa:** Guinea, Sierra Leone, Ghana, São Tomé, Bioko, Cameroon, Rio Muni, Gabon, DR Congo, Burundi, Uganda, Kenya, Tanzania, Malawi, South Africa. Also Comoros, Madagascar, Mauritius, Réunion, Seychelles.




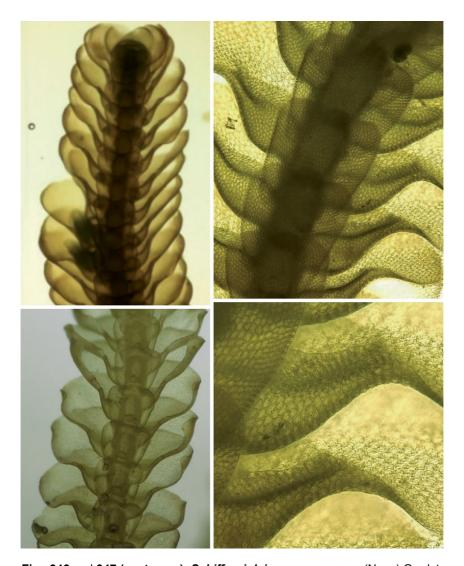
Figs 342 and 343 (next page). Radula voluta Tayl. ex Gottsche, Lindenb. & Nees Synonyms: Radula stipatiflora Steph.; R. allamanoi Gola. Plants pale yellow brown or green, pinnately branched, up to 4-10 cm long. Leaves flat or slightly convex, sometimes caducuous, approximate or imbricate, 1-4.5 x 1.1-3.6 mm, the base crossing the stem, sometimes auriculate. Lobule a little wider than long, with a long insertion, the base occupying rather more than 1/2 of the width of a strong shoot, convex, strongly ampliate, apex rectangular, often exceeding the stem, keel nearly straight or slightly concave, forming an angle of 40-60°. Cells with thin trigones. Dioicous. Perianth conical or with oblong apex, up to 2.5-6 mm long. Habitat: Montane forest, Hagenia-Hypericum forest and Dendrosenecio-Lobelia stuhlmannii paramo, 2000 - 3900 m. Distribution in Rwanda: Volcano NP: Karisimbi, in the saddle between Mt. Bisoke and Mt. Karisimbi, Karisimbi, on E-slopes along trail to summit, Bisoke, crater crest, Sabinyo, Muhavura. Gishwati Forest: Gikungu, vallée de Sebeya. Nyungwe NP: Rwasenkoko, Mt. Muzimu. Distribution in Africa: Bioko, DR Congo, Socotra, Ethiopia, Uganda, Kenya, Tanzania, Malawi, South Africa. Also Madagascar, Mauritius, Réunion.





Figs 344 and 345 (next page). Schiffneriolejeunea altimontana Vanden Berghen Plants epiphytic, glossy brown. Stems prostrate to ascending, 2-3 cm long. Leaves alternate, densely imbricate, convolute and wrapped around the stem when dry. Lobes with apex apiculate, 0.6-0.8 x 0.9-1.2 mm. Lobules inflated, free margin sinuate, 0.22-0.27 x 0.37-0.46 mm, with 1 apical tooth of 2-3 cells. Cells with trigones cordate, 15-20 x 21-28 μm. Underleaves undivided, 0.6-0.75 x 0.6-0.82 mm, base not auriculate. Dioicous. Perianths smooth, with 3 distinct keels in the upper third, slightly exserted, 0.7-0.88 x 1.4-1.5 mm, rostrum indistinct or lacking. Habitat: Epiphytic in montane forest, 2200-2500 m. Distribution in Rwanda: Nyungwe NP: Uwinka, Mt. Muzimu, Pindura-Bweyeye. Distribution in Africa: DR Congo (Kahuzi-Biéga), Uganda, Tanzania.





Figs 346 and 347 (next page). Schiffneriolejeunea pappeana (Nees) Gradst. Plants epiphytic, brown to olive or blackish. Stems prostrate to ascending, 1.5-3.5(-6) cm long. Leaves alternate, densely imbricate, convolute and wrapped around the stem when dry. Lobes with apex obtuse, ovate-elliptical, 0.7-0.85 x 0.9-1.3(-1.8) mm. Lobules inflated, rectangular, 0.4-0.5 the length of the lobe, with 1 apical tooth. Cells with trigones cordate, 15-20 x 18-28 µm. Underleaves undivided, 0.6-0.75 x 0.6-0.82 mm, base auriculate. Dioicous. Perianths smooth, without keels or only slightly keeled in upper part, deeply immersed, rostrum well developed. Habitat: Epiphyte in montane forest, 2000-2380 m. Distribution in Rwanda: Gishwati Forest: Gikungu. Nyungwe NP: 1 km E of Pindura, near small waterfall. Distribution in Africa: Guinea, Annobón, São Tomé, Bioko, Cameroon, Central African Republic, DR Congo, Ethiopia, Uganda, Kenya, Tanzania, Angola, Malawi, Zimbabwe, South Africa. Also Madagascar, Mauritius, Réunion.

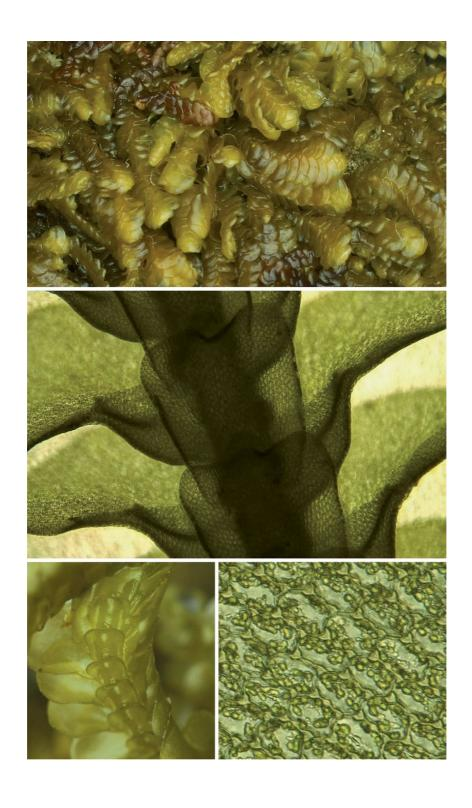






Fig. 348. Schistochila engleriana Steph.

Synonyms: Gottschea engleriana (Steph.) Grolle & Zijlstra; Paraschistochila engleriana (Steph.) Schust. Shoots 5-8 mm wide. Lower lobes of leaves 3.5 x 0.9-1.3 mm, (2.5-)3-4(-4.5) x as long as wide, ligulate with broadly rounded nearly entire apex to narrowly lanceolate with tapering acute coarsely serrate apex, dentition variable. Upper lobe with a straight suture extending for 1/2 the length of the lower lobe, convex, oblong to ovate-oblong, base not crossing stem, apex truncate with short apiculus to rounded without apiculus. Underleaves often absent, if present bifid, 0.3 x 0.2 mm. Cells 25-35 µm wide, with nodular trigones. Habitat: Epiphytic or on dead wood in montane forest, 2000 m. Distribution in Rwanda: Nyungwe NP: Gisakura. Distribution in Africa: Tanzania, Malawi. Also Comoros.



Figs 349 and 350 (next page). Solenostoma borgenii (Gottsche ex Pears.) Steph. Synonym: Jungermannia borgenii Gottsche ex Pears. Plants green to brown. Rhizoids abundant on stem, brown or purple. Leaves nearly orbicular, 0.4-1 x 0.4-1 mm. Cells thinwalled, c. 23-35 x 20-27 μm, trigones distinct. Dioicous. Perianths emergent, pyriform, abruptly narrowed to the mouth. Habitat: On damp peaty soil in ericaceous heath with Andropogon shirensis, Hypericum-Dendrosenecio subparamo, open Dendrosenecio-Lobelia wollastoni paramo, 2400-3900 m. Distribution in Rwanda: Volcano NP: Karisimbi, at E-slopes along trail to summit. Nyungwe NP: Rwasenkoko, waterfall c. 3 km E of Pindura. Distribution in Africa: São Tomé, Bioko, Cameroon, Congo-Brazzaville, DR Congo, Uganda, Kenya, Tanzania, Angola, Malawi, Zambia, Zimbabwe, Botswana, South Africa. Also Madagascar, Mauritius, Réunion.







Fig. 351. Solenostoma mildbraedii (Steph.) R.M.Schust.

Synonym: *Jungermannia mildbraedii* Steph. Plants green, yellow green, olive-brown or brownish-green. Shoots 0.5-3 cm long and 0.3-1.4 mm wide, prostrate to ascendant, rhizoids numerous, brownish to yellow-brown. Leaves ovate, rarely cordate to orbiculate, concave, decurrent only at dorsal margin. Cells isodiametric, (18-) 20-30 µm in leaf center, trigones small or lacking. Paroicous. Perianths at maturity exceeding the bracts, ovate to clavate. **Habitat:** On damp peaty soil in ericaceous heath with *Andropogon shirensis*, *Hypericum-Dendrosenecio* subparamo, open *Dendrosenecio* paramo, 2400-3400 m. **Distribution in Rwanda: Volcano NP:** Karisimbi, at E-slopes along trail to summit. **Nyungwe NP:** Rwasenkoko. **Distribution in Africa:** Uganda, Tanzania, South Africa. **Note:** Difficult to distinguish from *S. borgenii* when sterile.



Figs 352 and 353 (next page). Solenostoma sphaerocarpum (Hook.) Steph. Synonym: Jungermannia sphaerocarpa Hook. Plants yellowish-green to brown. Rhizoids abundant on stem, colourless. Leaves orbicular, 0.5-1.3 X 0.5-1.3 mm. Cells thinwalled, c. 25-35 μm long, trigones distinct. Paroicous. Perianths emergent, broadly obovate, abruptly narrowed to the mouth. Habitat: Terrestrial in ericaceous heath with Andropogon shirensis, Dendrosenecio-Lobelia stuhlmannii paramo, open Dendrosenecio-Lobelia wollastoni paramo, Alchemilla mats interrupted by boulders in the alpine belt, 2400-4200 m. Distribution in Rwanda: Volcano NP: Bisoke, Sabinyo, Karisimbi, on E-slopes along trail to summit. Nyungwe NP: Rwasenkoko, waterfall c. 3 km E of Pindura. Distribution in Africa: Cameroon, DR Congo, Uganda, Tanzania, Malawi, Zimbabwe, Lesotho, South Africa. Also Madagascar, Réunion. Widespread in the Northern Hemisphere.







Fig. 354. Syzygiella concreta (Gottsche) Spruce

Plants rupicolous, small to large, 1-5 cm long, reddish-brown to purplish. Stems prostrate or erect. Leaves distant to moderately contiguous, obliquely to nearly lanceolately spreading, oblong-ligulate or oblong. 1 x 0.7 mm. Cells 26-33 x 32-40 μm, with large trigones. Habitat: Rocky slopes in montane forest, 2000 m. Distribution in Rwanda: Nyungwe NP: Rugege. Distribution in Africa: DR Congo (Kahuzi-Biéga, 3200 m), Kenya (Mt. Kenya), Tanzania (Uluguru Mts.). Also Madagascar, Mexico, Cuba, Venezuela, Brazil, Tristan da Cunha. Note: The only collection from Rwanda made by J.-J. De Sloover is without precise locality.




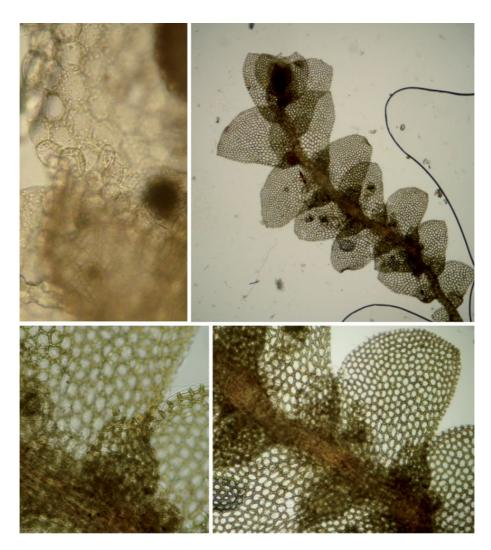
Fig. 355. Syzygiella geminifolia (Mitt.) Steph.

Synonyms: *Plagiochila (?) ruwenzorensis* Steph.; *Syzygiella ruwenzorensis* Steph.Plants rupicolous, small to large, 1-5 cm long, reddish-brown to purplish. Stems prostrate or erect. Leaves contiguous to imbricate, opposite to subopposite, obliquely spreading, triangular-ovate, 1-1.1 x 0.7-0.8 mm. Cells 26-33 x 32-40 µm, with large trigones. *Habitat:* Rocky slopes in heath forest, 2000 m. *Distribution in Rwanda: Nyungwe NP:* Karamba, along abandoned road to Burundi. *Distribution in Africa:* São Tomé, Bioko, DR Congo, Ethiopia, Tanzania. Also Madagascar, Réunion.



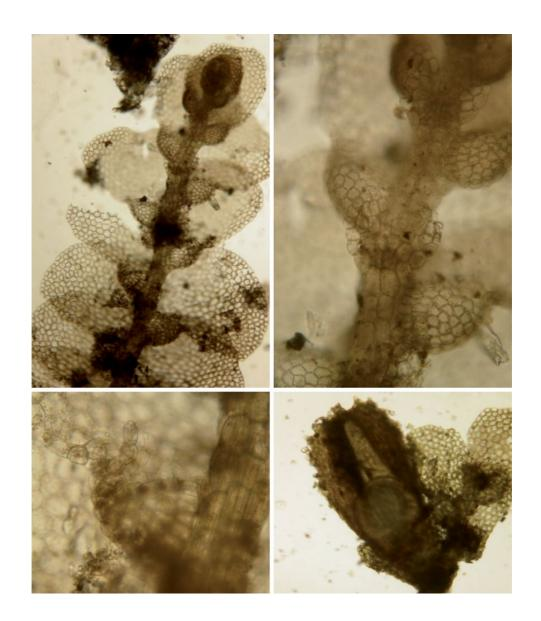
Figs 356 and 357 (next page). *Taxilejeunea conformis* (Nees & Mont.) Steph. Plants flaccid, green, 0.5-1.8 mm wide. Leaves ovate, acuminate, 0.8 x 0.6 mm, apex acuminate, margin more or less crenulated with protuberant cells. Lobules very variable, 1/3-1/2 the length of the lobe, apical tooth one-celled, with hyaline papilla on proximal side. Cells pellucid,18-25(-30) x 25-40 μm in leaf centre, walls thin, trigones and intermediate thickenings small but distinct, cuticle often finely punctate. Underleaves broadly orbiculate, bifid to middle, sinus V-shaped, base rounded, 2-2.5 x the width of stem. Monoicous. Perianths clavate, exserted for 1/2 or more of its length, with 5 equal keels in the upper third to half, beak short, c. 40 μm long. Habitat: Epiphytic or epiphyllous in montane forest, 2000-2300 m. Distribution in Rwanda: Gishwati Forest: Gikunku. Nyungwe NP: Kamiranzovu, Gisakura. Distribution in Africa: Sierra Leone, Ghana, Togo, Cameroon, Central African Republic, DR Congo, Burundi, Ethiopia, Uganda, Kenya, Tanzania, Angola, Malawi, South Africa. Also Comoros, Madagascar, Mauritius, Réunion.






Figs 358 and 359 (next page). Taxilejeunea pulchriflora Pears.

Plants green, 0.6-1 mm wide. Leaves ovate, 0.4-0.5 x 0.3-0.45 mm, apex acuminate and deflexed, sometimes rounded. Lobules very variable, often reduced to a fold, if well developed inflated, with a strongly arched keel, 1/3-1/2 the length of the lobe, apical tooth one-celled, with hyaline papilla on proximal side. Cells pellucid,18-25(-30) x 25-40 μm in leaf centre, walls thin, trigones and intermediate thickenings small but distinct. Underleaves broadly orbiculate, bifid to middle, sinus V-shaped, base rounded, 1.5-2 x the width of stem. Monoicous. Perianths pyriform, exserted for 1/2 or more of its length, with 5 equal keels in the upper 1/3-1/2, the keels cristate. Habitat: Montane forest with Dicranoloma billardieri-mossballs in canopy, Carapa grandiflora-Syzygium swamp forest, 2000 m. Distribution in Rwanda: Nyungwe NP: Karamba, Kamiranzovu. Distribution in Africa: Guinea, Liberia, Sierra Leone, Ivory Coast, Ghana, Togo, Cameroon, Central African Republic, DR Congo, Kenya, Tanzania.






Figs 360 and 361 (next page). *Telaranea coactilis* (Spruce) J.J.Engel & G.L.S.Merr. Synonyms: *Arachniopsis coactilis* Spruce; *A. diacantha* auct. non (Mont.) Howe. Plants very small and fragile, on decaying wood or terrestrial, filamentous, with hair-like leaves, whitish-green. Stems irregularly branched, branches purely ventral-intercalary, flattened, very thin, with a hyalodermis. Rhizoids at base of underleaves, sparse. Leaves transverse, divided to the base into 1-2 uniseriate filaments, the filaments only 1 cell wide from base to apex and 8-10 cells long. Cells longer than wide, thin-walled, oil bodies not observed, eventually lacking. Underleaves lacking or very small, consisting of 2 small, adjacent cells, each with a slime papilla at apex. Autoicous. Perianths very long, cylindrical, mouth with long, bristle-like lacinia. Habitat: On soil, peat, rotten wood and on rocks, 2000-3200 m. Distribution in Rwanda: Nyungwe NP: Rwasenkoko, Karamba, Kamiranzovu, Uwinka. Distribution in Africa: Sierra Leone, Ivory Coast, Ghana, Annobón, DR Congo, Tanzania, Zambia, Zimbabwe, Malawi, Mozambique, South Africa. Also Madagascar, Mascarenes, South America (Guyana, Brazil). Note: Probably all records of *Telaranea* (= *Arachniopsis*) *diacantha* from Africa and Madagascar belong to *T. coactilis*.

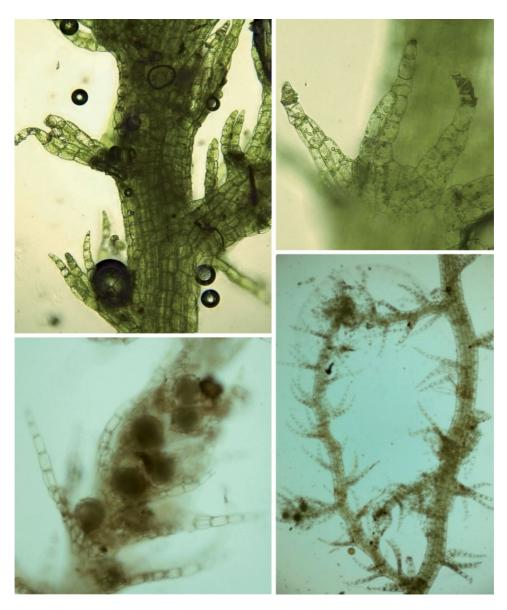







Figs 362 and 363 (next page). Telaranea redacta (Steph.) J.J.Engel & G.L.S.Merr. Synonyms: Lepidozia redacta Steph.; Telaranea nematodes auct. non (Gottsche ex Aust.) Howe. Plants very small and fragile, filamentous, with hair-like leaves, whitishgreen. Stems "zig-zag"-like. Rhizoids at base of underleaves, sparse. Leaves transverse, to succubous, leaf lobes biseriate at base, uniseriate filaments distinctly constricted at septda. Underleaves very small, 2-3-lobed. Autoicous. Perianths subcylindrical, eplicate, mouth with few bristle-like lacinia, not constricted. Habitat: On rocky slopes in heath forest and on decaying wood or soil in montane forest, 2000-2400 m. Distribution in Rwanda: Gishwati Forest: Gikungu. Nyungwe NP: Karamba, Kamiranzovu, Uwinka. Distribution in Africa: Ghana, DR Congo, Burundi, Kenya, Tanzania, Zambia, South Africa. Note: Stephani (1914) described the species from the Nyungwe (= Rugege) forest as Lepidozia redacta. It was later listed as a synonym of Telaranea nematodes (Wigginton & Grolle, 1996) until Engel & Merrill (2004) raised it again to specific rank. Telaranea nematodes seems to be restricted to lowland- and mid-altitude rainforests in Western and Central Africa.





Figs 364 and 365 (next page). *Telaranea trifida* (Steph.) R.M.Schust. Synonym: *Lepidozia trifida* Steph. Leaves (3) 4-lobed, the lobes 3-4 cells wide at base, the uniseriate row 4-5 cells long. Underleaves 4-lobed, the lobes with uniseriate row of 2 cylindric cells. Autoicous. Habitat: The ecological amplitude seems to be rather narrow as it was collected only in swamps and peat bogs, 2330-2400 m. Distribution in Rwanda: Nyungwe NP: along road from Butare to Cyangugu at border of district, Rwasenkoko, 2330-2400 m. Distribution in Africa: Cameroon, DR Congo, Uganda.








Figs 366 and 367 (next page). Tetralophozia cavallii (Gola) Váňa Synonyms: Chandonanthus cavallii (Gola) S.W.Arnell; C. quadrifidus Steph. Plants epiphytic or rupicolous, small, reddish-brown, growing in tufts. Stems prostrate to suberect, simple, (0.6-)1-2 cm long. Leaves imbricate, transversely inserted, deeply symmetrically (3-)4-lobed, wider than long, c. 0.6 mm long, margin almost entire, ciliate near base, cilia up to 55 μm long. Cells with indistinct trigones, nodulose, mid-leaf cells 18 x 19 μm. Underleaves similar to leaves, but deeply 2-lobed, c. 0.55 mm long. Habitat: Hagenia-Hypericum forest, ericaceous forest and Dendrosenecio-Lobelia paramo, 3000-3900 m. Distribution in Rwanda: Volcano NP: Karisimbi, in the saddle between Mt. Bisoke and Mt. Karisimbi, Karisimbi, on E-slopes along trail to summit Bisoke, Sabinyo, Gahinga. Distribution in Africa: DR Congo, Ethiopia, Uganda, Kenya, Tanzania, Zimbabwe (?).






Figs 368 and 369 (next page). *Tritomaria exsecta* (Schmidel ex Schrad.) Schiffn. ex Loeske

Plants in loose or dense patches. Stems up to 1-2 cm long, flaccid, ascending to erect. Leaves imbricate, suberect or spreading, canaliculate to concave, ovate, unequally (2-)3-lobed, 0.65-0.8(-1) mm long. Cells thick-walled, with minute trigones, 10-20 x 8-15 µm. Gemmae in masses at apices of lobes of sterile plants. Habitat: Hagenia-Hypericum forest (with mossballs on branches), 3000-3300 m. Distribution in Rwanda: Volcano NP: Karisimbi, in the saddle between Mt. Bisoke and Mt. Karisimbi. Distribution in Africa: Ethiopia, Uganda, Kenya, Tanzania, Malawi, South Africa.








Figs 370 and 371 (next page). *Tylimanthus laxus* (Lehm. & Lindenb.) Spruce Synonym: *Tylimanthus ruwenzorensis* S.W.Arnell. Stems 2-3 (5) cm tall, arising from microphyllous stolons. Leaves obliquely ovate, ventrally secund, dorsally and ventrally decurrent (similar to *Plagiochila*), 2-4 x 0.8-2 mm, leaf apex variable, shallowly 2-lobed to retuse or rounded, leaf margin sometimes with rhizoids. Cells 22 x 35-45 μm, with trigones. *Habitat*: Afroalpine species, *Lobelia stuhlmannii-Dendrosenecio adnivalis*-paramo, 3700 m. *Distribution in Rwanda: Volcano NP*: Karisimbi. *Distribution in Africa*: Ghana, Ethiopia, Uganda (Ruwenzori), Kenya (Mt. Kenya), Tanzania (Kilimanjaro, Uluguru mountains), Malawi. Also Réunion, Azores, Madeira, South America.



## 10. 2. Thallose Liverworts





Figs 372 and 373 (next page). *Aneura pinguis* (L.) Dumort. Thallus dorsally concave, fleshy, yellowish-green to dark green, greasy in appearance, branches (20-)30-60(-70) x 3-7 mm, in the middle (9-)10-13(-20) cells thick. Dioicous. Calyptra clavate, up to 4-15 x 2 mm, fleshy, surrounding sporophytes. *Habitat:* Montane swamps and bogs, 2300-2500 m. *Distribution in Rwanda: Nyungwe NP:* Rwasenkoko, swamp along road to Bweyeye c. 2 km S of Pindura. *Distribution in Africa:* Tanzania, South Africa. Also Réunion, Seychelles. Subcosmopolitan and widespread in the Northern Hemisphere.

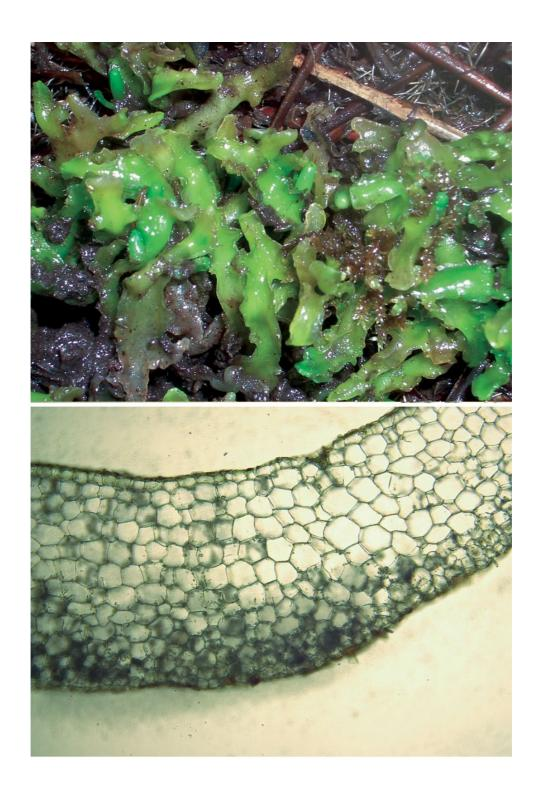




Fig. 374. Aneura pseudopinguis (Herzog) Pócs

Synonym: *Riccardia pseudopinguis* Herzog. Thallus flat, translucent, green, opaque, closely adhereing to the substrate (usually decaying wood or bark), branches up to 100 mm x 3-8 mm, in the middle only 5-7(-9) cells thick tapering to an unistratose margin 2-6 cells wide. Dioicous. Calyptra clavate, up to 5 x 1-2 mm, fleshy, surrounding sporophytes. **Habitat:** Soil and rotten wood, 2000-2600 m. **Distribution in Rwanda: Nyungwe NP:** Kamiranzovu, Mt. Bigugu. **Distribution in Africa:** Ivory Coast, Bioko, Rio Muni, DR Congo, Uganda, Tanzania, Zimbabwe, South Africa. Also South America, Seychelles.



Figs 375 and 376 (next page). Asterella abyssinica (Gottsche) Grolle, Synonym: Fimbriaria abyssinica Gottsche in Gottsche et al. Thalli small to medium-sized, in crowded mats, green to light olive-green, simple or furcate. Ventral surfaces green, with large scales in two rows. Autoecious. Antheridia in sessile cushions. Gynoecial receptacles on 4-5 mm long stalk, carpocephala suborbicular, 3.5-4 mm diameter, pseudoperianth with 8-10 white segments. Habitat: Hagenia-Hypericum forest, on stream banks or damp rocks, 2000-3300 m. Distribution in Rwanda: Volcano NP: Karisimbi, in the saddle between Mt. Bisoke and Mt. Karisimbi, Kinigi, foot of Muhabura. Nyungwe NP: Cyamudongo. Distribution in Africa: Sierra Leone, Bioko, Cameroon, DR Congo, Burundi, Ethiopia, Tanzania, Malawi, Zimbabwe, South Africa.






Fig. 377. Asterella khasyana (Griff.) Pandé, K.P.Srivast. & Sultan Khan. Thalli small to medium-sized, in dense mats, green to light green, often reddish along the margins, simple or furcate, branches 3-6 x 2-4 mm. Ventral surfaces green, with large purple scales in two rows. Autoecious. Antheridia in sessile cushions. Gynoecial receptacles on 3-17 mm long stalk, carpocephala suborbicular, 3.5-5 mm diameter, the whole receptacle strongly warted above with large protruding air-chambers, pseudoperianth with 7-9 segments. Habitat: Open soil and road cuts with Cyathodium africanum and Marchantia spp., 1900-2000 m. Distribution in Rwanda: Nyungwe NP: Cyamudongo. Distribution in Africa: Burundi, Uganda. Also East Asia.



Fig. 378. Cyathodium africanum Mitt.

Thalli very thin, delicate, translucent, brilliant luminous green to yellowish green, not tinged with purple, often irregularly lobed, lobes 1-2(-4) mm wide, lacking midrib. Monoicous. Involucres 2-valved, globose, c. 0.7-0.8 x 0.5 mm. Habitat: On moist soil and roadcuts, 1900 m. Distribution in Rwanda: Nyungwe NP: Cyamudongo, along road to Nyakabuye. Distribution in Africa: Guinea, Sierra Leone, Ivory Coast, Ghana, Togo, Nigeria, Annobón, São Tomé, Bioko, Cameroon, Central African Republic, Congo-Brazzaville, DR Congo, Uganda, Tanzania, Malawi, Zimbabwe, Namibia. Also Cape Verde, Comoros, Madagascar.



Figs 379 and 380 (next page). *Dumortiera hirsuta* (Swartz) Nees *in* Reinw., Blume & Nees

Thalli dark green, very large, hygrophilous, translucent, 1- to several times furcate, 50-95(-200) x 8-13(-22) mm. Ventral surfaces green, with small colourless scales in 2 rows, and rhizoids forming a midrib. Monoicous. Male receptacles nearly sessile, circular and unlobed, c. 2.8 mm diameter, margins with stiff, bristle-like hairs. Female receptacles disciform, c. 3.8 mm diameter, on long stalks, becoming shallowly 6-8-10-lobed. Habitat:

On soil and roadcuts in montane forest, mainly near rivers and streams in valleys under humid air conditions, 1700-2400 m. Distribution in Rwanda: Nyungwe NP:

Cyamudongo, Gisakura, Kamiranzovu, Uwinka, Pindura-Bweyeye. Distribution in Africa:
Sierra Leone, São Tomé, Bioko, Cameroon, DR Congo, Burundi, Ethiopia, Uganda, Kenya, Tanzania, Angola, Malawi, Zimbabwe, Mozambique, Swaziland, South Africa. Also Comoros, Madagascar, Mauritius, Réunion. Note: A widespread species known from Europe, North, Central and South America, Tropical Africa and Tropical Asia.





Fig. 381. Exormotheca pustulosa Mitt.

Thalli small, in crowded patches, silvery glaucous-green, branches simple or furcate, up to 8-9 x 2-3 mm. Dorsal surfaces slightly concave, completely covered with numerous conical evaginations. Ventral surfaces green, ventral scales purple or partly hyaline. Monoicous. Androecia in 1-3 rows along middle of thallus. Female receptacles sessile when young, later raised on a stalk at maturity up to 10 mm. Habitat: Quartzitic rocks, fissures with Streptocarpus bindseilii and Stemodiopsis ruandensis, 1712 m. Distribution in Rwanda: Akagera: Kibungo, near Rugarama. Distribution in Africa: Chad, Ethiopia, Kenya, Tanzania, Zimbabwe, Angola, Botswana, Namibia, Lesotho, South Africa. Also South Western Europe, North Africa, Atlantic Islands (Azores, Madeira, Canaries, Cape Verde, St. Helena), Arabia, Indian Ocean Islands.



Figs 382 and 383 (next page). Fossombronia pulvinata Steph. Plants large, up to 4-6 cm long, forming dense cushions. Rhizoids purple. Leaves imbricate, entire, oblong, 4 × 7 mm, apex broadly truncate-rounded. Leaf cells  $54 \times 63$  µm. Pseudoperianth and sporophyte unknown. Habitat: Lobelia-Cyperus denudatusbogs, humid rocks in waterfalls, 2000-2450 m. Distribution in Rwanda: Nyungwe NP: Gisakura waterfalls, Rwasenkoko. Note: Very large and distinct species but only known in sterile condition. The type specimen was annotated by Perold as Fossombronia sp. (sterile).






Fig. 384. Fossombronia pusilla (L.) Nees

Plants solitary or gregarious. Rhizoids violet-purple. Leaves ± entire or lobed, crisped towards stem apex. Paroecious. Pseudoperianth campanulate. Spores brown to dark brown, 40-68 µm, lamellae straight to sinuose, sometimes anastomosing on distal face. Habitat: On open soil and roadcuts, 2300-2450 m. Distribution in Rwanda: Gishwati Forest: Gikungu. Nyungwe NP: Uwinka. Distribution in Africa: D.R. Congo, Malawi, Lesotho. Also Europe, Cape Verde, Réunion.



Figs 385 and 386 (next page). Fossombronia rwandaensis Perold Synonym: Fossombronia capensis auct. non S.W.Arnell. Plants in dense mats, shoots large, simple or once furcate, up to 20 x 3.2-4 mm. Stems prostrate, rhizoids purple. Leaves overlapping, widely spreading, irregularly rectangular, upper margin rounded. Cells thin-walled, 50-75 × 40-50 μm in middle of lamina. Dioicous. Plants predominantly male, female plants very rare. Capsule globose, 1 mm in diameter. Spores with ridges, loops, blobs or rarely reticulations, distal face with black ridges, irregularly branching and curving or unbranched, with up to 13 small areolae, proximal face with triradial mark indistinct to distinct. Habitat: Open soil and roadcuts in montane forest, 2000-2300 m. Distribution in Rwanda: Gishwati Forest: Gikungu, stream Bikeneko. Nyungwe NP: Gisakura, Karamba, Kamiranzovu. Distribution in Africa: Burundi.





Figs 387 and 388 (next page). *Jensenia spinosa* (Lindenb. & Gottsche) Grolle Synonym: *Pallavicinia stephanii* Jack.Thalli pale green to reddish, dendroid, consisting of erect thalli arising from a prostrate rhizome, the erect part narrow and stalked below, 2-4 times furcate, midrib very broad and thick, to 1/2 of thallus width, thallus margin dentate-spinose. Branches of aerial frond 1-2 mm wide, usually ± lingulate to slightly tapering, unistratose for 0.5-6.5 of width. Margin dentate to coarsely spinose. Inframarginals cells of unistratose area of frond branches 21-27 x 24-35(-42) μm. Female involucre a deeply laciniate cup. Sporophyte surrounded by a pseudoperianth. *Habitat:* Montane forest, *Hagenia-Hypericum* forest to subalpine paramo, on rocks, 2500-3600 m. *Distribution in Rwanda: Volcano NP:* Karisimbi, Bisoke. *Nyungwe NP:* Rwasenkoko. *Distribution in Africa:* Bioko, DR Congo, Uganda, Kenya, Tanzania, Malawi, South Africa. Also St. Helena, Mauritius, Réunion.





Fig. 389. Lunularia cruciata (L.) Dumort.

Thalli clear green, in crowded patches, glossy, 40-55 x 5(-10) mm. Scales hyaline. Asexual reproduction by discoid gemmae on thallus surface on the inner side of lunate gemmacups with entire margins. Dioicous, mostly sterile and with gemmae. **Habitat:** Secondary habitats, on soil in disturbed places roadsides, paths, also on damp soil and rocks, 1700-2800 m. **Distribution in Rwanda: Volcano NP:** Gahinga, Muhavura. **Gishwati Forest:** Gikungu. **Central Rwanda:** Huye (Butare). **Distribution in Africa:** Cameroon, DR Congo, Eritrea, Ethiopia, Uganda, Kenya, Tanzania, Malawi, Zimbabwe, Namibia, South Africa. Also Europe, North America, Asia, Australia, New Zealand.



Figs 390 and 391 (next page). *Mannia capensis* (Steph.) S.W.Arnell Thalli small to medium-sized, in crowded patches, light green, laterally reddish, simple or furcate, up to 12 x 2-4 mm. Ventral surface black, scales in 2 ventral rows, black to reddish-black. Dioecious. Androecia with 2-4 rows of antheridia along center of branch. Gynoecial receptacles sessile, surrounded by dark purple lanceolate paleae. Carpocephala 2 mm diameter, papillose and not or scarcely lobed, stalk 5-25 mm long. Habitat: Rock fissures on quartzite, also on manioc fields, 1700 m. Distribution in Rwanda: Akagera: Kibungo, near Rugarama. Distribution in Africa: Kenya, Tanzania, Zambia, Zimbabwe, Namibia, South Africa.





Figs 392 and 393 (next page). Marchantia debilis Goebel

Synonyms: *Marchantia chevalieri* Steph. ex Bonner; *M. wilmsii* Steph. Thalli light green, furcate, with dark, narrow-longitudinal median band, 5-12 x 4.5-7.3 mm. Ventral surfaces with large violet to purple-brown scales in 4 rows. Dioicous. Male receptacles 7.5-9 mm in diameter, on stalks 7-16 mm long, palmate, dissected into (4-)5-7 rays, 1.5-3 mm long and c. 1.2 mm wide at base. Female receptacle (3-)4.5-7(-9) mm in diameter, deeply dissected into 8-10 lobes, 0.8-1.2 mm long, narrowed at base, widened towards apex. **Habitat:** On soil and roadcuts in montane forest, mainly near rivers and streams in valleys under humid air conditions, 1800-2200 m. **Distribution in Rwanda: Kivu-Lake:** Rwaza. **Nyungwe NP:** Cyamudongo, Gisakura, Pindura-Bweyeye. **Distribution in Africa:** Guinea, Sierra Leone, Ivory Coast, Ghana, Togo, Nigeria, Chad, Cameroon, Gabon, Congo-Brazzaville, DR Congo, Burundi, Uganda, Tanzania, Angola, Malawi, Zambia, Zimbabwe, Lesotho, Swaziland, South Africa. Also Morrocco, Madagascar, Réunion.





Figs 394 and 395 (next page). Marchantia pappeana Lehm.

Synonyms: *Marchantia parviloba* Steph.; *M. planiloba* Steph. Thalli light to yellowish green, furcate, without dark median band, 10-15 x 7-8.5 mm. Ventral surfaces with large violet to purple-brown scales in 4 rows. Dioicous. Male receptacles 9-14 mm in diameter, on stalks 9-18(-32) mm long, palmate, dissected into 6-8 rays, 1.7-3.4 mm long and c. 3.5 mm wide. Female receptacle 8-11 mm in diameter, symmetrically divided into 9-11 lobes, 1.4-1.7 mm long. *Habitat*: On soil and roadcuts in montane forest, mainly near rivers and streams in valleys under humid air conditions, also in roadside ditches,1900-2500 m. *Distribution in Rwanda: Volcano NP:* Kinigi. *Gishwati Forest:* Lac Bulera, Lac Karago, Gikungu. *Nyungwe NP:* Rwasenkoko, Kamiranzovu, Gisakura, Pindura. *Distribution in Africa:* Guinea, Sierra Leone, Ivory Coast, Ghana, Togo, São Tomé, Bioko, Cameroon, Congo-Brazzaville, DR Congo, Burundi, Ethiopia, Uganda, Kenya, Tanzania, Angola, Malawi, Zambia, Zimbabwe, Lesotho, Swaziland, South Africa. Also Cape Verde, Madagascar, Mauritius.





Figs 396 and 397 (next page). *Marchantia polymorpha* L. ssp. *montivagans* Bischl. & Boisselier

Synonym: *Marchantia alpestris* (Nees) Burgeff. Thalli yellowish to dark green, furcate, up to 40-100 x 7.5-11 mm, leathery, without median longitudinal line. Ventral surfaces with large colourless or violet scales in 6 rows. Dioicous. Male receptacles c. 8 mm diameter, shallowly 8(-10)-lobed stalks, 4.5-15 mm long. Female receptacles c. 9.5-10 mm diameter, stalks 17-40 mm long, deeply divided into 9-11 rays. *Habitat:* Streams and sources in *Hagenia-Hypericum* forest and *Dendrosenecio* paramo, 2700-3500 m. *Distribution in Rwanda: Volcano NP:* Karisimbi, Bisoke, Muhavura. *Distribution in Africa:* Ethiopia, Uganda.






Fig. 398. Marchantia polymorpha L. ssp. ruderalis Bischl. & Boisselier Synonym: Marchantia latifolia Gray. Thalli yellowish to dark green, furcate, up to 40-6 x 7-13 mm, not leathery, with discontinuous dark median line. Ventral surfaces with large colourless or violet scales in 6 rows. Dioicous. Male receptacles c. 8 mm diameter, shallowly 8(-10)-lobed stalks, 4.5-15 mm long. Female receptacles c. 9.5-10 mm diameter, stalks 17-40 mm long, deeply divided into 9-11 rays. Habitat: On soil in disturbed places, e.g. gardens and on paths, 1700-1800 m. Distribution in Rwanda: Musanze (Ruhengeri), probably introduced. Distribution in Africa: South Africa. Widespread in Northern Hemisphere.



Figs 399 and 400 (next page). Metzgeria consanguinea Schiffn.

Synonyms: *Metzgeria agnewi*ae Kuwah.; *M. attenuata* Steph.; *M. elliotii* Steph.; *M. vandenberghenii* Kuwah. Plants green to yellowish-green, deep blue in dried specimens, sparsely to profusely branched. Branches short and curved, growing away from the substratum, branches of 2 types, attenuate (tapered) and non-attenuate, the attenuate part of the shoot in attenuate thalli retaining a narrow lamina bordering the costa to the apex. Thallus flat to convex. Costa with 2 rows of cortical cells on dorsal and ventral side, medullary cells 10-15, thick-walled. Hairs straight or flexuose, usally single. Gemmae sparse to abundant. Dioicous. **Habitat:** Epiphyte in montane forest up to *Dendrosenecio-Lobelia stuhlmannii* paramo, and paramo with *Alchemilla* mats interrupted by boulders in the alpine belt, 2000-4200 m. **Distribution in Rwanda: Volcano NP:** Karisimbi, at E-slopes along trail to summit. S-slope of Bisoke. **Nyungwe NP:** Gisakura, Karamba, Kamiranzovu, Uwinka, Rwasenkoko. **Distribution in Africa:** Cameroon, DR Congo, Burundi, Ethiopia, Uganda, Kenya, Tanzania, Lesotho, South Africa.






Figs 401 and 402 (next page). Metzgeria furcata (L.) Dumort.

Synonym: *Metzgeria thomeensis* Steph. Plants green to pale- or yellowish-green. Thalli 0.5-1.4 mm wide, up to 3 cm long, flat, margins usually plane, apices rounded, branching furcate. Dorsal surface without hairs, ventral surface without or with short hairs c. 40-200 µm long. Thallus margin with sparse single straight or weakly curved hairs. Costa in cross section equally arched, with 2 rows of dorsal cortical cells and 2-3(-4) ventral cortical cells, medullary cells 12-18, thick-walled. Gemmae occasional on thallus margin. Dioicous.

Habitat: Epiphyte in montane forest, 2200-2400 m. Distribution in Rwanda: Nyungwe NP: Uwinka. Distribution in Africa: Sierra Leone, Ivory Coast, Ghana, Annobón, São Tomé, Bioko, Cameroon, Rio Muni, DR Congo, Ethiopia, Uganda, Kenya, Tanzania, Malawi, South Africa. Widespread in Northern Hemisphere.



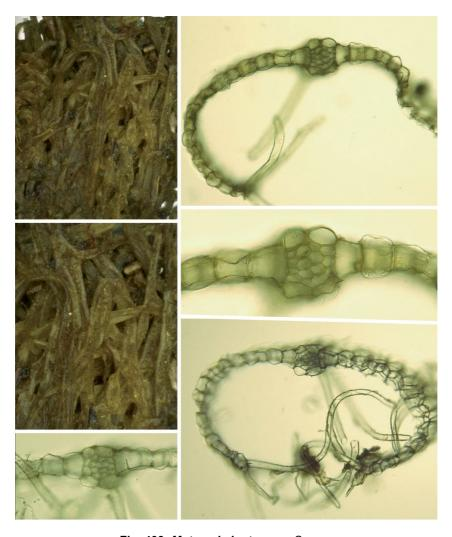



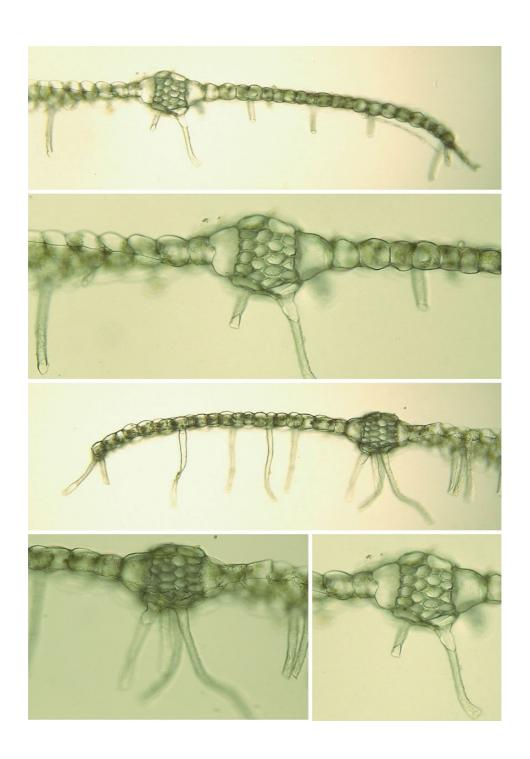
Fig. 403. Metzgeria leptoneura Spruce

Synonym: *Metzgeria australis* Steph. Plants green to yellowish-green. Thallus distinctly convex, margins strongly recurved to revolute, c. 10-20 x 0.7-1.2(-2.5) mm when flattened. Thallus margins with geminate, distinctly curved or falcate hairs, ventral surface of thallus lamina without hairs, ventral surface of midrib with falcate hairs. Midrib equally arched in cross-section, with 2 rows of dorsal cortical cells and 2-3 rows of ventral cortical cells, medullary cells 10-24, thick-walled. Gemmae occasional on thallus margin. Dioicous. Habitat: Epiphyte in montane forest, *Hagenia-Hypericum* forest and *Dendrosenecio-Lobelia wollastoni* paramo up to the alpine belt with *Alchemilla* mats, 2000-4200 m. Distribution in Rwanda: Volcano NP: Karisimbi, in the saddle between Bisoke and Karisimbi, on the E-slopes along trail to summit, Mt. Karisimbi, on E slope in the alpine belt. Nyungwe NP: Kamiranzovu. Distribution in Africa: São Tomé, DR Congo, Uganda, Tanzania, Malawi, Zimbabwe. Note: Subcosmopolitan, occuring widely in temperate and tropical regions.



Figs 404 and 405 (next page). Metzgeria madagassa Steph.


Synonym: *Metzgeria limbato-setosa* Steph. Plants green to yellow-green, up to 40 x 0.8-1.7 mm, often only 0.3-0.5 mm wide, branching irregularly furcate. Thallus often strongly convex with recurved margins to almost flat. Marginal hairs variable, with paired or single hairs, hairs dense on ventral surface of midrib. Costa with 2 rows of dorsal cortical cells and 2-3(-4) rows of ventral cortical cells, medullary cells 10-30, thick-walled. Gemmae on thallus margin flat, round or oval. Dioicous. *Habitat:* Epiphyte in montane forest, 2000-2500 m. *Distribution in Rwanda: Volcano NP:* Sabinyo. *Gishwati Forest. Nyungwe NP:* Rwasenkoko, Kamiranzovu, Uwinka. *Distribution in Africa:* DR Congo, Ethiopia, Uganda, Kenya, Tanzania, Zimbabwe, Mozambique, South Africa. Also Madagascar.





Figs 406 and 407 (next page). *Metzgeria quadrifaria* Steph. Synonyms: *Metzgeria muscicola* Steph.; *M. hedbergii* Vanden Berghen. Plants green, yellowish-green or yellow, becoming bluish when dry. Thallus up to 60 x 0.7-1.7(-2.5) mm when flattened, irregularly furcate, margins inrolled to strongly convex, often nearly tubular. Dorsal surface of thallus without hairs, ventral surface with scattered hairs. Midrib with 3-4(-5) rows of dorsal cortical cells and (3-)4-6 rows of ventral cortical cells, medullary cells up to 30. Thallus margin single or geminate. Gemmae on thallus margin flat, oval or ribbon-like. Dioicous. Habitat: Epiphyte in *Hypericum-Dendrosenecio* subparamo and *Dendrosenecio-Lobelia stuhlmannii* paramo, 3400-3900 m. Distribution in Rwanda: Volcano NP: Karisimbi, at E-slopes along trail to summit. Distribution in Africa:

Cameroon, DR Congo, Uganda, Tanzania, Zimbabwe, Lesotho, South Africa.





Figs 408 and 409 (next page). Pallavicinia Iyellii (Hook.) Carruth.

Thalli green, prostrate, simple or only sparsely branched, up to 60 x 3-6 mm, procumbent to ascending, often in mats, midrib to 1/8-1/6 of thallus width, with one central strand of narrow, thick-walled cells. Dioicous. Sporophyte surrounded by a tubular pseudoperianth.

Habitat: On boggy ground, along stream banks and in swamps in montane forest, e.g. in Carapa grandiflora-Syzygium swamp forest, 1940-2300 m. Distribution in Rwanda:


Nyungwe NP: Kamiranzovu, Uwinka. Distribution in Africa: São Tomé, DR Congo, Burundi, Uganda, Tanzania, Malawi, Zimbabwe, Lesotho, South Africa. Also Northern Hemisphere, Madagascar, Mauritius, Réunion.





Figs 410 and 411 (next page). Plagiochasma rupestre (J.R.Forst. & G.Forst.) Steph. Thalli medium-size to large, in dense patches, bluish-green, surface waxy, water-repellent, 8-25 x 4-6 mm, ventral surface green, scales reddish-pink or purple, in two rows. Monoicous. Androecia in sessile cushions, Gynoecial receptacles enclosed by purple-red paleae, carpocephala 2-3 mm wide, stalk up to 6 mm long. Habitat: Volcanic rocks in sunny exposition, 2300-2700 m. Distribution in Rwanda: Volcano NP: Foot and S slope of Muhabura. Distribution in Africa: Chad, Sudan, Eritrea, Ethiopia, Djibouti, DR Congo, Uganda, Kenya, Tanzania, Angola, Zimbabwe, Botswana, Lesotho, Namibia, South Africa. Also in the Mediterranean, Azores, Madeira, Canaries, Cape Verde, St. Helena, Ascension, Mauritius, Réunion.






**Fig. 412.** *Riccardia amazonica* (Spruce) Schiffn. ex Gradstein Synonym: *Riccardia stephanii* (Besch.) E.W.Jones. Thallus small, stolons numerous, ascending fronds 2-4 mm tall, branching usually palmate. Main axes to 6 cells thick, not or only slightly winged, main branches 0.2-0.6 mm wide, broadly winged, ultimate branches with 2-5 marginal rows of unistratose cells and only 2-3 rows, 3-stratose in the middle of the branch. Cells 40-50 × 75 μm, oil bodies 1(-2) per cell. Monoicous or dioicous. Calyptra clavate, c. 1.3 mm long. **Habitat:** Montane forest, near rivers and streams in valleys, on decaying wood and bark, rarely on soil, 1900-2400 m. **Distribution in Rwanda: Nyungwe NP:** Gisakura, Kamiranzovu, Uwinka. **Distribution in Africa:** Sierra Leone, Ivory Coast, Ghana, Nigeria, Bioko, Cameroon, Gabon, Rio Muni, Congo-Brazzaville, DR Congo, Uganda, Kenya, Tanzania, Malawi, Zambia, Zimbabwe, Lesotho, South Africa. Also Madagascar, South America.



Figs 413 and 414 (next page). *Riccardia limbata* (Steph.) E.W.Jones
Thallus pinnate or bipinnate, usually 1-2 cm long. Main axes 5-9 cells thick, 0.5-0.9 mm
wide, distinctly winged, ultimate branches, 3-4 cells thick with unistratose wings, 2-4 cells
wide. Cortical cells in middle of branch 25-35 × 45-90 μm, branches 12-30 μm thick in
cross section. Dioicous or sometimes monoicous. Calyptra clavate, c. 2 mm long. Habitat:
Montane forest, near rivers and streams in valleys, on wet rocks, rotting wood, tree boles,
less often on soil, 1900-2400 m. Distribution in Rwanda: Nyungwe NP: Gisakura,
Kamiranzovu, Uwinka. Distribution in Africa: Sierra Leone, Ghana, Togo, Nigeria,
Annobón, São Tomé, Bioko, Cameroon, Rio Muni, Congo-Brazzaville, DR Congo, Kenya,
Tanzania, Malawi, Zambia, Swaziland, South Africa. Also Mauritius, Réunion.






Figs 415 and 416 (next page). *Riccardia longispica* (Steph.) Pears.

Thallus pinnate-bipinnate, often 2 cm long, apex deeply dissected. Main axes usually 0.8-1.2(-1.4) mm wide, segments ± parallel-sided or only slightly widened upwards, 5-8 cells thick, with distinct border of 2(-3) rows of unistratose cells, ultimate branches distinctly narrower, up to 4 cells thick, with a border 4-5 cells wide. Cells with 1 oil body. Usually dioicous, sometimes monoicous. Habitat: Montane forest, near rivers and streams in valleys, on wet rocks, rotting wood and soil, 1900-2400 m. Distribution in Rwanda:

Nyungwe NP: Gisakura, Kamiranzovu, Uwinka. Distribution in Africa: Cameroon, Rio Muni, Bioko, DR Congo, Uganda, Tanzania. Also Madagascar, Comoros, Réunion, Mauritius, Seychelles.





Figs 417 and 418 (next page). *Riccardia* sp. *sensu* E.W.Jones

Thalli pale-brown, growing in depressed mats, irregularly and shortly pinnate to bipinnate, branches 0.15-0.4 mm wide, apex of brunches blunt, with cortical cells producing gemmae. Axis in cross-section often lunate, without wing or sometimes with 1 cell wide wing of elongated cells, 3-4 cells thick. Dorsal surfaces smooth, cells 35-45 × 50-60 μm, with few oil bodies (1-2). Dioicous. Male branches short or long, female branches generally from the margin of the axis, cup-like. *Habitat: Cyperus denudatus*-bogs, rotten wood in montane forest, 2200-2500 m. *Distribution in Rwanda: Nyungwe NP:* Uwinka, Rwasenkoko. *Distribution in Africa:* Ghana, DR Congo. *Note:* The species resembles the European *Riccardia incurvata* Lindb.






Fig. 419. Riccia atropurpurea Sim.

Thalli small to medium-sized, in irregular or incomplete rosettes up to 20 mm in diameter, glaucous-green to greyish-green, branches linear to narrowly ovate, 5-10 x 0.8-1.5 mm. Scales with hyaline borders, rounded, fragile. Spores not distinctly polar, blackish brown, 75-105 µm in diameter, with 10-12 thick walled areolae. **Habitat:** Ferricretes with shallow soil layer, 1300-1400 m. **Distribution in Rwanda: Akagera:** Lake Ihema, presque-île Mpanga, S of Lake Mpanga. **Distribution in Africa:** Ghana, Benin, Nigeria, Uganda, Kenya, Tanzania, Angola, Malawi, Zambia, Zimbabwe, Namibia, Botswana, Swaziland, South Africa.



Fig. 420. Riccia congoana Steph.

Synonyms: *Riccia rhodesiae* S.W.Arnell; *R. nigrosquamata* E.W.Jones. Thallus bluish or greyish green, large, scattered or in irregular partial rosettes, 25-30 mm in diameter, branches 6-12(-15) x 3-5 mm. Ventral scales large and conspicuous, 0.9 x 0.8 mm, entirely dark violet or sometimes with hyaline base. Spores yellowish brown, without wing and triradiate mark, surface with 6-8(-10) angular areolae across diameter. **Habitat:** Granitic and quartzitic rocks and ferricretes with shallow soil layer, 1100-1700 m. **Distribution in Rwanda: Akagera:** Bugesera, Nyamata, Lake Ihema, Rugarama, île Rwamarenga in Lake Cyambwe presque-île Mpanga, S of Lake Mpanga, Ranch Rusumo NE Rusumo.





Synonym: *Riccia trichocarpa* Howe. Thalli small to medium-sized, in incomplete rosettes or patches, glaucous-green, branches 5 x 1-1.5 mm. Margin of thallus with long hyaline cilia and a few shorter cilia on upper surface of thallus above sporangia, cilia never arching and channelled. Spores triangular-globose, 100-120 µm in diameter, ornamentation reticulate. *Habitat:* Ferricrete over shallow soil, 1300-1400 m. *Distribution in Rwanda:* Akagera: Lake Ihema, S of Lake Mpanga. *Distribution in Africa:* Niger, Nigeria, Uganda, Kenya, Tanzania, Malawi, Zimbabwe, Mozambique, Namibia, Botswana, Lesotho, South Africa. Also North America (from Oregon to California and Baja California, eastward to Arizona), Europe (chiefly mediterranean distribution), Canaries, North Africa, Socotra, Madagascar, Mauritius.






Thalli variable in size and shape, in crowded patches, rarely in rosettes, green to glaucous-green, branches 8.5 x 1-1.5 mm. Ventral scales deep violet, reaching or exceeding thallus margin. Spores distinctly polar, winged, 80-120 μm in diameter, proximal face with well-defined triradiate mark, reddish brown, facets and distal face often with incomplete areolae. **Habitat:** Montane swamps, rock outcrops and inselbergs granitic rock plateaus, 1300-2450 m. **Distribution in Rwanda: Central Rwanda:** Gitarama, Cyubi, Ruhango, granitic rock plateau "Urutare ya Kamegeli". **Nyungwe NP:** Swamp near district border of Rusizi. **Akagera:** Rugarama, presque-île Mpanga, S of Lake Mpanga, Ranch Rusumo NE Rusumo. **Distribution in Africa:** Ivory Coast, Ghana, Benin, Nigeria, Eritrea, Ethiopia, Uganda, Kenya, Tanzania, Malawi, Zambia, Mozambique, South Africa.





Figs 425 and 426 (next page). *Riccia microciliata* O.H.Volk & Perold Thalli small, in incomplete rosettes or patches, glaucous-green, branches 1-3 x 0.6-0.8 mm. Margin of thallus with long hyaline cilia in several rows, crowded at apex, cilia arched and channelled. Spores triangular-globose, 80-92 µm in diameter, ornamentation reticulate. Habitat: Ferricrete over shallow soil, 1300-1400 m. Distribution in Rwanda: Akagera: Bugesera, Lutete. Distribution in Africa: Kenya, Tanzania, Malawi, Zimbabwe, Mozambique, Namibia, Botswana, Swaziland, South Africa.





Figs 427 and 428 (next page). *Riccia moenkemeyeri* Steph.

Thallus medium sized, pale glaucous green, with violet ventral scales, branches lanceolate, 4-5(-10) x 1.5-2.5 mm. Scales not extending to thallus margin, dark wine-red and shiny or hyaline. Spores (65-)68-75(-85) μm in diameter, with distal face regularly areolate c. 9-10 areolae across diameter, areolae on proximal face incomplete or absent.

Habitat: Ferricretes at the edge of rock pools, partially under submerged conditions, 1300-1350 m. Distribution in Rwanda: Akagera: Bugesera, Nyamata, presque-île Mpanga, S of Lake Mpanga. Distribution in Africa: Gambia, Sierra Leone, Ivory Coast, Ghana, Nigeria, Bioko, Cameroon, Central African Republic, DR Congo, Tanzania, Angola, Malawi, Zambia, Zimbabwe, South Africa.





Figs 429 and 430 (next page). Riccia okahandjana S.W.Arnell
Thallus bluish green, in crowded patches or rosettes, 15-30 mm in diameter, branches
5-8(-10) x 1.5-1.8 mm. Ventral scales prominent, black, greatly exceeding the margin
of thallus and usually inflexed over the thallus, at least at its apex, when dry. Spores
wingless, densely papillose, 92-110 μm in diameter. Habitat: Ferricretes with shallow
soil layer, 1250-1500 m. Distribution in Rwanda: Akagera: Bugesera, Nyamata, Lake
Ihema, île Rwamarenga in Lake Cyambwe, presque-île Mpanga, S of Lake Mpanga.
Distribution in Africa: DR Congo, Uganda, Kenya, Tanzania, Angola, Malawi, Zimbabwe,
Mozambique, Namibia, Botswana, Lesotho, Swaziland, South Africa. Also Arabian
Peninsula.

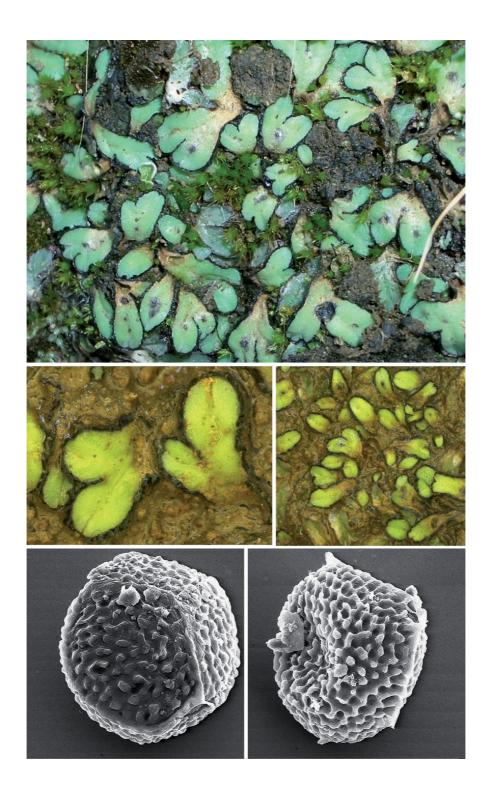




Fig. 431. Riccia stricta (Lindenb.) Perold

Thallus light green, with linear branches, 5-10(-15) x 0.5-0.8-(1.2) mm. Scales hyaline. Spores (50-)62-70(-75) µm in diameter, distal face with (4-)5-6 prominent areolae, proximal face with thick triradiate mark **Habitat**: Open damp soil in shaded or half-shaded position in mountain forests or formerly forested areas, also in stagnant water,1600-2500 m. **Distribution in Rwanda: Gishwati Forest:** Gakarara, Gikungu. **Busaga Forest**. **Lake Kivu:** Cyongoroka. **Nyungwe NP:** Cyamudongo, Uwinka, Kamiranzovu, waterfall E of Pindura. **Distribution in Africa:** Ivory Coast, Ghana, Togo, Niger, Nigeria, Bioko, Cameroon, DR Congo, Burundi, Sudan, Ethiopia, Uganda, Kenya, Tanzania, Angola, Malawi, Zambia, Zimbabwe, Mozambique, Botswana, Lesotho, South Africa.



Fig. 432. Riccia vulcanicola Eb.Fisch.

Thallus soft-textured, medium sized, usually grey-green to yellowish green, dorsal surface vesicular-areolate, with distinct pores or gaps in the epidermis, soon lacunose and spongy, rosettes 10-14 mm in diameter. Main segments broadly subquadrate-obovate or obcordate, rounded obtuse, 1.7-3 mm wide. Monoicous. Spores numerous, triangular globular, yellow brown to light-brown, 52-60 x 56-70 µm, wing thin, c. 10 µm wide, areolae complete, distal face with large areolae, each c. 12-17 µm in diameter, areolar walls thin, 5-7.5 µm high, edges crenate, not extended to wing margin. Habitat: Moist and compact soil along paths in the *Hagenia* belt and in *Dombeya-Hagenia* secondary forest, 2400-3300 m. Distribution in Rwanda: Volcano NP: Between Karisimbi and Bisoke, Gahinga. Gishwati-Forest: Gikungu. Only known from the Virunga Volcanoes and the adjacent Gishwati Forest. Note: The species probably is perennial, thus also differing from the closely related annuals *R. crystallina* L. and *R. cavernosa* Hoffm.



Fig. 433. Ricciocarpus natans (L.) Corda

Thalli yellow-green to olive green, form and leathery, often with purple margins, thallus segments furcate, 8-14 x 3-7 mm, usually forming rosettes, floating on water. Habitat:
Aquatic, growing with other free floating elements as Azolla pinnata var. africana,
Utricularia inflexa, Lemna perpusilla and Wolffiopsis welwitschii at the edge of the Cyperus papyrus-belt, 1250-1600 m. Distribution in Rwanda: Lake Kivu: between Ruhengeri and Gisenyi. Akagera: Lake Ihema, Birengera, Lake Mpanga, Lake Mugesera by Karenge.
Distribution in Africa: Ghana, Nigeria, Cameroon, DR Congo, Uganda, Kenya, Tanzania, Zambia, Mozambique, Botswana, South Africa. Cosmopolitan.



Figs 434 and 435 (next page). Symphyogyna brasiliensis Nees & Mont. Synonym: Symphyogyna lehmanniana Nees & Mont. Thalli green to yellowish green, often slightly tinted with orange or red, with usually weakly-incurved margins, 2.5-4.5(-5.5) mm wide, arising from stolons and often sharply contracted at apex. Marginal slime-hairs lacking. Dioicous. Archegonia in clusters scattered on the midrib, each cluster protected by a tiny scale. Involucres lacking. Sporophyte surrounded by a fleshy calyptra, pseudoperianth lacking. Habitat: On peaty soil in Lobelia mildbraedii-Cyperus denudatus bog, 2450 m. Distribution in Rwanda: Nyungwe NP: Rwasenkoko. Distribution in Africa: Sierra Leone, Ghana, Nigeria, Bioko, Cameroon, DR Congo, Burundi, Uganda, Tanzania, Angola, Malawi, Zambia, Zimbabwe, Swaziland, South Africa. Also South America, St. Helena, Ascension, Madagascar, Mauritius, Réunion.





Figs 436 and 437 (next page). Symphyogyna podophylla (Thunb.) Nees & Mont. Synonym: Symphyogyna rigida Steph. Plant dendroid, with furcate branches. Branches of aerial frond (2-)2.5-3(-4) mm wide, usually elongate-abovate, unistratose for (0.5-)0.7-0.75 of width. Margin dentate to ± shortly spinose. Inframarginal cells of unistratose area of frond branches 50-60(-65) x 50-75 μm. Cuticle of frond branches smooth. Female involucre a ± deeply laciniate scale. Habitat: On moist soil or rocks in montane forest up to the Dendrosenecio-Lobelia stuhlmannii paramo, 2000-3600 m. Distribution in Rwanda: Volcano NP: Karisimbi, Bisoke, Sabinyo, Gahinga, Muhavura. Gishwati Forest: Gikungu. Nyungwe NP: Waterfall c. 3 km E of Pindura, Kamiranzovu, Uwinka. Distribution in Africa: Bioko, Cameroon, DR Congo, Ethiopia, Uganda, Kenya, Tanzania, Malawi, Zambia, Zimbabwe, South-Africa. Also Mauritius, Réunion.





Fig. 438. Symphyogyna volkensii Steph.


Thalli grass-green (without secondary pigmentation), usually flat, procumbent, (3-)5-9(-10) mm wide. Margin entire. Marginal slime-hairs present (often, however, soon disappearing at some distance from shoot tip). **Habitat:** Rocks and streams in montane forests, 2450-3300 m. **Distribution in Rwanda: Volcano NP:** Karisimbi, Gahinga. **Nyungwe NP:** Rwasenkoko. **Distribution in Africa:** DR Congo, Uganda, Kenya, Tanzania.



Fig. 439. Targionia hypophylla L.

Thalli leathery, linear, deep green, up to 30 x 2.7-3.5 mm, margin black or blackish-purple, rupicolous. Dorsal surfaces finely reticulate, with small whitish pores. Ventral surfaces with black or blackish purple scales in two rows. Autoicous or dioicous. Gynoecia ventrally below apex of thallus. **Habitat:** Quartzitic rocks fissures, humid roadside in montane forest, 1700-2300 m. **Distribution in Rwanda: Volcano NP:** Foot of Muhabura. **Nyungwe NP:** Cyamudongo. **Akagera:** near Rugarama. **Distribution in Africa:** Ghana, Nigeria, Chad, Bioko, Cameroon, Djibouti, Eritrea, Ethiopia, Uganda, Kenya, Tanzania, Malawi, Zambia, Zimbabwe, Lesotho, Namibia, South Africa. Also North America, Europe, the Mediterranean, Cape Verde, Comoros, Madagascar, Réunion.

## 10.3. Hornworts






Fig. 440. Anthoceros caucasicus Steph.

Synonym: *Anthoceros mandonii* Steph. Thallus-margin remotely or somewhat pinnately dissected into broad rectangular lobes. Capsule c. 1-3 cm long. Spores (42-)45-50(-55) µm in diameter, distal surface with short, often sinuate and shortly branched lamellae, or a network of lamellae forming ridges and peaks, proximal surface with conspicuous trilete ridges and sinuate lamellae. *Habitat:* Open soil and roadcuts along paths in montane forests, 1600-2000 m. *Distribution in Rwanda: Nyungwe NP:* Cyamudongo Forest. *Distribution in Africa:* Sierra Leone, DR Congo. Also Southern Europe, Caucasus, Azores, Madeira, Canaries, Caribbean Islands, Central America.




Fig. 441. Anthoceros myriandroecius Steph.

Thallus-margin densely dissected into narrow rectangular, truncate lobes, sometimes crispate. Capsules up to 3 cm long. Spores 50-60 µm in diameter, distal surface with baculate to spinate up to 4 µm long tubercles, proximal surface covered with small subglobose tubercles. **Habitat:** Open soil in montane swamps between Cyperaceae, 2500 m. **Distribution in Rwanda: Nyungwe NP:** Rwasenkoko, Pindura. **Distribution in Africa:** Kenya, Tanzania.



Fig. 442. Anthoceros punctatus L.

Thallus-margin remotely or somewhat pinnately dissected into broad rectangular lobes. Capsules up to 5-7 cm long. Spores 42-62 µm in diameter, distal surface with numerous spines or tubercles, tubercles compressed and often divided distally, proximal surface foveolate and nearly smooth. **Habitat:** Open soil and roadcuts along paths in montane forests, 1600-3000 m. **Distribution in Rwanda: Volcano NP:** between Sabyinyo and Gahinga, Lac Ruhondo. **Gishwati Forest:** Gikungu. **Nyungwe NP:** Gisakura. **Central Rwanda:** Butare. **Distribution in Africa:** DR Congo. Also Europe, Canaries, Cape Verde, North America, South America.




Fig. 443. Anthoceros sambesianus Steph.

Thallus-margin remotely or somewhat pinnately dissected into broad rectangular lobes. Spores 34-42 µm in diameter, distal surface covered with spinulate tubercles less than 3 µm long, often united at base, proximal surface with indistinct reticulate ridges and small subglobose tubercles. **Habitat:** Open soil and roadcuts along paths in montane forests, 2100-2500 m. **Distribution in Rwanda: Nyungwe NP:** Uwinka, Karamba. **Distribution in Africa:** Zambia, Zimbabwe.



Fig. 444. Notothylas flabellata Steph.

Thalli lobed or dichotomously branched, forming small rosettes usually 1-2 cm long, variously lobed or laciniate, with large mucilage-containing cells, large intercellular cavities lacking. Capsules short, usually not exceeding 5 mm of length, lying more or less horizontally on thallus, almost entirely covered by involucrum, columella lacking. Spores black, tuberculate on both faces, 25-30 µm in diameter. **Habitat:** Open soil and roadcuts along paths in montane forests, 2000 m (usually below 1000 m). **Distribution in Rwanda: Nyungwe NP:** Cyamudongo Forest. **Distribution in Africa:** Cameroon, Angola.



Fig. 445. Phaeoceros carolinianus (Michx.) Prosk.

Thalli deep to dark green, fleshy, variable in size, usually forming rosettes, without a midrib, margins entire to crenate. Dorsal surfaces smooth. Transverse sections solid, without mucilagineous cavities, with scattered *Nostoc* colonies. Monoicous. Capsules when mature erect, linear, with epidermal stomata and well developed columella, up to 3-4 cm long. Spores yellow, with distal surfaces densely papillate to spinulate throughout. Habitat: Open soil and roadcuts along paths in montane forests, 1600-3000 m. Distribution in Rwanda: Volcano NP: Sabinyo, Gahinga, Muhavura, Mukamira between Ruhengeri and Gisenyi. Gishwati Forest: Gikungu. Central Rwanda: Lac Bulera, Butare. Nyungwe NP: Cyamudongo Forest, Rwasenkoko, Uwinka, Gisakura. Distribution in Africa: Sierra Leone, Cameroon, DR Congo, Ethiopia, Uganda, Kenya, Tanzania, Angola, Zimbabwe, Malawi, Namibia, South Africa. Also Europe, Iceland, North America, Canaries, Madeira, Cape Verde, Madagascar, Réunion, Asia.



Fig. 446. Phaeoceros fulvisporus (Steph.) Hasegawa
Synonym: Anthoceros fulvisporus Steph. Similar to Phaeoceros carolinianus and differing
mainly in the spores with distal surfaces densely papillate with scattered lamellae
consisting of several papillae united at base. Habitat: Open soil and roadcuts along paths
in montane forests, 2400-2500 m. Distribution in Rwanda: Nyungwe NP: Rwasenkoko.

Distribution in Africa: Tanzania, South Africa.

## 11. References

- ARNELL, S. 1956. Hepaticae collected by O. Hedberg *et al.* on the East African mountains. *Arkiv för Botanik* 3: 517-562.
- ARNELL, S. 1963. *Hepaticae of South Africa*. Swedish National Science Council, Stockholm: 441 pp.
- BAMPS, P. 1975. Itinéraire et lieux de récolte de Mildbraed lors de sa première expedition en Afrique Centrale (1907-1908). *Bulletin du Jardin Botanique national de Belgique* 45: 159-179.
- BARTHLOTT, W., FISCHER, E., FRAHM, J.-P. & SEINE, R. 2000. First experimental evidence for zoophagy in the hepatic *Colura*. *Plant Biology* 2: 93-97.
- BINDSEIL, R. 2008. Ruanda im Lebensbild des Afrikaforschers, Literaten und Kaiserlichen Residenten Richard Kandt (1867-1918). Le Rwanda vu à travers le portrait biographique de l'explorateur de l'Afrique, homme de lettres et resident imperial Richard Kandt (1867-1918). Rwanda as Depicted in the Biography of Richard Kandt, Explorer of Africa, Man of Letters, and Imperial Resident (1867-1918). Trier: 399 pp.
- BISCHLER, H. 1970. Les espèces du genre *Calypogeia* sur le continent africain et les îles africaines. *Revue Bryologique et Lichénologique* 37: 63-134.
- BISCHLER, H. 1993. *Marchantia* L. The European and African taxa. *Bryophytorum Bibliotheca* 45: 1-129.
- BISCHLER-CAUSSE, H. & LONG, D.G. 1993. Taxonomic results of the BRYOTROP-Expedition to Zaïre and Rwanda. 6. Aytoniaceae, Marchantiaceae. *Tropical Bryology* 8: 53-54.
- BROTHERUS, V.F. 1914. Musci. *In*: MILDBRAED, J. (Ed.). *Wissenschaftliche Ergebnisse der Deutschen Zentral-Afrika Expedition 1907-1908*, II: 136-176.
- BRUGGEMAN-NANNENGA, I. 2006a. Bryophyte flora of Uganda. 6. Fissidentaceae (Part 1). *Journal of Bryology* 28: 53-62.
- BRUGGEMAN-NANNENGA, I. 2006b. Bryophyte flora of Uganda. 6. Fissidentaceae (Part 2). *Journal of Bryology* 28: 139-148.
- BUCHBENDER, V. & FISCHER, E. 2004. *Drepanolejeunea vandenberghenii* (Jungermanniopsida, Lejeuneaceae) a previously overlooked new species from Rwanda including comments on *Drepanolejeunea physaefolia* and *Harpalejeunea fischeri*. *Journal of Bryology* 26: 273-283.
- BURGHARDT, M., GRADSTEIN, R. & VÁŇA, J. 2006. Discovery of the African liverwort genus *Cephalojonesia* (Cephaloziellaceae) in Mexico. *Journal of the Hattori Botanical Laboratory* 100: 35-39.
- BURGHARDT, M. & GRADSTEIN, R. 2008. A revision of *Tylimanthus* (Acrobolbaceae, Marchantiophyta) in Tropical America, Africa, and Macaronesia. *Fieldiana: Botany, N.S.* 47: 199-210.

- CHUAH-PETIOT, M.S. 2003. Mosses, Liverworts & Hornworts of Kenya. Paris: 1-273.
- DEMARET, F. 1940. Prodrome des Bryophytes du Congo Belge et du Ruanda-Urundi. I. Musci. *Bulletin du Jardin Botanique de l'Etat, Bruxelles* 16: 21-104.
- DEMARET, F. 1942. Prodrome des Bryophytes du Congo Belge et du Ruanda-Urundi. II. Hepaticae. *Bulletin du Jardin Botanique de l'Etat, Bruxelles* 16: 287-310.
- DEMARET, F. 1946. Prodrome des Bryophytes du Congo Belge et du Ruanda-Urundi. Musci, Supplement 1. *Bulletin du Jardin Botanique de l'Etat, Bruxelles* 18: 7-66.
- DEMARET, F. & LEROY, V. 1944. Mousses. *Exploration Parc National Albert, Mission J. Lebrun* 1937-38, Fasc. 6: 1-65.
- DE SLOOVER, J.-L. 1973. Note de bryologie africaine I. *Brachydontium*, *Atractylocarpus*, *Amphidium*, *Rhabdoweisia*, *Tayloria*, *Rhacocarpus*, *Trachypodopsis*. *Bulletin du Jardin Botanique National de Belgique* 43: 333-348.
- DE SLOOVER, J.-L. 1975a. Note de bryologie africaine II. *Oreoweisia*, *Eriopus*, *Cyclodictyon*, *Hookeriopsis*, *Lepidopilidium*, *Lepidopilum*. *Bulletin du Jardin Botanique National de Belgique* 45: 103-124.
- DE SLOOVER, J.-L. 1975b. Note de bryologie africaine III. *Physcomitrella magdalenae* sp. nov. *Bulletin du Jardin Botanique National de Belgique* 45: 131-135.
- DE SLOOVER, J.-L. 1975c. Note de bryologie africaine IV. *Breutelia. Bulletin du Jardin Botanique National de Belgique* 45: 237-271.
- DE SLOOVER, J.-L. 1975d. Note de bryologie africaine V. *Anacolia*, *Leiomela*, *Cyathophorella*. *Bulletin du Jardin Botanique National de Belgique* 45: 313-321.
- DE SLOOVER, J.-L. 1976a. Note de bryologie africaine VI. *Hylocomiopsis. Bulletin du Jardin Botanique National de Belgique* 46: 379-385.
- DE SLOOVER, J.-L. 1976b. Note de bryologie africaine VII. *Pseudephemerum*, *Bryohumbertia*, *Eucladium*, *Streptopogon*, *Ptychomitrium*, *Rhachithecium*, *Antitrichia*, *Pterogonium*, *Lindigia*, *Distichophyllum*. *Bulletin du Jardin Botanique National de Belgique* 46: 427-447.
- DE SLOOVER, J.-L. 1977a. Note de bryologie africaine VIII. *Neckera, Neckeropsis. Bulletin du Jardin Botanique National de Belgique* 47: 31-48.
- DE SLOOVER, J.-L. 1977b. Note de bryologie africaine IX. *Andreaea, Racomitrium, Gymnostomiella, Thuidium. Bulletin du Jardin Botanique National de Belgique* 47: 155-181.
- DE SLOOVER, J.-L. 1979. Note de bryologie africaine X. *Blindia*, *Pilopogon*, *Bryoerythrophyllum*, *Orthodontium*, *Orthostichidium*, *Oligotrichum*. *Bulletin du Jardin Botanique National de Belgique* 49: 393-408.
- DE SLOOVER, J.-L. 1982. Note de bryologie africaine XI. *Campylopus* subgen. *Pseudocampylopus*. *Bulletin du Jardin Botanique National de Belgique* 52: 95-113.

- DE SLOOVER, J.-L. 1983. Note de bryologie africaine XII. *Porotrichum* et *Porothamnium*. *Bulletin du Jardin Botanique National de Belgique* 53: 97-152.
- DE SLOOVER, J.-L. 1986. Note de bryologie africaine XIII. Polytrichaceae. *Bulletin du Jardin Botanique National de Belgique* 56: 241-300.
- DE SLOOVER, J.-L. 1987. Note de bryologie africaine XIV. *Leptodontium. Bulletin du Jardin Botanique National de Belgique* 57: 425-451.
- DE SLOOVER, J.-L. 2003. Illustrations de Mousses Africaines. *Scripta Botanica Belgica* 28: 1-224.
- ELLIS, L. 2007. Bryophyte flora of Uganda. 7. Calymperaceae and Octoblepharaceae. *Journal of Bryology* 29: 259-274.
- ENGEL, J.J. & MERRILL, G.L.S. 2004. Austral Hepaticae. 35. A taxonomic and phylogenetic study of *Telaranea* (Lepidoziaceae), with a monograph of the genus in temperate Australasia and commentary on Extra-Australasian taxa. *Fieldiana Botany, New Series* 44: 1-265.
- FISCHER, E. 1993a. Taxonomic results of the BRYOTROP-Expedition to Zaïre and Rwanda. 3. Description of Collecting Sites. The Vegetation of Kahuzi-Biega-National Park/Zaïre, Nyungwe forest and Virunga-Volcanoes. *Tropical Bryology* 8: 13-37.
- FISCHER, E. 1993b. Taxonomic results of the BRYOTROP-Expedition to Zaire and Rwanda. 4. A preliminary check-list of the Hepaticae and Anthocerotae in Central Africa (Zaïre-Rwanda-Burundi). *Tropical Bryology* 8: 39-49.
- FISCHER, E. 1993c. Taxonomic results of the BRYOTROP-Expedition to Zaire and Rwanda. 10. Trichocoleaceae, Geocalycaceae, Acrobolbaceae, Balantiopsidaceae, Lepidoziaceae (*Telaranea*, *Arachniopsis*), Calypogeiaceae, Adelanthaceae, Porellaceae, Jubulaceae, Marchantiaceae (*Dumortiera*), Polytrichaceae. *Tropical Bryology* 8: 83-98.
- FISCHER, E. 1993d. Taxonomic Results of the BRYOTROP Expedition to Zaïre and Rwanda. 8. *Riccia vulcanicola* E. Fischer (subgenus *Ricciella*, sectio *Cavernosae*), a new species from the Virunga Volcanoes, Rwanda. *Tropical Bryology* 8: 69-74.
- FISCHER, E. 1995. The genera *Ricciocarpus* and *Riccia* (Hepaticae: Ricciaceae) in Rwanda. *Fragmenta Floristica et Geobotanica* 40: 93-111.
- FISCHER, E. 2007. The genera *Anthoceros*, *Phaeoceros* and *Notothylas* (Anthocerotopsida) in Rwanda. *Beihefte zur Nova Hedwigia* 131: 81-89.
- FISCHER, E. & HINKEL, H. 1990. Untersuchungen zur Einnischung der Herpetofauna in Nebelwäldern Ruandas (Zentralafrika). *Mainzer Geographische Studien* 34: 485 502.
- FISCHER, E. & HINKEL, H. 1992. *Die Natur Ruandas. La Nature du Rwanda.* Mainz: 1-457.

- FISCHER, E. & KILLMANN, D. 2008. Illustrated Field Guide to the Plants of Nyungwe National Park, Rwanda. *Koblenz Geographical Colloquia, series Biogeographical Monographs* 1: 1-772.
- FRAHM, J.-P. 2012. The Dicranaceae, Rhabdoweisiaceae and Leucobryaceae of Uganda. *Archive for Bryology* 125: 1-18. http://archive-for-bryology.com/
- Frahm, J.-P. & Gradstein, S.R. 1986. An apparatus for drying bryophytes in the field. *Bryological Times* 38: 5.
- FREY, W., STECH, M. & FISCHER, E. 2009. Syllabus of Plant Families A. Engler's Syllabus der Pflanzenfamilien. Part 3: Bryophytes and seedless Vascular Plants. 13. Edition. 419 pp. Stuttgart.
- GEISSLER, P. 1996. Holotypes des taxa nouveaux décrits par P. Tixier dans Tropical Bryology 11. Corrections. *Tropical Bryology* 12: 237.
- GRADSTEIN, S.R. 1975. A Taxonomic Monograph of the Genus *Acrolejeunea* (Hepaticae). *Bryophytorum Bibliotheca* 4: 1-162.
- GRADSTEIN, S.R. & PINHEIRO DA COSTA, D. 2003. The Hepaticae and Anthocerotae of Brazil. *Memoirs of the New York Botanical Garden* 87: 1-318.
- GRADSTEIN, S.R., PÓCS, T. & VÁŇA, J. 1983. Disjunct Hepaticae in Tropical America and Africa. *Acta Botanica Hungarica* 29 (1-4): 127-171.
- GRADSTEIN, R.S. & VANDEN BERGHEN, C. 1985. Schiffneriolejeunea sect. Pappeanae en Afrique. *In*: GRADSTEIN, S.R. 1985. Contribution to a Monograph of the Lejeuneaceae, Subfamily Ptychanthoideae. *Beiheft Nova Hedwigia* 80: 173-194.
- GRADSTEIN, S.R., WILSON, E., ILIKU-BORGES, A.L. & HEINRICHS, J. 2006. Phylogenetic relationships and neotenic evolution of *Metzgeriopsis* (Lejeuneaceae) based on chloroplast DNA sequences and morphology. *Botanical Journal of the Linnean Society* 151: 293-308.
- GROLLE, R. 1959. Beitrag zur Kenntnis der afrikanischen Lophocoleen. *Transactions of the British Bryological Society* 3: 582-598.
- GROLLE, R. 1962. Monographie der Lebermoosgattung *Leptoscyphus. Mitteilungen Nova Acta Leopoldina* 161, 25: 1-143.
- GROLLE, R. 1970. Jamesoniella und Verwandte. Feddes Repertorium 82: 1-96.
- GROLLE, R. 1993. Taxonomic results of the BRYOTROP expedition to Zaïre and Rwanda. 9. Pallaviciniaceae, Haplomitriaceae. *Tropical Bryology* 8: 75-82.
- GROLLE, R. & VANDEN BERGHEN, C. 1970. *Clasmatocolea vermicularis* (Lehm.) Grolle au Burundi. *Revue Bryologique et Lichénologique* 37: 385.
- HASEGAWA, J. 1993. Taxonomic results of the BRYOTROP-Expedition to Zaïre and Rwanda. 5. Anthocerotae. *Tropical Bryology* 8: 51-52.
- HEDENÄS, L. 2005. Bryophyte flora of Uganda. 4. Rhytidiaceae, Hylocomiaceae and Hypnaceae (Part 1). *Journal of Bryology* 27: 55-66.

- HEDENÄS, L. & WATLING, C. 2005. Bryophyte flora of Uganda. 5. Hypnaceae (Part 2). *Journal of Bryology* 27: 153-160.
- HEINRICHS, J., GRADSTEIN, S.R., WILSON, R. & SCHNEIDER, H. 2005. Towards a natural classification of liverworts (Marchantiophyta) based on the chloroplast gene *rbcL. Cryptogamie, Bryologie* 26: 131-150.
- HENTSCHEL, J., PATON, J.A., SCHNEIDER, H. & HEINRICHS, J. 2007. Acceptance of *Liochlaena* Nees and *Solenostoma* Mitt., the systematic position of *Eremonotus* Pearson and notes on *Jungermannia* L. s.l. (Jungermanniidae) based on chloroplast DNA sequence data. *Plant Systematics and Evolution* 268: 147-157.
- HODGETTS, N.G. 2008. A morphological revision of the genus *Herbertus* S.Gray (Herbertaceae, Marchantiophyta) in Africa, including the East African islands. *Journal of Bryology* 30: 239-263.
- JONES, E.W. 1952. African Hepatics I. The genus *Cyathodium* in Africa. *Transactions of the British Bryological Society* 2: 55-61.
- JONES, E.W. 1953a. African Hepatics II. *Leptocolea* with hyaline-margined leaves. *Transactions of the British Bryological Society* 2: 144-157.
- JONES, E.W. 1953b. African Hepatics III. *Cololejeunea* and *Leptocolea* with dentate leaves. *Transactions of the British Bryological Society* 2: 158-163.
- JONES, E.W. 1953c. African Hepatics V. Lophocolea, with Notes on Chiloscyphus and Leptoscyphus. Transactions of the British Bryological Society 2: 172-202.
- JONES, E.W. 1954a. African Hepatics VI. *Euosmolejeunea*. *Transactions of the British Bryological Society* 2: 375-379.
- JONES, E.W. 1954b. African Hepatics VII. The genus *Cheilolejeunea*. *Transactions of the British Bryological Society* 2: 380-392.
- JONES, E.W. 1954c. African Hepatics X. *Leptocolea* and *Cololejeunea*. *Transactions of the British Bryological Society* 2: 408-438.
- JONES, E.W. 1956. African Hepatics XI. The genus *Riccardia* in Tropical Africa. *Transactions of the British Bryological Society* 3: 74-84.
- JONES, E.W. 1957. African Hepatics XIII. The Ricciaceae in Tropical Africa. *Transactions of the British Bryological Society* 3: 208-227.
- JONES, E.W. 1960. African Hepatics XIV.. Some *Cephaloziellas* of lowland Tropical Africa. *Transactions of the British Bryological Society* 3: 430-440.
- JONES, E.W. 1962. African Hepatics XV. *Plagiochila* in Tropical Africa. *Transactions of the British Bryological Society* 4: 254-325.
- JONES, E.W. 1963. African Hepatics XVI. *Porella* in Tropical Africa. *Transactions of the British Bryological Society* 4: 446-461.
- JONES, E.W. 1964. African Hepatics XVII. *Gongylanthus* in Tropical Africa. *Transactions of the British Bryological Society* 4: 649-652.

- JONES, E.W. 1967. African Hepatics XVIII. *Taxilejeunea*, and *Lejeunea* with eplicate perianths. *Transactions of the British Bryological Society* 5: 289-304.
- JONES, E.W. 1968. African Hepatics XIX. The *Lejeunea flava* complex. *Transactions of the British Bryological Society* 5: 548-562.
- JONES, E.W. 1969. African Hepatics XXI. *Microlejeunea*, *Chaetolejeunea* and *Pleurolejeunea*. *Transactions of the British Bryological Society* 5: 775-789.
- JONES, E.W. 1970. African Hepatics XXII. *Dicranolejeunea* and *Marchesinia*. *Transactions of the British Bryological Society* 6: 72-81.
- JONES, E.W. 1972. African Hepatics XXIII. Some species of *Lejeunea*. *Journal of Bryology* 7: 23-45.
- JONES, E.W. 1974a. African Hepatics XXIV. Lejeuneaceae: some new or little-known species and extensions of range. *Journal of Bryology* 7: 545-561.
- JONES, E.W. 1974b. African Hepatics XXVI. The *Lejeunea eckloniana* complex. *Journal of Bryology* 8: 77-91.
- JONES, E.W. 1975. African Hepatics XXVII. Bazzania. Journal of Bryology 8: 299-316.
- JONES, E.W. 1976a. African Hepatics XXVIII. *Schistochila* Dum. *Journal of Bryology* 9: 33-41.
- JONES, E.W. 1976b. African Hepatics XXIX. Some new or little-known species and some extensions of range. *Journal of Bryology* 9: 43-54.
- JONES, E.W. 1977. African Hepatics XXX. The genus *Radula* Dumortier. Journal of Bryology 9: 461-504.
- JONES, E.W. 1980. African Hepatics XXXII. Some little-known species and extensions of range. *Journal of Bryology* 11: 311-323.
- JONES, E.W. 1982. African Hepatics XXXIII. Some new Lejeuneaceae. *Journal of Bryology* 12: 37-48.
- JONES, E.W. 1985a. African Hepatics XXXIV. Some little-known or new Lejeuneaceae. *Journal of Bryology* 13: 385-398.
- JONES, E.W. 1985b. African Hepatics XXXV. Some new or little-known species and some noteworthy records. *Journal of Bryology* 13: 497-508.
- JONES, E.W. 1987. African Hepatics XXXVII. Some new or little-known species and extensions of range. *Journal of Bryology* 14: 503-509.
- JONES, E.W. 1988. African Hepatics XXXVIII. *Cheilolejeunea* subgenus *Strepsilejeunea* (Spruce) Schust., with special reference to East Africa. *Journal of Bryology* 15: 149-160.
- JONES, E.W. 1989. African Hepatics XXXIX. Some dioicous species of *Lejeunea*. *Journal of Bryology* 15: 665-673.
- JONES, E.W. 1990. African Hepatics XL. An artificial key to the genera of African Hepatics. *Journal of Bryology* 16: 9-40.

- JONES, E.W. & Pócs, T. 1987. African Hepatics. XXXVI. Three new species of *Colura*. *Journal of Bryology* 14: 495-501.
- Kis, G. & Pócs, T. 1997. Oil body studies on African Hepaticae. *Journal of the Hattori Botanical Laboratory* 81: 175-242.
- KRUIJT, R.Ch. 1988. A Monograph of the Genera *Dicranolejeunea* and *Acanthocoleus*. *Bryophytorum Bibliotheca* 36: 1-136.
- LONG, D.G. 2006. Revision of the genus *Asterella* P.Beauv. in Eurasia. *Bryophytorum Bibliotheca* 63: 1-299.
- MAGILL, R.E. 1981. Bryophyta. Part 1: Mosses. Fascicle 1: Sphagnaceae-Grimmiaceae. *In*: LEISTNER, O.A. (Ed.). *Flora of Southern Africa*: VI-XV, 1-291.
- MAGILL, R.E. 1987. Bryophyta Part 1 Mosses, Fascicle 2 Gigaspermaceae-Bartramiaceae. *In*: LEISTNER, O.A. (Ed.). *Flora of Southern Africa*: IV-IX, 293-443.
- MAGILL, R.E. & VAN ROOY, J. 1998. Bryophyta Part 1 Mosses, Fascicle 3 Erpodiaceae-Hookeriaceae. *In*: Leistner, O.A. (Ed.). *Flora of Southern Africa*: IV-VII, 445-622.
- MALOMBE, I. 2009. Studies on African *Cheilolejeunea* (Lejeuneaceae) I: New species and new combinations. *Acta Botanica Hungarica* 51: 315-328.
- MECKLENBURG, A. F. HERZOG ZU 1909. Ins innerste Afrika. Bericht über den Verlauf der Deutschen wissenschaftlichen Zentral-Afrika-Expedition 1907-1908. Leipzig: 1-476.
- MEENKS, J.L.D. & Pócs, T. 1985. East African Bryophytes IX. Aneuraceae. *Abstracta Botanica* 9: 79-98.
- MÜLLER, F., WIGGINTON, M.J. & O'SHEA, B.J. 2000. New bryophyte taxon records for tropical countries IV. *Tropical Bryology* 18: 199-202.
- O'SHEA, B. 2005. Bryophyte floras in the digital age floras for those who can't afford books. Web version of a talk given at the XVIIth International Botanical Congress in Vienna, 19 July 2005 http://www.nhm.ac.uk/hosted\_sites/bbstbg/ibctalk.htm
- PEROLD, S.M. 1986. Studies in the genus *Riccia* (Marchantiales) from Southern Africa. 7. *R. congoana* and its synonyms. *Bothalia* 16: 193-201.
- PEROLD, S.M. 1990. Studies in the genus *Riccia* (Marchantiales) from Southern Africa. 21. *Riccia stricta* stat. nov. and *R. purpurascens*, subgenus *Ricciella*. *Bothalia* 20: 197-206.
- PEROLD, S.M. 1992. Studies in the genus *Riccia* (Marchantiales) from Southern Africa. 24. *R. moenkemeyeri*, subgenus *Ricciella*: new records. *Bothalia* 22: 19-22.
- PEROLD, S.M. 1993. Taxonomic Results of the BRYOTROP Expedition to Zaire and Rwanda. 7. Ricciaceae. *Tropical Bryology* 8: 55-68.
- PEROLD, S.M. 1995. A survey of the Ricciaceae of tropical Africa. *Fragmenta Floristica* Geobotanica 40: 53-91.
- PEROLD, S.M. 1998. Metzgeriales-Fossombroniaceae *Fossombronia rwandaensis*, a new species from tropical Africa. *Bothalia* 28: 45-49.

- Perold, S.M. 1999. Hepatophyta. Part 1: Marchantiopsida. Fascicle 1: Marchantiidae. *In*: Leistner, O.A. (Ed.). *Flora of Southern Africa:* III-VI, 1-252.
- PEROLD, S.M. 2001. Studies in the liverwort family Aneuraceae (Metzgeriales) from southern Africa. 1. The genus *Aneura* and its local representatives. *Bothalia* 31: 167-173.
- PEROLD, S.M. 2002. Studies in the liverwort family Aneuraceae (Metzgeriales) from southern Africa. 3. *Riccardia compacta. Bothalia* 31: 15-19.
- PEROLD, S.M. 2003. Studies in the liverwort family Aneuraceae (Metzgeriales) from southern Africa. 5. *Riccardia amazonica*. *Bothalia* 33: 99-104.
- PETIT, E. & SYMOENS, F. 1974. Les bryophytes des bois artificiels de *Cupressus* et d'*Acacia* au Burundi. Analyse factorielle de la végétation bryophytique. *Bulletin du Jardin Botanique National de Belgique* 44: 219-247.
- Pócs, T. 1975. New or little known epiphyllous liverworts I. *Cololejeunea* from Tropical Africa. *Acta Botanica Academiae Scientiarum Hungaricae* 21: 353-375.
- Pócs, T. 1980. The epiphytic biomass and its effect on the water balance of two rain forest types in the Uluguru Mountains (Tanzania, East Africa). *Acta Botanica Academiae Scientiarum Hungaricae* 26: 143-167.
- Pócs, T. 1984a. Synopsis of the African Lepidozioideae K. Müll. *Proceedings of the Third Meeting of the Bryologists from Central and East Europe, Praha*: 107-119.
- Pócs, T. 1984b. New or little known epiphyllous liverworts III. The genus *Aphanolejeunea* Evans in Tropical Africa. *Cryptogamie, Bryologie-Lichénologie* 5(3): 239-267.
- Pócs, T. 1985. East African Bryophytes VII. The Hepaticae of the Usambara Rain Forest Project Expedition, 1982. *Acta Botanica Hungarica* 31: 113-133.
- Pócs, T. 1990. The exploration of the East African bryoflora. *Tropical Bryology* 2: 177-191.
- Pócs, T. 1991. The genus *Colura* in East Africa. *Bulletin of the British Bryological Society* 57: 33-39.
- Pócs, T. 1993. Taxonomic results of the BRYOTROP-Expedition to Zaïre and Rwanda. 12. Metzgeriaceae, Plagiochilaceae, Lejeuneaceae (the non-epiphyllous collections). *Tropical Bryology* 8: 105-125.
- Pócs, T. 1994a. Taxonomic results of the BRYOTROP-Expedition to Zaïre and Rwanda. 27. Lepidoziaceae. *Tropical Bryology* 9: 123-130.
- Pócs, T. 1994b. Taxonomic results of the BRYOTROP-Expedition to Zaïre and Rwanda. 28. Lejeuneaceae, a ramicolous collection. *Tropical Bryology* 9: 131-136.
- Pócs, T. 2002. East African Bryophytes XVIII. Two new Lejeuneaceae (Hepaticae) from the Aberdare Mountains, Kenya. *Polish Botanical Journal* 47: 11-20.
- PÓCS, T. & BERNECKER, A. 2009. Overview of *Aphanolejeunea* (Jungermanniopsida) after 25 years. *Polish Botanical Journal* 54: 1-11.

- Pócs, T. & Lye, K.A. 1999. New records and additions to the hepatic flora of Uganda 2. *Tropical Bryology* 17: 23-33. t
- POTIER DE LA VARDE, R. 1928. Mousses de l'Oubangui. Archives de Botanique 1, mémoire 3: 1-152.
- POTIER DE LA VARDE, R. 1936. Mousses du Gabon. *Mémoires de la Societé Nationale des Sciences Naturelles et Mathématiques de Cherbourg*: 1- 271.
- SCHUSTER, R.M. 1984. Evolution, Phylogeny and Classification of the Hepaticae. *In*: SCHUSTER, R.M. (Ed.). *New Manual of Bryology* 2: 892-1070.
- So, M.L. 2004. *Metzgeria* (Marchantiophyta) in Africa. *New Zealand Journal of Botany* 42: 271-292.
- STEPHANI, F. 1914. Hepaticae. *In*: MILDBRAED, J. (Ed.). *Wissenschaftliche Ergebnisse der Deutschen Zentral-Afrika Expedition 1907-1908*, II: 111-134.
- THERIOT, I. 1930. Mousses du Congo belge et du Liberia recoltées par D.H.Linder (Expedition of the Harvard Institute of Tropical Biology and Medicine 1926-1927). Revue Bryologique N.S. 57: 30-50.
- TIXIER, P. 1995. Résultats taxonomiques de l'expédition BRYOTROP au Zaïre et Rwanda. 30. Bryophytes épiphylles (récoltes de E. Fischer). *Tropical Bryology* 11: 11-76.
- VÁŇA, J. 1974. Studien über die Jungermannioideae (Hepaticae). 5. *Jungermannia* Subg. *Plectocolea* und Subg. *Solenostoma*: Afrikanische Arten. *Folia Geobotanica et Phytotaxonomica* 9: 277-312.
- VÁŇA, J. 1982. Notes on Some African Hepatic Genera. 1-5. *Folia Geobotanica et Phytotaxonomica* 17: 63-87.
- VÁŇA, J. 1985. Notes on Some African Hepatic Genera. 6-9. *Folia Geobotanica et Phytotaxonomica* 20: 81-99.
- VÁŇA, J. 1988. *Cephalozia* in Africa, with notes on the genus (Notes on African hepatic genera 10). *Beihefte zur Nova Hedwigia* 90: 179-198.
- VÁŇA, J. 1993. Taxonomic results of the BRYOTROP-Expedition to Zaïre and Rwanda. 11. Cephaloziaceae, Cephaloziellaceae, Gymnomitriaceae, Jungermanniaceae, Lophoziaceae. *Tropical Bryology* 8: 99-103.
- VÁŇA, J., PÓCS, T. & DE SLOOVER, J.L. 1979. Hépatiques d'Afrique Tropicale. *Lejeunia N.S.* 98: 1-23.
- VÁŇA, J. & WATLING, C. 2004a. Bryophyte flora of Uganda. 1. Jungermanniaceae. *Journal of Bryology* 26: 147-151.
- VÁŇA, J. & WATLING, C. 2004b. Bryophyte flora of Uganda. 2. Gymnomitriaceae. *Journal of Bryology* 26: 199-202.
- VÁŇA, J. & WATLING, C. 2004c. Bryophyte flora of Uganda. 3. Lophoziaceae. *Journal of Bryology* 26: 293-151.

- VÁŇA, J. & WIGGINTON, M.J. 2008. Taxonomic results of the BRYOTROP-Expedition to Zaïre and Rwanda 34. A new species of *Amphicephalozia*, *A. africana sp. nov. Journal of Bryology* 30: 55-58.
- VANDEN BERGHEN, C. 1948a. Contribution a l'étude des espèces africaines du genre *Metzgeria. Bulletin du Jardin Botanique de Bruxelles* 19: 187-204.
- VANDEN BERGHEN, C. 1948b. Un nouveau genre d'Hépatiques, *Evansiolejeunea nov. gen. Revue Bryologique et Lichénologique* 17: 81-99.
- VANDEN BERGHEN, C. 1951. Contribution a l'étude des espèces africaines du genre Ceratolejeunea (Spruce) Schiffn. Bulletin du Jardin Botanique de Bruxelles 21: 61-81.
- VANDEN BERGHEN, C. 1954. Le genre *Marchantia* L. au Congo Belge. *Bulletin du Jardin Botanique de Bruxelles* 24: 37-50.
- VANDEN BERGHEN, C. 1960. Hepatiques recoltées par le Dr. J.-J. Symoens dans la region péritanganyikaise. *Bulletin de la Société Royale de Botanique de Belgique* 92: 111-138.
- VANDEN BERGHEN, C. 1961. Hepatiques recoltées par le Dr. J.-J. Symoens dans la region péritanganyikaise. *Bulletin de la Société Royale de Botanique de Belgique* 93: 55-74.
- VANDEN BERGHEN, C. 1965. Hepatiques recoltées par le Dr. J.-J. Symoens dans la region péritanganyikaise. *Bulletin de la Société Royale de Botanique de Belgique* 98: 129-174.
- VANDEN BERGHEN, C. 1971. *Cololejeunea leonardii* Vanden Berghen, hépatique épiphylle nouvelle du Burundi. *Bulletin du Jardin Botanique National de Belgique* 41: 283-286.
- VANDEN BERGHEN, C. 1972a. Hépatiques et Anthocérotées. *Exploration hydrobiologique* du Bassin du Lac Bangweolo et du Luapula 8: 1-202.
- VANDEN BERGHEN, C. 1972b. Hépatiques épiphylles récoltées au Burundi par J. Lewalle. Bulletin du Jardin Botanique National de Belgique 42: 431-494.
- VANDEN BERGHEN, C. 1976a. Frullaniaceae (Hepaticae) Africanae. *Bulletin du Jardin Botanique National de Belgique* 46: 1-220.
- VANDEN BERGHEN, C. 1976b. Deux Lejeunéacées holostipées nouvelles pour la Flore Africaine. Revue Bryologique Lichénologique 42: 923-929.
- VANDEN BERGHEN, C.1977. Hépatiques épiphylles recoltées par J.-L. De Sloover au Kivu (Zaïre), au Rwanda et au Burundi. *Bulletin du Jardin Botanique National de Belgique* 47: 199-246.
- VANDEN BERGHEN, C. 1978a. Notes sur quelques Lejeunéacées holostipées africaines. Revue Bryologique Lichénologique 44, 2: 123-132.
- VANDEN BERGHEN, C. 1978b. Hépatiques du Shaba. Corrections et additions. *Bulletin du Jardin Botanique National de Belgique* 48: 367-372.

- VANDEN BERGHEN, C. 1981. Le genre *Plagiochila* à Madagascar et aux Mascarenes. *Bulletin du Jardin Botanique National de Belgique* 51: 41-103.
- VANDEN BERGHEN, C. 1984a. Le genre *Caudalejeunea* (Stephani) Schiffn. (Lejeuneaeceae, Hepaticae) en Afrique. *Cryptogamie, Bryologie-Lichénologie* 5. 1-2: 99-109.
- VANDEN BERGHEN, C. 1984b. Le genre Lopholejeunea (Spruce) Schiffn. (Lejeuneaeceae, Hepaticae) en Afrique. Bulletin du Jardin Botanique National de Belgique 54 (3/4): 393-464.
- VANDERPOORTEN, A., PAPP, B. & GRADSTEIN, S.R. 2010. Chapter 13. Sampling of bryophytes. *In*: EYMANN, J., DEGREEF, J., HÄUSER, C., MONJE, J.C., SAMYN, Y. & VANDENSPIEGEL, D. (Eds.). Manual on field recording techniques and protocols for All Taxa Biodiversity Inventories and Monitoring. *Abc Taxa* 8(2): 331-345.
- VAN SLAGEREN, M.W.S.J.M. 1985. A Taxonomic Monograph of the Genera *Brachiolejeunea* and *Frullanoides* (Hepaticae), with a SEM Analysis of the Sporophyte in the Ptychanthoideae. *Mededelingen van het Botanisch Museum en Herbarium van de Rijksuniversiteit te Utrecht* 544: 1-309.
- VON GÖTZEN, G.A. 1895. Durch Afrika von Ost nach West. Resultate und Begebenheiten einer Reise von der Deutsch-Ostafrikanischen Küste bis zur Kongomündung in den Jahren 1893/94. Reimer, Berlin: 417 pp.
- WARNSTORF, C. 1914. Sphagnales. *In*: MILDBRAED, J. (Ed.). *Wissenschaftliche Ergebnisse der Deutschen Zentral-Afrika Expedition 1907-1908*, II: 134-136.
- WIGGINTON, M.J. 2004. E.W. Jones's Liverwort and Hornwort Flora of West Africa. *Scripta Botanica Belgica* 30: 1-443.
- WIGGINTON, M.J. 2009. Checklist and distribution of the liverworts and hornworts of sub-Saharan Africa, including the East African Islands (ed. 3, 24 January 2009). *Tropical Bryology Research Reports* 8: 1-116.
- WIGGINTON, M.J. & GROLLE, R. 1996. Catalogue of the Hepaticae and Anthocerotae of sub-Saharan Africa. *Bryophytorum Bibliotheca* 50: 1-267.
- WIGGINTON, M.J., PORLEY, R.D. & HODGETTS, N.G. 1999. Bryophytes of Uganda 1. BBS Tropical Bryology Group expeditions, 1996-1998. Introduction and collecting sites. *Tropical Bryology* 16: 165-177.
- WILBRAHAM, J. 2008. Bryophyte flora of Uganda. 8. Orthotrichaceae (Part 1. Macromitrioideae). *Journal of Bryology* 30: 201-207.
- WILSON, R., GRADSTEIN, S.R., SCHNEIDER, H. & HEINRICHS, J. 2006. Unravelling the phylogeny of Lejeuneaceae (Jungermanniopsida). Evidence for four main lineages. *Molecular Phylogenetics and Evolution* 43: 270-282.
- YAMADA, K. 1993. Taxonomic results of the BRYOTROP-Expedition to Zaïre and Rwanda. 13. Radulaceae. *Tropical Bryology* 8: 127-130.

# 12. Acknowledgements

I would like to thank the curators of the following herbaria for loan of specimens: BR, EGR, G, PC. Special thanks go to Tamás Pócs for critically reading the manuscript. and Martin Wigginton for helping with the English. I am indebted to Dorothee Killmann and Carolin Thiel for help in preparing and photographing specimens. Thanks are also due to Cyrille Gerstmans for finalizing the figures. Figure 1 has been designed by Carsten Moog. Volker Buchbender has studied numerous specimens collected during joint field trips in earlier preparation stages of the flora. Michael Lüth provided photographs of Cephalozia bicuspidata and Colura calyptrifolia, and Jan-Peter Frahm of Haplomitrium blumei (Fig. 22A). I would like to thank the Akademie der Wissenschaften und Literatur Mainz, the Ministerium des Innern und für Sport Rheinland-Pfalz and the Bundesministerium für Umwelt. Naturschutz und Reaktorsicherheit (BMU) for financial support of field work in Rwanda. Special thanks go to the colleagues who accompanied me on various field-trips: Volker Buchbender, Jan-Peter Frahm, Maximilian Dehling, Damien Ertz, Wolfgang Frey, Harald Hinkel, Hans-Peter Hofmann, Dorothee Killmann, Dieter König, Karin Kunsmann, Harald Kürschner, Andreas Lamer, Rainer Lösch, Tamás Pócs, Peter Schäfer, Christoph Scheicher, Siegmar Seidel, Emmanuel Sérusiaux, Andreas Solga, Martin Struwe (†), and Carolin Thiel. Without the skills of Bonny Dumbo field work would have been impossible. Permissions and support for field work as well as export licences have been provided by the Rwanda Development Board (RDB), Department Conservation and Tourism (former ORTPN). Here my thanks go to Rica Rwigamba, Antoine Mudakikwa, Francois Bizimungu, Albert Kayitare, Rosette Chantal Rugamba, and Fidèle Ruzigandekwe for their invaluable help. The help of the wardens of Akagera, Nyungwe and Volcano National Park is gratefully acknowledged. The Dian Fossey Gorilla Fund kindly supported part of the field work and I am indebted to Katie Fawcett for her generous help. The first field trip to Rwanda would not have been successful without the support of Reinhart Bindseil, former German Ambassador in Kigali, and his family. Last but not least I would like to thank Jérôme Degreef and the editors of Abc Taxa for accepting the manuscript for publication.

# 13. About the author



Eberhard Fischer (°1961) is doing research on flora and vegetation of tropical ecosystems for more than 30 years. Since 1984, he has been travelling about 75 times to Rwanda to study both higher plants and cryptogams all over the country. Besides Rwanda, Eberhard Fischer is engaged in botanical research in Uganda, Kenya, Congo, Madagascar and Europe. He is a professor of botany at the University of Koblenz-Landau and holds lectures for advanced students in plant ecology and diversity.

**14. Index to the scientific names (**accepted names in bold, synonyms or misapplied names in regular italics).

A	Apomarsupella africana25, 35, 134
Acanthocoleus chrysophyllus82, 122	Arachniopsis coactilis11, 444 Arachniopsis diacantha447
Acanthocoleus madagascariensis 31, 82, 123	<b>Asterella abyssinica</b> 35, 63, 67, 113, 444
Acrolejeunea convexa	<b>Asterella khasyana</b> 36, 113, 462
<b>Acrolejeunea emergens</b> 26, 36, 37, 56, 57, 125	B
Adelanthus decipiens36, 82, 126	<b>Bazzania decrescens</b> 35, 50, 56, 60, 135, 137
Adelanthus lindenbergianus36, 82, 127	Bazzania decrescens ssp. pumila 56,
Amphicephalozia africana 36, 76, 128	83, 137
Anastrophyllum auritum11, 35, 37, 83,	Bazzania decrescens ssp. decrescens83, 135
130	<b>Bazzania nitida</b>
Anastrophyllum calcaratum 11, 130	Bazzania pumila137
Anastrophyllum gambaragarae130	Bazzania roccatii140
Anastrophyllum grossitextum130	Blepharostoma trichophyllum 36, 141
<b>Anastrophyllum piligerum</b> 20, 36, 56, 83, 132	Brachiolejeunea tristis303
Andrewsianthus bilobus35, 133	С
Andrewsianthus jamesonii364	Calypogeia afrocaerulea35, 52, 56,
Andrewsianthus kilimanjaricus364	84, 143, 147
Aneura pinguis20, 63, 113, 457	<b>Calypogeia arguta</b> 36, 84, 145
<b>Aneura pseudopinguis</b> 64, 69, 110, 113, 459	Calypogeia bidentula52, 84, 146
Anthoceros caucasicus120, 526	<i>Calypogeia fissa</i> 36, 56, 84, 147
Anthoceros fulvisporus532	Calypogeia fusca377
Anthoceros mandonii	Caudalejeunea lewallei35, 85, 148
<b>Anthoceros myriandroecius</b> 11, 20, 35, 68, 119, 527	<b>Caudalejeunea yangambiensis</b> 35, 85, 150
<b>Anthoceros punctatus</b> 36, 120, 528	Cephalojonesia incuba84, 152
Anthoceros sambesianus 35, 68, 119,	Cephalozia africana37, 85, 154
529	Cephalozia bicuspidata 36, 56, 85, 156
Aphanolejeunea capensis198	Cephalozia connivens ssp. fissa85,
Aphanolejeunea exigua var. africana209	157
Aphanolejeunea fadenii191	Cephalozia crassicaulis
Aphanolejeunea mammillata198	Cephalozia vulcanicola156 Cephaloziella atroviridis245
Aphanolejeunea microscopica var.	Cephaloziella kiaerii85, 158
exigua209	Cephaloziella vaginans35, 85, 159
Aphanolejeunea minuta211	Ceratolejeunea diversicornua 35, 160

Chandonanthus cavallii450	Cololejeunea fischeri37, 91, 196
Chandonanthus giganteus406	Cololejeunea frahmii36, 91, 197
Chandonanthus hirtellus406, 407	Cololejeunea grossepapillosa 35, 89,
Chandonanthus hirtellus ssp. giganteus	198
406	Cololejeunea grossidens208
Chandonanthus quadrifidus 11, 450	Cololejeunea harrisii 35, 59, 90, 200
Cheilolejeunea cordistipula53, 86,	Cololejeunea harrisii var. magna206
162	Cololejeunea heterolobula 37, 89, 202
Cheilolejeunea krakakammae .36, 86,	Cololejeunea hildebrandii .36, 90, 203
163	Cololejeunea himalayensis204
Cheilolejeunea montagnei 77, 87, 164	Cololejeunea latilobula124, 204
Cheilolejeunea omphalogastria36,	Cololejeunea leonardii230
86, 165	Cololejeunea lobulilineata89, 205
Cheilolejeunea pocsii35, 86, 166	Cololejeunea magna36, 90, 206
Cheilolejeunea trifaria87, 167	Cololejeunea malanjae35, 60, 208
Cheilolejeunea xanthocarpa36, 56,	Cololejeunea microscopica36, 89
79, 86, 168	Cololejeunea microscopica var.
Chiloscyphus coadunatus 36, 87, 170	africana209
Chiloscyphus concretus73, 87, 172	Cololejeunea minuscula88, 211
Chiloscyphus cuspidatus170	Cololejeunea minutissima 36, 90, 213,
Chiloscyphus difformis59, 87, 174	214
Chiloscyphus martianus36, 51, 87,	Cololejeunea minutissima ssp.
176	utriculifera214
Chiloscyphus muhavurensis37, 87,	Cololejeunea mocambiquensis91,
178	215
Chiloscyphus muricatus36, 87, 180	Cololejeunea nigerica216
Chiloscyphus sp56	Cololejeunea obliqua217
Ciliolejeunea capensis	Cololejeunea obtusifolia35, 55, 89,
Clasmatocolea vermicularis182	218
Cololejeunea appressa183	Cololejeunea occidentalis220
Cololejeunea augieri36, 90, 184 Cololejeunea bolombensis185	Cololejeunea parva37, 91, 222
Cololejeunea capensis188	Cololejeunea platyneura36, 53, 89, 224
Cololejeunea capuronii36, 91, 186	Cololejeunea pseudo-obliqua .37, 53,
Cololejeunea cardiocarpa36, 188	91, 226
Cololejeunea cardiocarpoides 36, 89,	Cololejeunea pseudopusilla90, 228
189	Cololejeunea pusilla35, 90, 229
	Cololeieunea pusilla var obtusitolia 218
Cololejeunea clavatopapillata .35, 88,	Cololejeunea pusilla var. obtusifolia 218 Cololejeunea pusilla var. pusilla 229
Cololejeunea clavatopapillata .35, 88, 191	Cololejeunea pusilla var. pusilla229
Cololejeunea clavatopapillata .35, 88, 191 Cololejeunea cuneifolia16, 193	Cololejeunea pusilla var. pusilla229 Cololejeunea runssorensis35, 91,
Cololejeunea clavatopapillata .35, 88, 191 Cololejeunea cuneifolia16, 193 Cololejeunea distalopapillata .35, 194	Cololejeunea pusilla var. pusilla229 Cololejeunea runssorensis35, 91, 230
Cololejeunea clavatopapillata .35, 88, 191 Cololejeunea cuneifolia16, 193 Cololejeunea distalopapillata .35, 194 Cololejeunea duvigneaudii 35, 90, 195	Cololejeunea pusilla var. pusilla229 Cololejeunea runssorensis35, 91,
Cololejeunea clavatopapillata .35, 88, 191 Cololejeunea cuneifolia16, 193 Cololejeunea distalopapillata .35, 194	Cololejeunea pusilla var. pusilla229 Cololejeunea runssorensis35, 91, 230 Cololejeunea sphaerocarpa37, 89,

Cololejeunea tenuiparietata37, 90,	E
233	Evansiolejeunea roccatii382
Cololejeunea usambarica224	Exormotheca pustulosa25, 36, 466
Cololejeunea zenkeri35, 90, 235	•
Colura berghenii 20, 35, 59, 92, 236	F
Colura calyptrifolia 36, 236, 238	Fimbriaria abyssinica113, 460
<b>Colura digitalis</b> 35, 92, 239	Fossombronia capensis470
Colura saroltae 20, 35, 92, 241	Fossombronia pulvinata . 11, 114, 467
<b>Colura tenuicornis</b> 36, 91, 243	Fossombronia pusilla65, 114, 469
Cyathodium africanum 16, 35, 65, 463	Fossombronia rwandaensis37, 65,
Cylindrocolea atroviridis92, 245	114, 470
Cylindrocolea gittinsii 35, 92, 247	Frullania angulata95, 278
D	Frullania apicalis52, 95, 280
Diamana laisanna a shararan la lla	Frullania apiculata281
Dicranolejeunea chrysophylla122	<i>Frullania arecae</i> 36, 59, 96, 283
Dicranolejeunea madagascariensis 123	Frullania caffraria31, 95, 285
Diplasiolejeunea aulae35, 92, 249	Frullania capensis59, 95, 286
Diplasiolejeunea brachyclada250	Frullania depressa96, 288
Diplasiolejeunea cavifolia36, 54,	Frullania ericoides 36, 52, 95, 290
93, 250	Frullania imerinensis36, 95, 293
Diplasiolejeunea cornuta36, 93, 252	Frullania lindenbergii52, 94, 294
Diplasiolejeunea cyanguguensis .36,	Frullania mildbraedii298
93, 254	Frullania obscurifolia95, 295
Diplasiolejeunea deslooveri35, 92,	Frullania schimperi95, 297
256 <b>Diplasiolejeunea kraussiana</b> 35, 93,	Frullania serrata95, 298
258	Frullania socotrana31, 95, 300
Diplasiolejeunea runssorensis 35, 93,	<i>Frullania spongiosa</i> 31, 96, 302
260	Frullanoides tristis303
Diplasiolejeunea symoensii35, 93,	G
262	9
Diplophyllum africanum35, 264	Gongylanthus ericetorum36, 304
Drepanolejeunea cultrella57, 94,	Gottschea engleriana432
266	Gymnomitrium laceratum305
Drepanolejeunea deslooveri268	н
Drepanolejeunea friesii270	
Drepanolejeunea hamatifolia268	Haplomitrium blumei 20, 36, 51, 306
Drepanolejeunea physaefolia 94, 270	Harpalejeunea fischeri37, 58, 307
Drepanolejeunea ruandensis .57, 272	Herbertus dicranus3, 25, 35, 55,
Drepanolejeunea symoensii93, 274	97, 309
Drepanolejeunea vandenberghenii	Herbertus doggeltianus309
17, 20, 37, 53, 55, 58, 94, 276	Herbertus juniperoideus97, 311
Drepanolejeunea vesiculosa270	Herbertus lobatus
Dumortiera hirsuta464	Herbertus stuhlmannii309 Hygrolejeunea acuta320
	riyyrolejeuriea acula320

1	Lejeunea villaumei99, 344
Inflatolejeunea capensis325	Lepidozia abyssinica350
Isotachis aspera11, 312	Lepidozia carnosa11
<i>Isotachis aubertii</i> 11, 36, 51, 312	Lepidozia cupressina 36,100, 345
Isotachis conistipula11, 312	Lepidozia cupressina ssp.quinquefida
Isotachis renistipula11, 312	345
_	Lepidozia hyalina347
J	Lepidozia irregularis318
Jamesoniella purpurascens314	Lepidozia lacerata
Jensenia spinosa35, 472	Lepidozia pearsonii 35, 101, 347
Jungermannia borgenii433	Lepidozia pulvinata11
Jungermannia mildbraedii11, 435	Lepidozia redacta11, 446
Jungermannia sphaerocarpa436	Lepidozia reptans101, 348
K	Lepidozia stuhlmannii ssp. pulvinata 11
	Lepidozia stuhlmannii 35, 101, 350
Kurzia capillaris97, 316	Lepidozia stuhlmannii var. abyssinica
Kurzia irregularis35, 97, 318	350
Kurzia tabularis316	Lepidozia stuhlmannii var. carnosa 11
L	<b>Lepidozia succida</b> 35, 100, 352
Laigumes souts 09 220	Lepidozia trifida11, 448
Lejeunea acuta98, 320	Lepidozia truncatella345
Lejeunea amaniensis98, 322 Lejeunea arnelliana344	Leptolejeunea symoensii274
Lejeunea caespitosa99, 323	Leptoscyphus expansus101, 354
Lejeunea capensis98, 325	Leptoscyphus hedbergii 35, 101, 355
Lejeunea confusa99, 326	Leptoscyphus infuscatus36, 357
Lejeunea cyathearum99, 328	Lethocolea congesta35, 359
Lejeunea eckloniana48, 99, 330	Leucolejeunea xanthocarpa168
<b>Lejeunea flava</b> 99, 331	Lophocolea bidentata170
Lejeunea flava ssp. flava331	Lophocolea concreta172
Lejeunea flava ssp. tabularis342	Lophocolea congoana176
Lejeunea grossecristata342	Lophocolea cuspidata170
Lejeunea flavovirens333	Lophocolea difformis
Lejeunea helenae 20, 100, 334	Lophocolea martiana
Lejeunea isophylla 53, 100, 335	Lophocolea muhavurensis178 Lophocolea muricata180
Lejeunea kamerunensis374	Lophocolea spiniflora180
Lejeunea letabaensis340	Lopholejeunea abortiva var. fragilis .362
Lejeunea lyratiflora98, 337	Lopholejeunea eulopha102, 361
Lejeunea ramosissima100, 339	Lopholejeunea nigricans102, 362
Lejeunea rhodesiae 36, 100, 340	Lopholejeunea subfusca102, 363
<b>Lejeunea tabularis</b> 59, 99, 331, 339,	Lophozia jamesonii35, 364
342	Lophozia ruwenzorensis133
Lejeunea ulicina ssp. africana372	<b>Lunularia cruciata</b> 36, 67, 474
Lejeunea ulicina ssp. ocellifera372	

М	Notoscyphus lutescens379
Mannia capensis475	Notothylas flabellata16, 530
Marchantia alpestris481	Notothylas orbicularis68
Marchantia chevalieri477	0
Marchantia debilis115, 477	Odentaleiennes kunnlete 25 200
Marchantia latifolia483	Odontolejeunea lunulata35, 380
Marchantia pappeana 63, 66, 115, 479	Omphalanthus renistipulus382
Marchantia parviloba479	Omphalanthus roccatii37, 382
Marchantia planiloba479	P
Marchantia polymorpha ssp.	Dell'estate teall!
<i>montivagans</i> 67, 115, 481	Pallavicinia lyellii
Marchantia polymorpha ssp.	Pallavicinia stephanii
<i>ruderalis</i> 36, 66, 115, 483	Paraschistochila engleriana432
Marchantia wilmsii477	Phaeoceros carolinianus36, 68,
Marchesinia deslooveri102, 365	120, 531
Marchesinia excavata102, 367	Phaeoceros fulvisporus . 35, 120, 532
Marsupella africana134	Plagiochasma rupestre495
Marsupella emarginata103, 368	Plagiochila barteri105, 384
Marsupella subintegra 35, 103, 369	Plagiochila barteri ssp. colorans385
Mastigobryum laxifolium140	Plagiochila blanda393
Mastigophora diclados 35, 50, 55, 370	Plagiochila breviramea11
Metzgeria agnewiae484	Plagiochila colorans20, 25, 35,
Metzgeria attenuata484	105, 385
Metzgeria australis488	Plagiochila divergens395
Metzgeria consanguinea 115, 484	Plagiochila ericicola 20, 35, 106, 387
Metzgeria elliotii484	Plagiochila exigua104, 389
Metzgeria furcata116, 486	Plagiochila expallescens
Metzgeria hedbergii491	Plagiochila fusifera 106, 391, 395
Metzgeria leptoneura116, 488	Plagiochila hedbergii387
Metzgeria limbato-setosa 11, 489	Plagiochila heterostipa105, 392
Metzgeria madagassa 11, 116, 489	Plagiochila integerrima105, 393
Metzgeria muscicola491	Plagiochila kiaerii11, 106, 395
Metzgeria quadrifaria63, 115, 491	Plagiochila lastii105, 397
Metzgeria thomeensis486	Plagiochila lurida
Metzgeria vandenberghenii484	Plagiochila pectinata105, 398
Microlejeunea africana103, 372	Plagiochila pseudoattenuata405
Microlejeunea kamerunensis 35, 103,	Plagiochila (?) ruwenzorensis439
374	Plagiochila sinuosa
<i>Microlejeunea nyandaruensis</i> 35, 103, 376	Plagiochila squamulosa var. sinuosa 400
<i>Mnioloma fusca</i> 36, 51, 377	Plagiochila squamulosa var. squamulosa400
N	Plagiochila subalpina105, 402
Notoscyphus belangerianus379	Plagiochila terebrans105, 404

Plicanthus giganteus22, 25, 35,	S
106, 406 <i>Plicanthus hirtellus</i> 20, 36, 55, 58, 106,	Schiffneriolejeunea altimontana37, 108, 428
407	Schiffneriolejeunea pappeana108,
Porella abyssinica409	430
Porella subdentata31, 410	Schistochila engleriana432
Prionolejeunea grata35, 412	Solenostoma borgenii 36, 108, 433,
Prionolejeunea serrula412	435
Ptychanthus africanus414	Solenostoma mildbraedii 11, 35,
Ptychanthus striatus414	108, 435
R	Solenostoma sphaerocarpum36,
Radula allamanoi426	108, 436
Radula ankefinensis107, 416	Sprucella succida352
<b>Radula boryana</b> 107, 417	Stenolejeunea acuta320
Radula comorensis107, 418	Strepsilejeunea brevifissa163
Radula evelynae420	Symphyogyna brasiliensis36, 118,
Radula flaccida 35, 107, 421	519
Radula holstiana416	Symphyogyna lehmanniana .63, 64, 519
Radula quadrata 60, 107, 423	<b>Symphyogyna podophylla</b> 11, 35, 118, 521
Radula recurvifolia423	Symphyogyna rigida11, 521
Radula stenocalyx425	Symphyogyna volkensii35, 118, 523
Radula stipatiflora11, 107, 426	Syzygiella concreta 36, 108, 438
Radula voluta11, 56, 107, 426	Syzygiella geminifolia 35, 108, 439
Rectolejeunea rhodesiae340	Syzygiella ruwenzorensis439
Riccardia amazonica .36, 64, 116, 497	_
Riccardia compacta35	Т
Riccardia limbata116, 498	Targionia hypophylla25, 36, 524
Riccardia longispica116, 500	Taxilejeunea conformis 53, 109, 440
Riccardia pseudopinguis459 Riccardia sp55, 116, 502	Taxilejeunea heterofolia330
Riccardia stephanii497	Taxilejeunea lyratiflora337
Riccia atropurpurea36, 117, 504	Taxilejeunea pulchriflora109, 442
<i>Riccia congoana</i>	Telaranea coactilis11, 80, 109, 444
<b>Riccia crinita</b> 117, 506	Telaranea nematodes109, 446
Riccia lanceolata36, 117, 508	<b>Telaranea redacta</b>
Riccia microciliata117, 510	<b>Telaranea trifida</b> 11, 35, 45, 109, 448
Riccia moenkemeyeri36, 117, 512	Tetralophozia cavallii11, 25, 35, 450
Riccia nigrosquamata505	Tritomaria exsecta         36, 452           Tylimanthus laxus         36, 454
Riccia okahandjana36, 117, 514	Tylimanthus ruwenzorensis454
Riccia rhodesiae505	rymnantinas rawonzorensis454
<b>Riccia stricta</b> 117, 516	
Riccia trichocarpa506	
Riccia vulcanicola36, 117, 517	
Ricciocarpus natans36, 518	

# Previous titles in this series

### **Taxonomie des holothuries des Comores**

Y. Samyn, D. VandenSpiegel & C. Massin *Abc Taxa* Vol 1 - 2006

### Détérioration des collections de coquilles

R. De Prins & E. Rour (traduction) *Abc Taxa* Vol 2 - 2007

## Taxonomy of the Cryptocarya species of Brazil

P.L.R. De Moraes. Abc Taxa Vol 3 - 2007

## Guia taxonomica de los anfibios de Cuba (with Audio CD)

L.M. Diaz & A. Cadiz Abc Taxa Vol 4 - 2008

# Introduction to the taxonomy of the amphibians of Kaieteur National Park, Guyana

P.J.R. Kok & M. Kalamandeen

Abc Taxa Vol 5 - 2008

## Sri Lankan Seaweeds - Methodologies and field guide to the dominant species

E. Coppejans, F. Leliaert, O. Dargent, R. Gunasekara & O. De Clerck Abc Taxa Vol 6 - 2009

### The Bee Genera and Subgenera of sub-Saharan Africa

C. Eardley, M. Kuhlmann & A. Pauly Abc Taxa Vol 7 - 2010

# Manual on field recording techniques and protocols for All Taxa Biodiversity Inventories and Monitoring

J. Eymann, J. Degreef, Ch. Häuser, J.C. Monje, Y. Samyn & D. VandenSpiegel (eds) *Abc Taxa* Vol 8 (part 1 & 2) - 2010

## Les genres et sous-genres d'abeilles de l'afrique subsaharienne

C. Eardley, M. Kuhlmann & A. Pauly *Abc Taxa* Vol 9 - 2010

# Champignons comestibles des forêts denses d'Afrique centrale – Taxonomie et identification

H. Eyi Ndong, J. Degreef & A. De Kesel Abc Taxa Vol 10 - 2011

### Naturalised and invasive succulents of southern Africa

M. Walters, E. Figueiredo, N.R. Crouch, P.J.D. Winter, G.F. Smith, H.G. Zimmermann & B.K. Mashope

Abc Taxa Vol 11 - 2011

# Guide taxonomique des oligochètes dulçaquicoles du Maghreb

P. Martin & A.A. Boughrous Abc Taxa Vol 12 - 2012

### Bréviaire de taxonomie des acariens

H.M. André & J.K. N'Dri *Abc Taxa* Vol 13 - 2012